

# Original Research

( Check for updates

OPEN ACCESS

 Received:
 Oct 18, 2021

 Revised:
 Dec 5, 2021

 Accepted:
 Dec 29, 2021

 Published online:
 Feb 7, 2022

### Correspondence to

#### Hyeon Chang Kim, MD, PhD

Department of Preventive Medicine, Yonsei University College of Medicine, 50-1, Yonsei-ro, Seodaemun-gu, Seoul 03722, Korea. Email: hckim@yuhs.ac

**Copyright** © 2022. The Korean Society of Cardiology

This is an Open Access article distributed under the terms of the Creative Commons Attribution Non-Commercial License (https:// creativecommons.org/licenses/by-nc/4.0) which permits unrestricted noncommercial use, distribution, and reproduction in any medium, provided the original work is properly cited.

#### ORCID iDs

Eunsun Seo (D) https://orcid.org/0000-0002-5035-8364 Sunjae Jung (D) https://orcid.org/0000-0002-5194-7339 Hokyou Lee (D) https://orcid.org/0000-0002-5034-8422 Hyeon Chang Kim (D) https://orcid.org/0000-0001-7867-1240

#### Funding

The authors received no financial support for the research, authorship, and/or publication of this article.

#### **Conflict of Interest**

The authors have no financial conflicts of interest.

Sex-Specific Trends in the Prevalence of Hypertension and the Number of People With Hypertension: Analysis of the Korea National Health and Nutrition Examination Survey (KNHANES) 1998–2018

Eunsun Seo (), MD<sup>1</sup>, Sunjae Jung (), MD, PhD<sup>1,2</sup>, Hokyou Lee (), MD, PhD<sup>1,2</sup>, and Hyeon Chang Kim (), MD, PhD<sup>1,2,3</sup>

<sup>1</sup>Department of Preventive Medicine, Yonsei University College of Medicine, Seoul, Korea <sup>2</sup>Department of Public Health, Yonsei University Graduate School, Seoul, Korea <sup>3</sup>Integrative Research Center for Cerebrovascular and Cardiovascular Diseases, Yonsei University College of Medicine, Seoul, Korea

# **AUTHOR'S SUMMARY**

Korea is the fastest aging country in the world, and the elderly female population is rapidly increasing. However, data on the prevalence and absolute number of hypertension in women compared to men are limited. This study compared the prevalence of hypertension, the number of hypertensive patients, and the management status of both men and women from 1998 to 2018 using data from the Korea National Health and Nutrition Examination Survey. Therefore, this report will help establish a public health strategy for female hypertension by identifying trends in the prevalence and management status of hypertension in women compared to men.

# ABSTRACT

**Background and Objectives:** As the Korean population ages fast, it is estimated that the people with hypertension, especially female patients, will increase rapidly. However, there are few data comparing the size of female and male hypertensive patients in the Korean population. Thus we assessed sex-specific trends in the prevalence and the number of people with hypertension.

Methods: We analyzed data for 128,949 adults aged ≥20 years with valid blood pressure measurements from the 1998 to 2018 Korea National Health and Nutrition Examination Survey (KNHANES). The prevalence and the absolute number of hypertension were estimated with taking into the sampling weights separately for women and men. Results: Overall prevalence of hypertension is higher in men than in women. But, in older adults, women show higher prevalence and the number of people with hypertension. Between 1998 and 2018, prevalence of hypertension increased from 61.8% to 65.9% in elderly (age 65+) women, and from 49.0% to 59.4% in elderly men. During the same period, the number of elderly women with hypertension increased from 1.18 to 2.70 million, while

#### **Data Sharing Statement**

The data generated in this study is available from the corresponding author upon reasonable request.

#### **Author Contributions**

Conceptualization: Seo E; Data curation: Seo E; Formal analysis: Seo E; Funding acquisition: Seo E; Investigation: Seo E, Kim HC; Methodology: Seo E, Jung SJ, Lee H, Kim HC; Project administration: Seo E, Kim HC; Resources: Kim HC; Software: Kim HC; Supervision: Kim HC; Validation: Seo E, Jung SJ, Lee H, Kim HC; Visualization: Seo E, Lee H, Kim HC; Writing - original draft: Seo E, Jung SJ, Lee H, Kim HC; Writing - review & editing: Seo E, Jung SJ, Lee H, Kim HC. the number of elderly men with hypertension increased from 0.57 to 1.78 million. Among hypertensive patients, undiagnosed hypertension and diagnosed-but-untreated hypertension were more common in men, while treated-but-uncontrolled hypertension were more common in women.

**Conclusion:** The fast-growing number of elderly women with hypertension will be an important public health challenge for the Korean society to solve in order to reduce the burden of cardiovascular disease.

Keywords: Hypertension; Women; Epidemiology; Prevalence; Korea

# **INTRODUCTION**

Hypertension is the most common modifiable risk factor for cardiovascular disease, the leading cause of death worldwide.<sup>1)</sup> In 2015, the estimated number of deaths that were associated with hypertension was 7.8 million, accounting for 14% of all deaths.<sup>2)</sup> As of 2018, the prevalence of hypertension in Korea was estimated to be 29% in people aged 20 or older and 33% in people aged 30 or older.<sup>3)</sup> According to the National Health Insurance Service database of Korea, the number of patients using medical service with diagnosis of hypertension increased from 3 million in 2002 to over 9 million in 2018. The estimated medical cost of treating hypertension was 3,830 billion Korean Won, accounting for 4% of all medical expenses or 16% of medical expenses for chronic diseases in 2019.<sup>3)</sup>

The prevalence of hypertension is known to be higher in men than in women, but not in all age groups. Blood pressure (BP) above normal range is highly common among elderly women, so the disease burden of hypertension is not less for women than men. Hypertension accounts for about 1 in 5 deaths of United States women and is a greater burden for women than men.<sup>4</sup> Among adult Americans, men present higher prevalence of hypertension and lower control rate compared to women. However, after age 60, women suffer from higher prevalence, lower control rate, and more complications of hypertension, compared to their male counterparts.<sup>5</sup> Despite these age- and sex- related differences in prevalence of hypertension, women are under-represented in many clinical studies.<sup>6</sup>

Korea is the world's fastest aging country, and the average life span difference between men and women is wide, resulting in a rapid increase in the elderly female population. However, there is only limited data on the prevalence and absolute number of hypertension in women compared to those in men.<sup>7)</sup> Thus we analyzed national representative survey data to compare the prevalence of hypertension, the number of people with hypertension and their trends, between men and women.

# **METHODS**

## **Ethical statement**

The KNHANES were administered by the Korea Center for Disease Control and Prevention and approved by the Institutional Review Board (2007–02-CON-04-P, 2008-04EXP-01-C, 2009-01CON-03-2C, 2010-02CON-21-C, 2011-02CON-06-C, 2012-01EXP-01-2C, 2013-07CON-03-4C, 2013-12EXP-03-5C, 2015-01-02-6C, 2018-01-03-P-A).

#### **Participants and data source**

This study analyzed the data from the Korea National Health and Nutrition Examination Survey (KNHANES). The KNHANES is a nationwide cross-sectional survey, conducted by the Korea Disease Control and Prevention Agency. The survey design, data collection, and detailed protocols in the KNHANES have been published.<sup>8)9)</sup> The survey chose a stratified and multistage clustered probability sampling method to select the representative households of Korean citizens who live in Korea. The KNHANES was initiated in 1998 and there have been 7 rounds of KNHANES between 1998 and 2018: KNHANES I (1998), KNHANES II (2001), and KNHANES between 1998 and 2018: KNHANES V (2010–2012), KNHANES VI (2013-2015) and KNHANES VII (2016–2018). Among total of 173,900 adults (average 24,842 per each round), 128,949 adults aged 20 years and older with valid BP measurement were included in the analysis. As an exploratory analysis, the comparison between men and women of the prevalence of comorbidities was conducted for 5,317 adults with hypertension in the 7th KNHANES (2016–2018).

The KNHANES was composed of health interview, health examination, and nutrition survey.<sup>9)</sup> Trained interviewers collected information about the age, gender, socioeconomic status, education, insurance type and lifestyle. The questionnaires included history of selected chronic diseases by a physician diagnosis and current use of agents for those diseases. Trained medical staff measured the anthropometric and biochemical information. All samples were venous blood gatherings in the morning after an 8 hour fast. Since 2005, for quality control, the protocol applied to all laboratory analyses and laboratory data was monitored to meet the standards with validity and reliability. The standard protocol was adapted when measuring BP. After of at least 5 minutes of rest and in sitting position, BP was measured on the right arm by a mercury sphygmomanometer (Baumanometer; Baum, Copiague, NY, USA). To increase accuracy, the average value of BP measured twice in 1998 and 2001, and the average value of the second and third BP measured three times after 2005 were calculated. BP and body measurements were performed for quality assurance and control in academic societies.<sup>8)</sup>

## Definition of hypertension and other indicators

Hypertension was defined as systolic blood pressure (SBP)  $\geq$ 140 mmHg, diastolic blood pressure (DBP)  $\geq$ 90 mmHg, or self-reported use of antihypertensive medication for the purpose of BP control. Hypertension was further classified into 4 categories of 'undiagnosed,' 'diagnosed-but-untreated,' 'treated-but-uncontrolled,' and 'controlled' hypertensions. Undiagnosed hypertension was defined as people currently having hypertension without previous physician diagnosis. Diagnosed-but-untreated hypertension was defined as people with physician-diagnosed hypertension but not taking antihypertensive medication regularly (<20 day/month). Treated-but-uncontrolled hypertension was defined as people with SBP/DBP  $\geq$ 140/90 mmHg even with regular antihypertensive medication uses. Controlled hypertension was defined as antihypertensive medication users with SBP/DBP <140/90 mmHg. Stage 2 hypertension was defined as SBP  $\geq$ 160 mmHg or DBP  $\geq$ 100 mmHg. Elevated BP was defined as SBP  $\geq$ 140 mmHg or DBP  $\geq$ 90 mmHg with or without antihypertensive medication.

The prevalence of comorbidities (obesity, dyslipidemia, diabetes mellitus, cardiovascular disease, chronic kidney disease) accompanying hypertension was analyzed using the 7<sup>th</sup> (2016–2018) KNHANES data. Obesity was defined as high body mass index ( $\geq$ 25 kg/m<sup>2</sup>) or increased waist circumference ( $\geq$ 90 cm for men and  $\geq$ 85 cm for women), according to the World Health Organization Asia–Pacific region guidelines,<sup>10</sup> redefined for the Asian population.

Dyslipidemia was defined as fasting total cholesterol  $\geq$ 240 mg/dL, triglycerides  $\geq$ 200 mg/dL, low-density lipoprotein cholesterol  $\geq$ 160 mg/dL, high-density lipoprotein cholesterol <40 mg/dL, or current use of cholesterol-lowering agents.<sup>11</sup> Diabetes was defined as having a fasting plasma glucose  $\geq$ 126 mg/dL, the current use of antidiabetic agents or the use of insulin prescribed by physician due to a previous diagnosis of diabetes. Cardiovascular disease was defined as the previous diagnosis of stroke, myocardial infarction, or angina pectoris. Chronic kidney disease was also defined as being a previous diagnosis given by a physician.<sup>12</sup> The number of comorbid diseases was defined as the number of known diseases among obesity, dyslipidemia, diabetes mellitus, cardiovascular disease, and chronic kidney disease.

## **Statistical analysis**

Survey procedures of the Statistical Analysis System program (SAS 9.3 Institute Inc., Cary, NC, USA) were used to perform the analysis of a complex sample data. The sampling weights were applied to all analyses in order for the results to represent the Korean population as a whole. Sampling weights were used to reflect a complex sample design, non-response rate, and post-stratification.<sup>8)</sup>

The results of prevalence analysis presented as estimated prevalence and 95% confidence interval (CI) with sampling weights applied. The estimated number and 95% CI were calculated by adjusting the prevalence to the demographics of Korean population in each round's median year from the Population and Housing Census, Statistics Korea.<sup>13)</sup> The female-to-male ratio was calculated by dividing the estimated prevalence in women by the estimated prevalence in men. Age-standardized prevalence was calculated based on the demographics of the Korean population in 2005 according to the Population and Housing Census, Statistics Korea.<sup>13)</sup>

# RESULTS

#### Sex-specific trends in prevalence and number of people with hypertension

The prevalence of hypertension in Korean women aged 20 or older increased from 22.1% in 1998 to 24.9% in 2016–2018, and the prevalence of men increased from 28.5% to 31.3% during the same period (**Table 1**). However, this increase in prevalence seems to be due to the population aging, because age-standardized prevalence of hypertension did not increase during the same period (**Supplementary Table 1**). The estimated number of people with hypertension is steadily increasing over the same period: 3.44 to 5.23 million for women; 4.32 to 6.48 million for men. Currently, the number of male hypertension patients exceed the number of female patients by 1.25 million. However, when the analysis was limited to the elderly population aged 65 years or older, the prevalence showed increasing trends both for women (from 61.8% to 65.9%) and men (from 49.0% to 59.4%), with a higher prevalence in women. The estimated number of hypertensive elderly women increased from 1.18 million in 1998 to 2.70 million in 2016–2018, and the number of hypertensive elderly men increased from 0.57 million to 1.78 million during the same period. Currently, the number of elderly female hypertensive patients exceed the number of elderly male hypertensive patients by 0.92 million.

## Sex-specific trends in elevated BP and stage 2 hypertension

The prevalence and estimated number of elevated BP (SBP/DBP >140/90 mmHg regardless of the use of anti-hypertensive medication) in Korean adult populations have been decreasing, probably perhaps thanks to improved hypertension diagnosis and treatment rates. However,

		Pr	evalence <sup>*</sup> of hyperte	nsion	Estimated number of hypertension, ×1,000			
Population	Year	Female, percent (95% CI)	Male, percent (95% CI)	Female-to-male ratio (95% CI)	Female (95% CI)	Male (95% CI)	Female-male difference	
Age 20+	1998	22.1 (20.4-23.7)	28.5 (26.6-30.4)	0.77 (0.72-0.83)	3,442 (3,235-3,649)	4,322 (4,030-4,614)	-880	
	2001	22.7 (20.7-24.7)	30.7 (28.4-33.1)	0.74 (0.74-0.74)	3,459 (3,196-3,722)	4,409 (4,062-4,756)	-950	
	2005	20.4 (18.5-22.2)	25.5 (23.3-27.7)	0.80 (0.80-0.80)	3,641 (3,381-3,902)	4,491 (4,159-4,823)	-850	
	2007-2009	21.0 (19.9-22.1)	24.1 (22.8-25.4)	0.87 (0.87-0.87)	3,912 (3,755-4,069)	4,419 (4,217-4,621)	-507	
	2010-2012	23.8 (22.6-25.0)	27.8 (26.5-29.2)	0.85 (0.85-0.86)	4,661 (4,490-4,831)	5,347 (5,123-5,572)	-687	
	2013-2015	23.2 (22.0-24.3)	28.3 (27.0-29.6)	0.82 (0.82-0.82)	4,733 (4,564-4,903)	5,660 (5,415-5,904)	-926	
	2016-2018	24.9 (23.7-26.1)	31.3 (30.1-32.5)	0.80 (0.79-0.80)	5,231 (5,051-5,412)	6,480 (6,256-6,704)	-1,249	
Age 65+	1998	61.8 (57.5-66.0)	49.0 (42.9-55.1)	1.26 (1.12-1.41)	1,182 (1,099-1,264)	567 (496-638)	615	
	2001	62.6 (57.5-67.8)	54.6 (48.1-61.0)	1.15 (1.15-1.15)	1,372 (1,257-1,487)	753 (693-814)	618	
	2005	61.2 (56.5-65.9)	48.3 (41.2-55.4)	1.27 (1.26-1.27)	1,572 (1,502-1,643)	828 (706-949)	744	
	2007-2009	61.8 (59.3-64.3)	52.6 (49.3-55.8)	1.17 (1.17-1.18)	1,834 (1,760-1,909)	1,064 (998-1,130)	770	
	2010-2012	68.4 (65.9-70.9)	56.1 (53.4-58.8)	1.22 (1.22-1.22)	2,241 (2,158-2,324)	1,272 (1,210-1,333)	969	
	2013-2015	64.9 (62.4-67.4)	56.5 (53.6-59.4)	1.15 (1.15-1.15)	2,396 (2,303-2,489)	1,479 (1,404-1,555)	916	
	2016-2018	65.9 (63.6-68.2)	59.4 (57.1-61.8)	1.11 (1.11-1.11)	2,700 (2,612-2,787)	1,784 (1,715-1,854)	915	

Table 1. Prevalence and number of people with hypertension in Korean men and women (age 20+ and age 65+)

CI = confidence interval.

<sup>\*</sup>Crude prevalence without age standardization.

the absolute number of elderly (age 65+) people with elevated BP is rather increasing again recently, although the prevalence of elevated BP has dropped by half. In addition, the absolute number of elderly people with elevated BP is about twice as many women as men (**Supplementary Table 2**).

People with stage 2 hypertension have a very high risk of developing and dying of cardiovascular disease, so it can be a population-level indicator of cardiovascular disease prevention. In Korea, the stage 2 hypertension has been decreased significantly not only in the adult population but also in the older adults. However, 5.6 percent of the elderly women and 3.5 percent of the elderly men still belong to the group, which is equivalent to about 234,000 elderly women and 105,000 elderly men (**Supplementary Table 3**). **Figure 1** shows time trends in the number of people with hypertension by three age groups (20–49, 50–64, and 65+) for women and men. Significant increase in the number of hypertensive patients was observed in women aged 65 or older and in men aged 50–64 or older.

### Sex-specific trends in hypertension by management status

**Figure 2** shows time trends in the number of people with hypertension by management status (controlled, treated-but-uncontrolled, diagnosed-but-untreated, and undiagnosed)

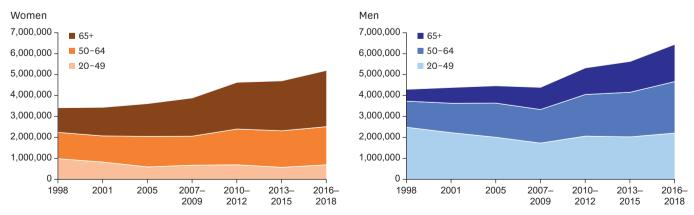


Figure 1. Trends in the number of women and men with hypertension by three age groups.

#### Sex-Specific Trend of Hypertension

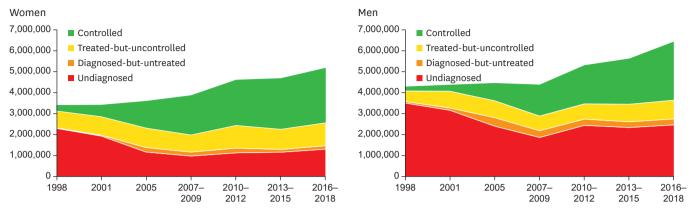


Figure 2. Trends in hypertension management status in men and women.

for women and men. A decrease of undiagnosed hypertension and an increase of controlled hypertension were observed in both sexes. Currently, compared to men, women show smaller proportions of undiagnosed hypertension and diagnosed-but-untreated hypertension, but a larger proportion of treated-but-uncontrolled hypertension.

#### Sex- and age-specific trends in hypertension

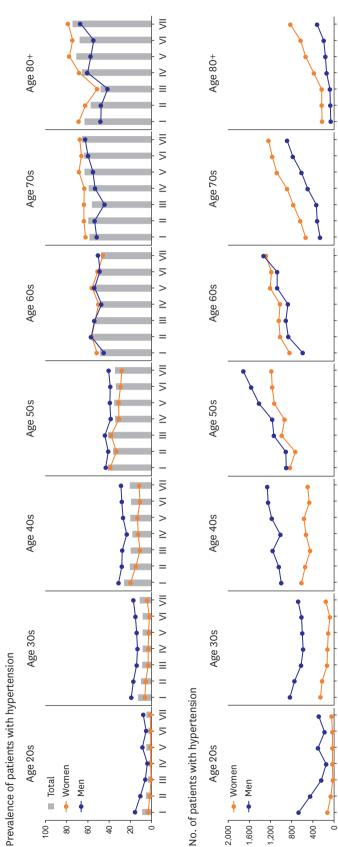
**Figure 3** shows the prevalence and number of people with hypertension patients by sex and age over time. The prevalence of hypertension has been increased in those aged 70 or older, but there was no change in the younger age groups. The prevalence was higher for men until age 50s, similar for women and men in age 60s, and higher for women in age 70s or older. Changes in absolute number of people with hypertension were not the same as changes in the prevalence. The number of hypertensive patients did not increase among age 20s and 30s. The number of hypertensive patients in age 40s has increased only in men but not in women. The number of hypertensive patients in age 50s increased in both sexes, but the increase was steeper in men. In age 60s and 70s, increase in the number of hypertensive patients was similar for women and men, but the absolute number was greater for women. In age 80s, women outperform men in both increasing speed and the absolute number.

#### Prevalence of comorbidities among people with hypertension

**Table 2** shows the prevalence of comorbidities among people with hypertension, stratified by sex and age. In hypertensive women, the prevalence of chronic diseases such as obesity, dyslipidemia, diabetes mellitus, and cardiovascular disease increases as the age increases. In hypertensive men, the prevalence of obesity and dyslipidemia decreases with age, and diabetes mellitus, cardiovascular disease and chronic kidney disease increase as the age increases. As a result, multi-comorbidity (having at least two of the five conditions) was similar for overall women and men (50.1% versus 50.7%), but became more common in elderly women than in elderly men (53.5% versus 50.1%).

## DISCUSSION

Over the last two decades, the estimated number of hypertension in men and women has steadily increased. In most parts of the world, including the United States, epidemic of obesity and the increasing detection rate of hypertension was the main contributing factors to the increasing number of people with hypertension. Between 1999 and 2014, the



= \_ II IV V VI III = \_ III IV V VI III = \_ IV V VI VII ≡ = \_ II II IV V VI VII III \_

I: KNHANES 1998, II: KNHANES 2001, III: KNHANES 2005, IV: KNHANES 2007-2009, V: KNHANES 2010-2012, VI: KNHANES 2013-2015, VII: KNHANES 2016-2018

V VI VII

≥ III

=

\_

V VI VII

 $\geq$ 

≡

**Figure 3.** The prevalence and estimated number of patients with hypertension. KNHANES = Korea National Health and Nutrition Examination Survey.

#### Sex-Specific Trend of Hypertension

Comorbidities	Female, ×1,000 (percent)				Male, ×1,000 (percent)			
comorbiantes	Total	20-49	50-64	65+	Total	20-49	50-64	65+
Obesity	2,508 (55.4)	375 (60.0)	826 (49.8)	1,307 (58.2)	3,480 (60.3)	1,431 (70.2)	1,282 (59.0)	767 (49.2)
Dyslipidemia	2,513 (55.5)	218 (34.9)	941 (56.7)	1,354 (60.3)	3,449 (59.8)	1,274 (62.5)	1,277 (58.8)	898 (57.6)
Diabetes mellitus	1,117 (24.7)	95 (15.2)	330 (19.9)	692 (30.8)	1,301 (22.5)	293 (14.4)	538 (24.8)	471 (30.2)
Cardiovascular disease	382 (8.4)	12 (2.0)	71(4.3)	299 (13.3)	508 (8.8)	41 (2.0)	184 (8.5)	283 (18.1)
Chronic kidney disease	17 (0.4)	0 (0.1)	9 (0.5)	8 (0.4)	39 (0.7)	6 (0.3)	16 (0.7)	17 (1.1)
Number of comorbid diseases								
3+	710 (17.3)	49 (7.8)	181 (10.9)	480 (21.4)	863 (15.0)	241 (11.8)	300 (13.8)	322 (20.7)
2	1,390 (32.8)	157 (25.1)	511 (30.8)	722 (32.1)	2,059 (35.7)	813 (39.9)	788 (36.3)	458 (29.4)
1	1,549 (36.2)	231 (36.9)	600 (36.2)	718 (32.0)	1,968 (34.1)	688 (33.7)	769 (35.4)	511 (32.7)
0	881 (21.2)	188 (30.1)	367 (22.1)	326 (14.5)	882 (15.3)	297 (14.6)	315 (14.5)	269 (17.3)
Total	4,530 (100.0)	626 (100.0)	1,658 (100.0)	2,246 (100.0)	5,772 (100.0)	2,039 (100.0)	2,172 (100.0)	1,561 (100.0)

Table 2. The estimated number and prevalence of five comorbid diseases among hypertension patients

prevalence of obesity in adults in the United States increased significantly from 30.5% to 37.7%.<sup>5)</sup> There was a significant linear increase in obesity from 2005 to 2014, especially in women. However, it is unlikely that the increase in the number of hypertensive patients in Korea is caused by changes in obesity or hypertension detection rate. In Korea, increase of obesity was observed in men but not in women.<sup>8)</sup> In addition, national and private health checkups are very common in Korea, and the awareness rate of hypertension has not increased any more in recent years.<sup>3)</sup> Therefore, the main factor that increase the number of hypertensive patients in Korea would be the increase in the elderly population. Since the prevalence of hypertension is higher among women in the elderly population,<sup>2)</sup> it seems that the number of women with hypertension increases with the aging of society. The proportion of the of the population aged 65 and over in South Korea increased from 10.2% in 2008 to 16.4% in 2020, which corresponds to an aged society.<sup>13)</sup>

In our study, the prevalence and the number of hypertension are lower in women than in men until age 60s and 50s, respectively, but increase later in life. The increasing prevalence of hypertension in older women was often explained by hormonal changes after menopause. Estrogen causes endothelial vasodilation via upregulation of the nitric oxide pathway and inhibition or down regulation of sympathetic and renin angiotensin system activity, as well as endothelin production.<sup>14-16)</sup> Therefore, low postmenopausal estrogen levels may decrease arterial compliance and increase the risk of hypertension<sup>17)18)</sup> and cardiovascular disease<sup>6)18)</sup> in elderly women. Androgen deficiency after menopause also increases the risk of hypertension by increasing visceral obesity and contributing to adipocyte and endothelial dysfunction.<sup>6</sup> In addition to hormonal changes, anatomical and physiological sex differences may contribute to sex differences in hypertension prevalence in old age.<sup>19)20)</sup> In association with the anatomical and physiological and sex differences of the heart and blood vessels, mean arterial pressure and pulse pressure increased faster in women than in men with aging.<sup>21)</sup> Hypertension in women can be particularly harmful. Several studies found stronger association of hypertension with ischemic heart disease mortality and myocardial infarction in women than in men.<sup>19)</sup> Pathological changes in blood vessels and heart in women with aging progress faster than in men, which is associated to the risk of coronary microvascular insufficiency and heart failure with preserved ejection,<sup>21)</sup> which is primarily associated with arterial stiffness and hypertension.<sup>22)</sup> Recently, hospitalization and mortality rates from heart failure have increased rapidly in Korea, and the rate of increase is much faster in women than in men.<sup>23)</sup>

The proportion of treated-but-uncontrolled hypertension is higher in women than in men. In addition, stage 2 hypertension is more prevalent in elderly women than in elderly men, and the estimated number of elderly women with stage 2 hypertension is more than twice that of men. Hypertension accompanied by multiple chronic diseases is also more common in elderly women than in elderly men. Taken together, it can be interpreted that the number of hypertensive patients with difficulty in controlling BP and a high risk of cardiovascular disease is increasing rapidly, especially in elderly women.

A study of the United States primary care clinics reported that women aged 65 to 80 were less likely to control their BP than men of same age, even after adjusting for multiple factors.<sup>24)</sup> Although biological aging related to endogenous stimulation seems to be a significant factor in the poor control of hypertension in women compared to men, the reasons for this sex difference are not clear.<sup>6)</sup> In addition to biological aging, the possible explanations for this age-related decline in BP control among women may include poor lifestyle modification including lower physical activity, inadequate treatment in women and non-adherence to antihypertensive in elderly women.<sup>4)</sup> In a nationally representative samples of adults in the United States, only 20.1% women reported participating in adequate physical activity that meets guidelines, and compared to 28.8% of men.<sup>25</sup> Co-existing risk factors or clinical sequelae in elderly women may cause difficulty in controlling BP despite treatment. Hypertension frequently occurs with multiple comorbidities that may amplify the cardiovascular risk of an affected individual or a specific population.<sup>20)</sup> However, the factors lowering hypertension control rate in elderly women in Korea may be different from those in the Western population. Since Korean society has experienced huge changes over the past decades, there is a significant inter-generational difference also in gender inequality. Older women tend to be even more disadvantaged in education, occupation, and social networks than younger women. To improve BP control in elderly Korean women, further research is needed to evaluate the impact of biological, socioeconomic, behavioral factors as well as comorbidities on BP control.

This study has several limitations to be addressed. First, we cannot exclude the possibility of misclassification of hypertension. The KNHANES has measured BP values using a standard mercury sphygmomanometer, and employed quality control program of BP measurement. Nevertheless, changes in the screening environment and the BP measurement values may differ depending on the investigators. In addition, the BP readings were obtained on a single visit, so any variability in BP was not documented. Second, out-of-office BP measurement was not available. Therefore, we could not exclude white coat hypertension and could not include masked hypertension. Third, the KNHANES was designed to recruit representative sample of the Korean population, but institutionalized people were excluded from the sample. Thus, people with severe or complicated hypertension were less likely to be included. This might underestimate the prevalence and absolute number of hypertension.

In the younger and middle-aged adults, women tend to have lower prevalence and better management of hypertension than men, but in older women, the prevalence of hypertension increases rapidly, other comorbidities become frequent, and the BP control worsens. With the rapid aging, especially the surge in the elderly female population in Korea, the number of elderly women with hypertension and multi-comorbidities is rapidly increasing, which will be a serious public health challenge. A multi-pronged approach is needed to reduce the public health burden of hypertension in women. It is required to develop guidelines for the prevention and management of hypertension, which are tailored for different demographic groups. A population approach is also needed to increase awareness on the hypertension in women, and to achieve more thorough BP control especially for postmenopausal women.



## SUPPLEMENTARY MATERIALS

### **Supplementary Table 1**

Age-standardized prevalence and number of people with hypertension in Korean men and women (age 20+)

**Click here to view** 

### Supplementary Table 2

Prevalence and number of people with elevated blood pressure in Korean men and women (age 20+ and age 65+)

**Click here to view** 

### Supplementary Table 3

Prevalence and number of people with stage 2 hypertension in Korean men and women (age 20+ and age 65+)

**Click here to view** 

## REFERENCES

- Ahmad A, Oparil S. Hypertension in women: recent advances and lingering questions. *Hypertension* 2017;70:19-26.
   PUBMED | CROSSREF
- 2. Mills KT, Stefanescu A, He J. The global epidemiology of hypertension. *Nat Rev Nephrol* 2020;16:223-37. PUBMED | CROSSREF
- Kim HC, Cho SM, Lee H, et al. Korea hypertension fact sheet 2020: analysis of nationwide populationbased data. *Clin Hypertens* 2021;27:8.
   PUBMED | CROSSREF
- 4. Wenger NK, Arnold A, Bairey Merz CN, et al. Hypertension across a woman's life cycle. *J Am Coll Cardiol* 2018;71:1797-813.

**PUBMED | CROSSREF** . Virani SS, Alonso A, Aparicio HJ, et al. Heart disease

- Virani SS, Alonso A, Aparicio HJ, et al. Heart disease and stroke statistics-2021 update: a report from the American Heart Association. *Circulation* 2021;143:e254-743.
   PUBMED | CROSSREF
- Brahmbhatt Y, Gupta M, Hamrahian S. Hypertension in Premenopausal and Postmenopausal Women. *Curr Hypertens Rep* 2019;21:74.
   PUBMED | CROSSREF
- Choi HM, Kim HC, Kang DR. Sex differences in hypertension prevalence and control: analysis of the 2010–2014 Korea National Health and Nutrition Examination Survey. *PLoS One* 2017;12:e0178334.
   PUBMED | CROSSREF
- Kim Y, Nho SJ, Woo G, et al. Trends in the prevalence and management of major metabolic risk factors for chronic disease over 20 years: findings from the 1998–2018 Korea National Health and Nutrition Examination Survey. *Epidemiol Health* 2021;43:e2021028.
   PUBMED | CROSSREF
- Oh K, Kim Y, Kweon S, et al. Korea National Health and Nutrition Examination Survey, 20th anniversary: accomplishments and future directions. *Epidemiol Health* 2021;43:e2021025.
   PUBMED | CROSSREF
- 10. World Health Organization. *The Asia-Pacific perspective: redefining obesity and its treatment*. Geneva: World Health Organization; 2000.
- Rhee EJ, Kim HC, Kim JH, et al. 2018 guidelines for the management of dyslipidemia in Korea. J Lipid Atheroscler 2019;8:78-131.
   CROSSREF

- Lee JH, Kim D, Kim HJ, et al. Hepatic steatosis index: a simple screening tool reflecting nonalcoholic fatty liver disease. *Dig Liver Dis* 2010;42:503-8.
   PUBMED | CROSSREF
- Statistics Korea. Population and Housing Census [Internet]. Daejeon: Statistics Korea; 2021 [cited August 17 2021]. Available from: https://kosis.kr/statHtml/statHtml.do?orgId=101&tblId=DT\_1BPA001&conn\_path=12.
- Iorga A, Cunningham CM, Moazeni S, Ruffenach G, Umar S, Eghbali M. The protective role of estrogen and estrogen receptors in cardiovascular disease and the controversial use of estrogen therapy. *Biol Sex Differ* 2017;8:33.
   PUBMED | CROSSREF
- Hay M. Sex, the brain and hypertension: brain oestrogen receptors and high blood pressure risk factors. *Clin Sci (Lond)* 2016;130:9-18.
   PUBMED | CROSSREF
- 16. Abramson BL, Melvin RG. Cardiovascular risk in women: focus on hypertension. *Can J Cardiol* 2014;30:553-9. PUBMED | CROSSREF
- 17. Coutinho T. Arterial stiffness and its clinical implications in women. *Can J Cardiol* 2014;30:756-64. PUBMED | CROSSREF
- Coutinho T, Yam Y, Chow BJ, Dwivedi G, Inácio J. Sex differences in associations of arterial compliance with coronary artery plaque and calcification burden. *J Am Heart Assoc* 2017;6:6.
   PUBMED | CROSSREF
- Midtbø H, Gerdts E. Sex disparities in blood pressure development: time for action. *Eur J Prev Cardiol*. 2021 [Epub ahead of print].
   PUBMED | CROSSREF
- Shrestha PL, Shrestha PA, Vivo RP. Epidemiology of comorbidities in patients with hypertension. *Curr Opin Cardiol* 2016;31:376-80.
   PUBMED | CROSSREF
- Ji H, Kim A, Ebinger JE, et al. Sex differences in blood pressure trajectories over the life course. *JAMA Cardiol* 2020;5:19-26.
   PUBMED | CROSSREF
- Shim CY. Heart failure with preserved ejection fraction: the major unmet need in cardiology. *Korean Circ J* 2020;50:1051-61.
   PUBMED | CROSSREF
- 23. Lee HH, Cho SM, Lee H, et al. Korea heart disease fact sheet 2020: analysis of nationwide data. *Korean Circ J* 2021;51:495-503.

## PUBMED | CROSSREF

- 24. Keyhani S, Scobie JV, Hebert PL, McLaughlin MA. Gender disparities in blood pressure control and cardiovascular care in a national sample of ambulatory care visits. *Hypertension* 2008;51:1149-55. PUBMED | CROSSREF
- 25. Virani SS, Alonso A, Benjamin EJ, et al. Heart disease and stroke statistics-2020 update: a report from the American Heart Association. *Circulation* 2020;141:e139-596.
   PUBMED | CROSSREF