Characterization and Enhancement of Package O₂ Barrier against Oxidative Deterioration of Powdered Infant Formula

Min Gyeong Jo, Duck Soon An*, and Dong Sun Lee

Department of Food Science and Biotechnology, Kyungnam University, Changwon 51767, Korea

Abstract Powdered infant formula is susceptible to oxidation in the presence of oxygen. Even though the product is usually packaged in nitrogen atmosphere, the oxygen ingress through the package layer may occur in case of flexible pouches and affects the oxidation of the product. O₂ barrier of the package is thus important variable to protect the product from oxidative deterioration. O_2 barrier property was investigated for aluminum-laminated small pillow packs of 3.5×17.5 cm. Storage temperature and combination of primary and secondary packages were evaluated as variables affecting the barrier for conditions of empty pouch flushed with nitrogen. Apparent oxygen transmission rate of the primary package exposed to air was 2.32×10⁻³ mL (STP) atm⁻¹ d⁻¹ at 30°C and its temperature dependence could be explained by activation energy of 28.5 kJ mol⁻¹ in Arrhenius relationship. The additional secondary package of nylon/PE film containing 20 primary packages was ineffective in modulating package O₂ transmission and was only marginally helpful when combined with oxygen scavenger. The same was true in suppressing the product oxidation when the primary package was filled with 14 g of the formula.

Keywords Oxygen transmission, Oxidation, Temperature, Secondary package, Nitrogen flushed package

Introduction

Infant formula powder is labile to lipid oxidation due to high fat concentration above $20\%^{1,2}$. Access to the product of oxygen permeated through the package or present inside the package at initial filling determines the oxidation rate and degree limiting its shelf life. So, barrier of the package against oxygen is important to protect the infant formula powder from lipid oxidation.

In order to protect oxidation-labile products such as powdered infant formula from oxidation, many technologies have been developed to increase the oxygen barrier or reduce oxygen concentration of the package. These include high gas barrier material, oxygen scavenger, secondary packaging and so on. High gas barrier plastic films such as aluminum-laminated structure can prevent the oxygen permeation in the flexible pouches. However, with these pouches, there is still possibility of oxygen permeation through the heat-seal area³⁾. Oxygen scavengers are helpful to help to remove or decrease the level of oxygen present inside the package⁴⁾. Secondary packaging may work as another extra barrier to protect the primary pack-

E-mail : ads2004@kyungnam.ac.kr

aging from oxygen ingress.

These days, small size packages of single serve are available for improved convenience of feeding. Because these small packages of the infant formula product have high proportion of surface or seal area, they may be vulnerable to oxygen permeation or oxidative deterioration. Thus it is required to evaluate the oxygen barrier of these packages and examine the potential of tools enhancing the barrier when needed.

Therefore this work determined oxygen permeability of the commercially available small pillow packs and investigated potential of possible tools to reduce the permeability or exposure to oxygen. As the tools for extra protection, use of the secondary packaging and the oxygen scavenger was examined.

Materials and Methods

1. Measurement of O2 transmission for small pillow packs

Small size pillow packs (dimension: 3.5×17.5 cm) usually used for containing 14 g product were used for measuring O_2 transmission. The film structure consisted of 4 layers of polyethylene terephthalate (PET) 12 µm/polyethylene (PE) 25 µm/ aluminum foil (Al) 7 µm/polyethylene 65 µm. The empty pillow packs flushed with nitrogen in an industrial facility (Maeil Dairies Co., Ltd., Pyeongtaek, Gyeonggi-do, Korea) were

[†]Corresponding Author : Duck Soon An

Department of Food Science and Biotechnology, Kyungnam University, Changwon 51767, Korea

moved immediately to the laboratory and stored at 20, 30 and 40°C under exposure to the normal atmospheric condition of 21% oxygen. Their average free volume measured by immersing them in water was 32 mL. These packs were taken out periodically to measure their oxygen concentration by a gas analyzer (Checkmate 3, PBI Dansensor, Ringsted, Denmark).

Apparent O_2 transmission rate (OTR) or permeability was determined from the oxygen concentration history following the relationship of transient phase⁵:

$$\ln\left[\frac{0.21 - P_{O2,i}}{0.21 - P_{O2}}\right] = \frac{RT}{V} \left[\frac{A\bar{P}_{O2}}{L}\right] t$$
(1)

where \overline{P}_{O2} is permeability coefficient of the film (mol mm atm⁻¹ day⁻¹ m⁻²), $P_{O2,i}$ is initial O₂ partial pressure of package (atm), P_{O2} is O₂ partial pressure of package at the time, *t* (atm), *A* is surface area of the film (m²), *V* is package volume (L), *L* is thickness of the film (mm), *R* is 0.082 atm L K⁻¹ mol⁻¹ and *T* is temperature (K). Lumped parameter of $A\overline{P}_{O2}/L$ in unit of mol atm⁻¹ d⁻¹ was calculated from the history of P_{O2} as apparent OTR of the primary package and then presented in unit of mL (STP) atm⁻¹ d⁻¹ for shelf life estimation.

2. Application of secondary packaging condition for protection against oxygen and oxidation

Two kinds of plastic film (62 µm thick nylon/PE film and 68 µm thick oriented polypropylene (OPP)/cast polypropylene (CPP) film) were used as the secondary packaging of $22.0 \times$ 19.5 cm size with or without O_2 scavenger. Each secondary package contained 20 primary packs, and three oxygen scavengers (1.8 g of each sachet, TPG Ltd., Gimpo-si, Gyeonggido, Korea) were inserted as an extra variable. The secondary package was placed in a paper box $(6.8 \times 12.4 \times 18 \text{ cm})$ like the commercial sale unit. Firstly N2-flushed empty primary packages of pillow packs were wrapped with heat-sealed secondary package and stored at 30°C with measurement of O₂ concentration. Primary package without secondary packaging was used as control treatment. Secondly the primary packages containing 14 g of powdered infant formula each were submitted to the same treatments of secondary packaging. The infant formula in primary packages manufactured by Maeil Dairies Co., Ltd. (Pyeongtaek, Gyeonggi-do, Korea) was transported to the laboratory within one week after production. The product composition of the infant formula powder was carbohydrate of 55%, lipid of 22%, protein of 16.5%, ash of 3.5% and moisture of 3% according to the manufacturer. Nylon/PE film is understood to have the lower gas permeability than OPP/CPP film.

During the storage at 30°C, package's O_2 concentration and product's peroxide value (POV) were measured. POV of the lipid in infant formula was measured using a method modified slightly from Cesa et al.⁶⁾ and Mu et al.⁷⁾. First, 0.5 g of lipids extracted with n-hexane (Samchun, Pyoengtaek, South Korea) was dissolved in 25 mL of a mixture of chloroform (Daesung Co., Siheung, South Korea) and glacial acetic acid (Samchun Co., Pyoengtaek, South Korea) (2:3, v/v). The extract was added with 1 mL of saturated potassium iodide (Alfa Aesar, Haverhill, Massachusetts, USA) solution, shaken gently for 1 min and then left under darkness for 10 min. The solution was combined with 30 mL of distilled water and 1 mL of 1% starch indicator (Alfa Aesar, Haverhill, Massachusetts, USA) in order to be finally titrated by 0.01N sodium thiosulfate solution. Color change from dark to clear was used as end point of titration. Blank test was conducted with the same procedure using 0.5 mL of distilled water instead of 0.5 g of lipids. The POV was given in unit of meq/kg of lipid matter.

Results and Discussion

1. OTR of primary package

Fig. 1 shows oxygen concentration change of N₂-flushed empty pillow packs of the primary package plotted according to Eq. (1). High temperature accelerated the ingress of oxygen into the package. For the small size pillow packs of 3.5×17.5 cm, OTR determined from the slope in Fig. 1 was 1.70×10^{-3} , 2.32×10-3 and 3.61×10-3 mL (STP) atm-1 d-1 at 20, 30 and 40°C, respectively. Considering that aluminum-laminated film of the packs itself is not permeable to gases, the resultant OTR is thought to have been caused by the seal layer. OTR of this primary package is much lower compared to the reported one on barrier plastic pouches (0.372 mL atm⁻¹ d⁻¹ at 23°C)³, probably thanks to aluminum-laminated structure of the primary package. Temperature dependence could be explained by Arrhenius relationship (Eq. (2)) as shown in Fig. 2 and activation energy of 28.5 kJ mol⁻¹ could be obtained from the slope for explaining the temperature effect on the O₂ transmission:

$$O_{TR} = O_{TR,o} \exp\left(\frac{-E_a}{RT}\right)$$
(2)

where O_{TR} is apparent OTR given in lumped parameter of $A\overline{P}_{O2}/L$ at temperature *T* in K, $O_{TR,o}$ is a constant and E_a is activation energy (J mol⁻¹). This temperature dependence is close to that of O₂ permeability of polyolefin polymers (E_a of 30~38 kJ mol⁻¹)^{9,10}, which suggests the oxygen permeation occurs mainly through heat-seal area. There is possibility of increased O₂ permeation due to very small leaks on the seal area^{3,4}.

Because Al foil-laminated film itself consisting of PET/PE/ Al/PE layers cannot allow O_2 permeation as mentioned above, O_2 concentration increase in Fig. 1 leading to very low OTR is thought to occur due to the gas permeation through the heatseal area of PE. OTR of 1.70×10^{-3} mL (STP) atm⁻¹ d⁻¹ at 20°C given by the primary package was analyzed to provide shelf life of about 1.1 year, which was based on tolerable O_2 permeation limit of 0.146 mL at 20°C into the package of 1% O_2

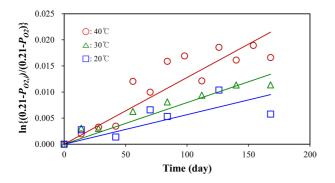


Fig. 1. O_2 concentration change of N_2 -flushed small pillow package.

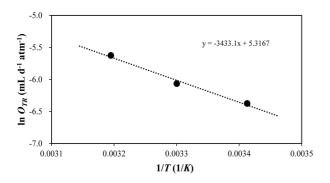


Fig. 2. Effect of temperature on oxygen transmission of the primary package.

concentration (0.01 atm) across O_2 concentration differential of 0.20 atm¹¹⁾.

2. Effect of secondary packaging on further protection against oxygen and oxidation

As analyzed above, the current primary package can provide a shelf life of 1.1 year and longer shelf life would need extra barrier or means of oxygen removal. Secondary packaging of nylon/PE layer alone could not reduce the permeation into the primary package (Fig. 3(A)). Secondary packaging of more highly gas-permeable OPP/CPP film was not effective either even with O_2 scavenger. Only the secondary packaging with O_2 scavenger showed perceivably decreased O_2 concentration in the initial storage period of 28~84 days in the secondary package, which then disappeared gradually with the extended storage beyond 112 days (Fig. 3(B)). Adding lower barrier film bag of secondary package compared to the primary package was not effective against the oxygen ingress and presence of O_2 scavenger showed only very marginal effect in the oxygen blocking.

The same was true for the packages containing 14 g powder product each (Fig. 4). O_2 concentration was only slightly lower with secondary package of nylon/PE+ O_2 scavenger compared

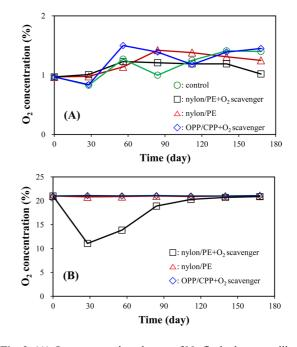


Fig. 3. (A) O_2 concentration change of N_2 -flushed empty pillow packs placed in secondary package and (B) O_2 concentration change in the outer secondary packaging.

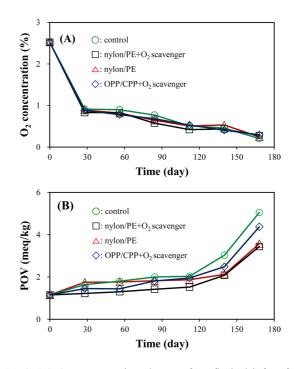


Fig. 4. (A) O_2 concentration change of N_2 -flushed infant formula powder packages placed in secondary package at 30°C and (B) POV of the product packaged inside.

to the other treatments (Fig. 4(A)). The decrease of O_2 concentration seems to come along with reduced product oxi-

dation (Fig. 4(B)), which was also marginally lower with the treatment of secondary package of nylon/PE+O₂ scavenger than the other treatments. It is noted that secondary packaging is used for facilitating centralized packing of primary packages¹²), even though special design may be used for protection against product oxidation¹³.

Conclusion

OTR of small size Al-laminated pillow packs used for 14 g powdered infant formula was determined as shelf life determining factor. Its magnitude and activation energy suggested that oxygen transmission to the package was dominated through the heat-seal area. Secondary packaging of nylon/PE comprising 20 primary packages did not give any further protection against O_2 permeation, and showed marginal effect of retarding O_2 ingress and product oxidation only when combined with oxygen scavenger.

Acknowledgements

This work was supported by the Ministry of Agriculture, Food and Rural Affairs, Korea (Project #314046-3).

References

- García-Martínez, M. d. C., Rodríguez-Alcalá, L. M., Marmesat, S., Alonso, L., Fontecha, J., and Márquez-Ruiz, G. 2010. Lipid stability in powdered infant formula stored at ambient temperatures. Int. J. Food Sci. Technol. 45: 2337-2344.
- Cheng, H., Zhu, R.-G., Erichsen, H., Soerensen, J., Petersen, M. A., and Skibsted, L. H. 2017. High temperature storage of infant formula milk powder for prediction of storage stability at ambient conditions. Int. Dairy J. 73: 166-174.
- Reinas, I., Oliveira, J., Pereira, J., Mahajan, P., and Poças, F. 2016. A quantitative approach to assess the contribution of seals to the permeability of water vapour and oxygen in

thermosealed packages. Food Packaging and Shelf Life 7: 34-40.

- Ozguler, A., Morris, S. A., and O'Brien, W. D. 1999. Evaluation of defects in the seal region of food packages using the ultrasonic contrast descriptor, ΔBAI. Packaging Technol. Sci. 12: 161-171.
- Rooney, M. L. 2005. Oxygen-scavenging packaging. In: Innovations in Food Packaging. Han, J. H. (ed). Elsevier Academic Press, Amsterdam, pp. 123-137.
- Lee, D. S., Yam, K. L., and Piergiovanni, L. 2008. Food Packaging Science and Technology. CRC Press, Boca Raton, FL, pp. 79-108.
- Cesa, S., Casadei, M. A., Cerreto, F., and Paolicelli, P. 2012. Influence of fat extraction methods on the peroxide value in infant formulas. Food Res. Int. 48: 584-591.
- Mu, H., Gao, H., Chen, H., Tao, F., Fang, X., and Ge, L. 2013. A nanosised oxygen scavenger: Preparation and antioxidant application to roasted sunflower seeds and walnuts. Food Chem. 136: 245-250.
- Hernandez, R. J., Selke, S. E. M., and Culter, J. D. 2000. Platics Packaging. Hanser Publishers, München, Germany, pp. 313-352.
- Yam, K. L. and Lee, D. S. 1995. Design of modified atmosphere packaging for fresh produce. In: Active Food Packaging. Rooney, M. L. (ed). Blackie Academic and Professional, London, pp. 55-73.
- An, D. S., Lee, J. H., and Lee, D. S. 2018. Water vapor and oxygen barrier estimation in designing a single-serve package of powdered infant formula for required shelf life. J. Food Proc. Eng. 40: e12592.
- Brown, H., Williams, J., and Kirwan, M. 2011. Package product quality and shelf life. In: Food and Beverage Packaging Technology, 2nd Ed. Coles, R. and Kirwan M. (eds). Wiley-Blackwell, Chichester, West Sussex, UK, pp. 59-84.
- Devouassoux, T., Forat, E., and Proctor, J. K. 2014. Packaging system for oxygen-sensitive drugs. US Patent 201402628 83 A1. USA.

투고: 2018.02.19 / 심사완료: 2018.03.28 / 게재확정: 2018.04.06