KSII TRANSACTIONS ON INTERNET AND INFORMATION SYSTEMS VOL. 10, NO. 5, May. 2016 Copyright ©2016 KSII

Conflicts in Overlay Environments: Inefficient Equilibrium and Incentive **Mechanism**

Jianxin Liao^{1*}, **Jun Gong¹**, **Shan Jiang¹**, **Tonghong Li²**, **Jingyu Wang¹** ¹ State Key Lab of Networking and Switching Technology, Beijing University of Posts and Telecommunications, Beijing, China

[e-mail: {^{*}liaojx, jiangshan, wangjingyu}@bupt.edu.cn, gongjunonly@gmail.com] ² Department of Computer Science, Technical University of Madrid, Madrid, Spain [e-mail: tonghong@fi.upm.es] *Corresponding author: Jianxin Liao

Received October 23, 2015; revised December 23, 2015; revised February 12, 2016; revised March 6, 2016; accepted March 6, 2016; published May 31, 2016

Abstract

Overlay networks have been widely deployed upon the Internet by Service Providers (SPs) to provide improved network services. However, the interaction between each overlay and traffic engineering (TE) as well as the interaction among co-existing overlays may occur. In this paper, we adopt both non-cooperative and cooperative game theory to analyze these interactions, which are collectively called hybrid interaction. Firstly, we model a situation of the hybrid interaction as an n+1-player non-cooperative game, in which overlays and TE are of equal status, and prove the existence of Nash equilibrium (NE) for this game. Secondly, we model another situation of the hybrid interaction as a 1-leader-n-follower Stackelberg-Nash game, in which TE is the leader and co-existing overlays are followers, and prove that the cost at Stackelberg-Nash equilibrium (SNE) is at least as good as that at NE for TE. Thirdly, we propose a cooperative coalition mechanism based on Shapley value to overcome the inherent inefficiency of NE and SNE, in which players can improve their performance and form stable coalitions. Finally, we apply distinct genetic algorithms (GA) to calculate the values for NE, SNE and the assigned cost for each player in each coalition, respectively. Analytical results are confirmed by the simulation on complex network topologies.

Keywords: Overlay, Traffic engineering, Stackelberg game, Coalition game, Shapley value

http://dx.doi.org/10.3837/tiis.2016.05.018

This work was jointly supported by: (1) the National Basic Research Program of China (No. 2012CB315802); (2) National Natural Science Foundation of China (No. 61471063, 61421061, 61372120, 61271019, 61101119, 61121001); (3) the Key(Keygrant) Project of Chinese Ministry of Education.(No. MCM20130310); (4) Beijing Municipal Natural Science Foundation (No. 4152039); (5) Beijing Higher Education Young Elite Teacher Project (No. YETP0473); (6)Spanish Research Council (No: TIN2013-46883); (7)Regional Government of Madrid (No: S2013/ICE-2894) cofunded by FSE & FEDER.

1. Introduction

Overlays are logical networks built above the physical network, which can improve the network performance without modifying the underlay network. Over the past few years, a wide variety of overlay networks have been deployed upon the Internet by Service Providers (SPs) to provide different kinds of services, such as content delivery network (CDN), peer-to-peer network (P2P) and resilient overlay network (RON) [1]. Although these overlay applications improve the performance of traditional IP layer routing, the interaction between each overlay and underlay network, as well as the interaction among multiple co-existing overlay networks may occur.

The overlay usually optimizes its performance in terms of specific performance metrics, e.g., minimizing the total delay cost. However, Internet Service Provider (ISP) adopts traffic engineering (TE) to optimize the global cost of the network, such as balancing the network load [2]. As the emerging overlays allocate traffic in the logical layer according to their own objectives, the established TE routing strategy may lead to sub-optimization for the underlay network. Then, TE is triggered to readjust the routes and the new physical routes may turn back to affect the performance of overlays [3]-[7]. The misalignment of objectives between overlay routing and TE makes them interact with each other, e.g., overlay routing's action affects the demand matrix of TE and TE's action affects the overlay traffic's routes. Therefore, the interaction between each overlay and TE affects the stability and optimality of the global network.

On the other hand, when multiple co-existing overlays are deployed upon the same physical network, their overlay routes may overlap each other since a physical link may belong to several overlay routes at the same time. These overlays compete for physical resources to optimize their own performance regardless of the impact on others, and they can interact with each other by adjusting the traffic on the overlapping routes [8]-[12]. Therefore, the interaction among co-existing overlays also affects the stability and optimality of overlay networks. For simplicity, we use the term *hybrid interaction* to represent the interaction between each overlay and TE and the interaction among co-existing overlays, which are shown in Fig. 1.

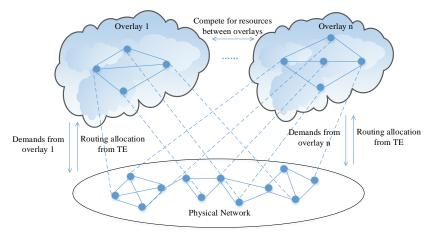


Fig. 1. Hybrid interaction in multiple overlay environments

This paper focuses on studying the hybrid interaction of a scenario where multiple co-existing overlays are built upon the physical network of ISP and figure out how the hybrid interaction affects the performance of both overlays and TE. Since ISP provides the physical network for SPs in reality, its status should be equal or higher than SPs. Thus, we adopt two non-cooperative game models to analyze the hybrid interaction. We assume that the overlay's objective is to minimize its own total delay cost and TE's objective is to minimize the total congestion cost of the underlay physical network. In this paper, we make the following main contributions:

First, we model a situation of the hybrid interaction as an n+1-player non-cooperative game, where overlays and TE have equal status and the hybrid interaction between players ends up with a stable state that is Nash equilibrium (NE). We prove the existence of NE, which can be achieved through dynamic best response.

Second, we model another situation of the hybrid interaction as a 1-leader-n-follower Stackelberg-Nash non-cooperative game, where TE is the leader and overlays are followers. In this game, TE has higher status than overlays and plays its routing strategy first, and then all the overlays react optimally. We prove that the cost at Stackelberg-Nash equilibrium (SNE) is at least as good as that at NE for TE.

Third, in order to improve the performance of NE and SNE, we adopt a coalition game to explore a cooperative approach for co-existing overlays and TE. Our cooperative approach considers Pareto efficiency and fairness, where the players in the coalition cooperate to optimize the performance of the coalition and share costs based on Shapley value.

Last, we apply genetic algorithms (GA) to calculate NE, SNE and the assigned cost for each player in the coalition game. Our work is different from the previous studies in the following aspects. Firstly, we focus on the hybrid interaction among co-existing overlays and TE, which is the combination of [3]-[7] and [8]-[12]. Researchers in [3]-[7] focused on the interaction between overlay routing and TE in the single overlay scenario without studying the scenario of multiple overlays, and researchers in [8]-[12] focused on the interaction among co-existing overlays without considering the effect of TE. Secondly, we are the first to propose a cooperative coalition approach based on Shapley value to solve the efficiency loss in the hybrid interaction, which generalizes the Nash bargaining solution in [6] and [10].

The rest of the paper is organized as follows. Related work is given in Section 2. Section 3 formulates the optimization problem of multiple co-existing overlays and TE. In Section 4, we model the hybrid interaction as an n+1-player non-cooperative game. Section 5 models the hybrid interaction as a 1-leader-n-follower Stackelberg-Nash game. In Section 6, the coalition game based on Shapley value is introduced. Section 7 provides the simulations on real networks and Section 8 concludes the paper.

2. Related Work

Game theory [13] has been extensively used in networking research. In the area of networking, a user equilibrium modeling the interaction between users as the standard network optimization problem was proposed by Roughgarden [14]. Liu et al. [3] studied the interaction between one single overlay and TE by using best-reply dynamics and demonstrated the impact of overlay routing on the underlay network. Wang et al. [4] studied the non-cooperative interaction between the P2P overlay and TE and pointed out the non-optimal performance of the network. Jiang et al. [8] studied the interaction between multiple co-existing overlays on top of a physical network and proved that the interaction may cause the efficiency loss and fairness paradox in multiple overlay routing. Keralapura et al. [9] studied the interaction

among co-exisiting overlays competing for limited network resources. Wu et al. [15] adopted a dynamic auction game to study conflicts among co-existing streaming overlays. Ma and Misra [16] studied the role of congestion in network equilibrium. Xiao et al. [7] modeled the interaction between overlays and underlay networks in multi-domain networks as a congestion game and provided some operational guidelines to ensure system stability.

Researchers have also explored some ways to solve the conflicts in the interaction. Seetharaman et al. [17] proposed preemptive strategies to improve the routing performance of overlays and underlay networks. Kwon et al. [18] introduced overlay agents to explore cooperation between heterogeneous co-existing overlays. Jiang et al. [8] proposed a pricing scheme to improve the performance of overlays. Gong et al. [5] adopted a repeated game to reduce the oscillations between overlay and TE. Seetharaman et al. [19] developed three strategies to increase the underlay awareness at the overlay layer. Cohen et al. [20] studied the optimization problem of deploying overlay nodes. Wang et al. [11] studied the collaborations of multiple selfish overlays by using multi-path resources. Yang et al. [12] studied the interaction among multiple co-existing P2P systems and proposed an ISP-friendly inter-overlay coordination framework to control P2P traffic.

Cooperative game theory can be applied as an alternative way to overcome the inefficiency of NE. Jiang et al. [6] and Cui et al. [10] adopted a Nash bargaining theory to improve the inefficiency of NE. However, Nash bargaining can only be applied to the game with two players. When there are more players in the game, the problem becomes more complex. Ma et al. [21] applied Shapley value to network environments for ISP settlement. Niyato et al. [22] considered a mobile cloud computing environment in which cooperative SPs can form a coalition to create a resource pool to support the mobile applications and share the revenue obtained by the resource pool. Misra et al. [23] proposed a ideal incentive structure based on Shapley cooperative theory so that each content provider can receive a fair price for the usage of its resources. In our work, we also apply Shapley value in mulitple overlay environments to implement cost allocation.

3. Model and Problem Statement

In this section, we model the overlay and the underlay network, and present the objectives of overlays and TE.

3.1 Physical and Overlay Network Models

Let G = (V, E) represent an underlay physical network, where V is the set of physical nodes, E is the set of physical links and the number of physical links is |E|. Then we define a capacity vector $C = (c_1, c_2, \dots, c_{|E|})$, where c_e is the capacity for each link $e \in E$. In addition, we define a routing set R, where each route $r \in R$ denotes a possible route of the underlay network and |R| is the total number of routes. We also define a $|E| \times |R|$ physical indicator matrix A where $a_{er} = 1$ if route r traverses link e, and $a_{er} = 0$ otherwise.

An overlay *s* in the logical level is represented by graph $G^{(s)} = (V^{(s)}, E^{(s)})$, where $V^{(s)}$ is the set of overlay nodes and $E^{(s)}$ is the set of overlay links. Each overlay node maps to a physical node, and each overlay link maps to a set of physical routes, which is denoted by $r \rightarrow e^{(s)}$. We define $R^{(s)}$ as the set of all possible overlay paths in overlay *s*, where $r^{(s)} \in R^{(s)}$ denotes an overlay path and $|R^{(s)}|$ is the total number of overlay paths. Each overlay may have several *demands*, each of which is a source-sink pair associated with a flow f with traffic demand w_f . The traffic of each flow is split and allocated onto several paths. Let $R_f^{(s)}$ denote the set of available paths that can be used by flow f to transfer data. Consider that there are n co-existing overlays on top of an underlay network and let N denote the full set of these overlays. Let F_s denote all demands of overlay s. Also, we consider background demands from underlay users that directly use the underlay network to transfer data. Let F_b represent all background demands. We use set $F = \bigcup_{s \in N} F_s \bigcup F_b$ to denote all flows. Let $b^{(i,f)}$, $i \in N, b$ denote a $\left| E^{(i)} \right| \times \left| R_f^{(i)} \right|$ logical indicator matrix, where $b_{e^{(i)}r^{(i)}}^{(i,f)} = 1$ if flow f traverses overlay link $e^{(i)}$, and $b_{e^{(i)}r^{(i)}}^{(i,f)} = 0$ otherwise. Here, the source and destination nodes of each background demands can be viewed as an overlay network. Then we rewrite the logical indicator matrix B as: $B = (b^{(1)}, \dots, b^{(n)}, b^{(b)})^T$, $b^{(i)} = (b^{(i,f_i)}, \dots, b^{(i,f_{|F|})})$, $i \in N, b$.

The overlay determines the routing of all demands for its overlay users. For each flow $f \in F_s$, the overlay needs to decide how to assign its traffic w_f to possible routes. Thus, we define an allocation vector $y^{(s,f)} = (y_{r_1^{(s)}}^{(s,f)}, y_{r_2^{(s)}}^{(s,f)}, \cdots, y_{r_s^{(s)}}^{(s,f)})^T$ for flow f, where $y_{r^{(s)}}^{(s,f)}$ is the amount of traffic assigned to path $r^{(s)}$ for flow f in overlay s. We have $\sum_{r \in R_f^{(s)}} y_r^{(s,f)} = w_f$, which indicates that the summation of the amount of traffic assigned to all possible paths serving flow f is equal to the traffic demand w_f . Similarly, the allocation vector $y^{(b,f)}$ is defined for background flow $f \in F_b$. As no routing policy is applied for those background flows, we have $y^{(b,f)} = w_f$. Then we can write the amount allocation matrix Y as: $Y = (y^{(1)}, \cdots, y^{(n)}, y^{(b)}), y^{(i)} = (y^{(i,f_1)}, \cdots, y^{(i,f_{|F_i|})})^T, i \in N, b$.

The overlay and background users pass their demands to the underlay network, and then TE decides how to allocate these demands onto different physical paths. The traffic on an overlay link is interpreted by TE as a demand between two neighbor overlay nodes. Denote X as a $|R| \times \sum_{i \in N, b} |E^{(i)}|$ matrix and its element $x_{re^{(i)}}$ is the fraction of the flow in overlay link $e^{(i)}$ that TE allocates to route r, and we have $\sum_{r \in R_{e^{(i)}}} x_{re^{(i)}} = 1$. Here, TE does not differentiate demands of overlay users and underlay users, and performs the same fraction allocations for demands with the same source-sink. Then, the amount of traffic on each physical link e can be represented by a vector $L = (l_{e_1}, l_{e_2}, \dots, l_{e_{|E|}})^T$:

$$L = AX \sum_{i \in N, b} \sum_{f \in F} b^{(i,f)} y^{(i,f)} = AX \sum_{i \in N, b} b^{(i)} y^{(i)} = AXBY,$$
(1)

where l_e is the amount of traffic allocated to physical link e.

We say allocation decisions Y, X of overlays and TE are *feasible* if they satisfy the conditions $Y \ge 0, X \ge 0, L^T \le C$, i.e., the traffic on overlay links and the fraction of flows on

physical routes are non-negative and the total amount of traffic allocated to link e is no more than its capacity c_e .

3.2 Traffic Engineering's Objective

Let $o_e(l_e)$ denote the congestion function for the physical link $e \in E$, where l_e is the amount of traffic that traverses link e. The total congestion cost for the physical network is the summation of congestions of all physical links such that $f(X) = \sum_{e \in E} o_e(l_e)$. In our paper, the objective of TE is to minimize the total congestion cost of the physical network. Thus, the optimization problem of TE can be rewritten as:

$$\min f(X) = \delta O(L)$$

s.t.
$$\begin{cases} \forall e^{(i)} \in E^{(i)}, \sum_{r \in R_{e^{(i)}}} x_{re^{(i)}} = 1, i \in N, b, \\ Y \ge 0, X \ge 0, L^T \le C \end{cases}$$
 (2)

where $\delta = (1,1,\dots,1)$, $|\delta| = |E|$ and $O(L) = (o_{e_1}(l_{e_1}), o_{e_2}(l_{e_2}), \dots, o_{e_{|E|}}(l_{e_{|E|}}))^T$, $e \in E$ denotes the congestion function vector for all physical links. In this optimization problem, the allocation decisions *Y* from overlays are considered as *parameters*, and the fraction allocation *X* is the *variable*. The optimization operation of TE is to compute the optimal value of *X* for the physical network.

3.3 Overlay's Objective

In general, the delay of a physical link is closely related to the total traffic on the physical link. We define $d_e(l_e)$ as the delay function of the physical link $e \in E$, which can be approximately represented by the sum of M/M/1 queuing delay and propagation delay [2]. Then the delay for each physical route is the sum of the delay for each physical link that comprises this route, that is, $d_r = \sum_{e \in r} d_e(l_e)$. We also define $dc_{e^{(s)}}$ as the delay cost for each overlay link $e^{(s)}$ in overlay s. Since each overlay link maps to a set of physical routes and overlay traffic on the overlay link is split and allocated onto mapped physical routes, the delay cost for each overlay link is the weighted summation of the delays of mapped physical routes. Thus, $dc_{e^{(s)}}$ is calculated as $dc_{e^{(s)}} = \sum_{r \to e^{(s)}} x_{re^{(s)}} d_r$, in which $x_{re^{(s)}}$ is the weight of physical routes optimization operation of TE and passed to overlay s as a parameter.

The total delay cost for overlay s can be interpreted as the summation of delay costs of all overlay links for transferring overlay traffic in overlay s, which is calculated as

$$g^{(s)}(y^{(s)}) = \sum_{e^{(s)} \in E^{(s)}} l_{e^{(s)}} dc_{e^{(s)}} = \sum_{e^{(s)} \in E^{(s)}} l_{e^{(s)}} \sum_{r \to e^{(s)}} x_{re^{(s)}} \sum_{e \in r} d_e(l_e),$$
(3)

where $l_{e^{(s)}}$ denotes the total amount of overlay traffic on overlay link $l_{e^{(s)}}$ such that $l_{e^{(s)}} = \sum_{f \in F_s} \sum_{r^{(s)} \in R_f^{(s)}, e^{(s)} \in r^{(s)}} y_{r^{(s)}}^{(s,f)}.$ Here, we expand the size of $b^{(s)}$ and $y^{(s)}$ to *B* and *Y*, respectively, by filling the vacant elements with zero. And we define a vector $D(L) = (d_{e_1}(l_{e_1}), d_{e_2}(l_{e_2}), \dots, d_{e_{|E|}}(l_{e_{|E|}}))^T, e \in E$ to denote the delay function for all physical links. In our paper, the objective of overlay routing is to minimize the total delay cost of the overlay network. Thus, the optimization problem of overlay routing can be rewritten as:

$$\min g^{(s)}(y^{(s)}) = (AXb^{(s)}y^{(s)})^T D(L)$$

s.t.
$$\begin{cases} \forall f \in F_s, \sum_{r^{(s)} \in R_f^{(s)}} y_{r^{(s)}}^{(s,f)} = w_f \\ Y \ge 0, X \ge 0, L^T \le C \end{cases}$$
 (4)

where the fraction allocation X of TE and routing decisions $y^{(-s)}$ from other overlays are considered as *parameters*, and routing decision $y^{(s)}$ is the *variable*. The optimization operation of overlay routing is to compute the optimal value of $y^{(s)}$ for overlay s.

4. N+1-player Non-cooperative Game

In this section, we consider a situation of the hybrid interaction where co-existing overlays and TE have equal status. We model this situation of the hybrid interaction as an n+1-player non-cooperative game, and then propose an algorithm to compute its NE.

4.1 Non-cooperative Game

We define a finite set of players $N + 1 = \{1, 2, \dots, n+1\}$. The first *n* players are overlays and the last player is TE. The strategy of overlay s is an amount allocation matrix of its demands, and the strategy of TE is a fraction allocation matrix of all flows. Thus, the set of strategies for each player is described as follows:

$$\Gamma_{i} = \begin{cases} \begin{cases} y^{(i)} \middle| y^{(i)} \in \mathbf{R}_{+}^{|R^{(i)}| \times \sum_{f \in F_{i}^{[R_{f}^{(i)}]}}, Y \ge 0, L^{T} \le C \\ \forall f \in F_{i}, \sum_{r^{(i)} \in R_{f}^{(i)}} y^{(i,f)}_{r^{(i)}} = w_{f} \end{cases}, i = 1, 2, \cdots, n \\ \begin{cases} X \middle| X \in \mathbf{R}_{+}^{|R| \times \sum_{j \in N, b} |E^{(j)}|}, X \ge 0, L^{T} \le C \\ \forall e^{(j)} \in E^{(j)}, \sum_{r \in R_{e}^{(j)}} x_{re^{(j)}} = 1, j \in N, b \end{cases}, i = n + 1 \end{cases}, j = n + 1 \end{cases}$$
(5)

where \mathbf{R}_{+} denotes the nonnegative set. Furthermore, let U_i denote the payoff function of overlay *i* with $U_i = -g^{(i)}(y^{(i)})$, $i = 1, 2, \dots, n$. Let U_{n+1} denote the payoff function of TE such that $U_{n+1} = -f(X)$. Thus, we define the n+1-player non-cooperative game as $G\langle N+1, \Gamma, U \rangle$, where $\Gamma = \Gamma_1 \times \ldots \times \Gamma_n \times \Gamma_{n+1}$ denotes the set of strategy profiles and $U = U_1 \times \ldots \times U_n \times U_{n+1}$ denotes the set of corresponding utility profiles. We have the following definition of NE: **Definition 1** A feasible strategy profile $(Y^*, X^*) \in \Gamma$, $(Y^*, X^*) = (y^{*(1)}, y^{*(2)}, \dots, y^{*(n)}, X^*)$ is NE if for each overlay $i \in N$ and TE:

$$\forall y'^{(i)} \in \Gamma_i, U_i^* = -g^{(i)}(y^{*(i)}, y^{*(-i)}, X^*) \ge U_i' = -g^{(i)}(y'^{(i)}, y^{*(-i)}, X^*)$$

$$\forall X' \in \Gamma_{n+1}, U_{n+1}^* = -f(Y^*, X^*) \ge U_{n+1}' = -f(Y^*, X')$$
 (6)

Namely, NE describes a situation where no player can improve its own objective by altering its routing strategy unilaterally. NE is a stable state, since all plays do not have inducements to change their strategies.

Theorem 1 In $G(N+1,\Gamma,U)$, NE exists if $g^{(s)}$ and f are continuous, increasing and convex.

Proof: If NE exists, the game should meet the following two conditions [24]: (1) each player's strategy space Γ_i is a nonempty compact convex subnet of a Euclidean space; and (2) the preference relation between U is continuous and quasi-concave on Γ_i . Firstly, as the strategy spaces in $G\langle N+1,\Gamma,U\rangle$ are defined by the capacity of links and the non-negativity constraints $Y \ge 0, X \ge 0, L^T \le C$ with a closed and bounded feasible region, Γ_i is compact. Moreover, all constraints are affine functions and the feasible domain is the intersection of half-spaces and hyperplanes, thus Γ_i is convex. Hence, $G\langle N+1,\Gamma,U\rangle$ meets the first condition. Secondly, as $g^{(s)}$ and f are continuous and convex, the payoff functions U_s and U_{n+1} are continuous and quasi-concave on Γ_i . Hence, $G\langle N+1,\Gamma,U\rangle$ meets the second condition.

In order to compute the NE allocation for overlays and TE, we first define the notation of *best response*. NE is the status where each player adopts its best response.

Definition 2 In $G\langle N+1,\Gamma,U\rangle$, each player's best response to the strategies of other players is the strategy that minimizes its objective function, that is,

$$y^{(i)}(y^{(-i)}, X) = \arg\min g^{(i)}(y^{(i)}, y^{(-i)}, X), i = 1, 2, \cdots, n$$

$$X(Y) = \arg\min f(X, Y), i = n + 1$$
(7)

4.2 Dynamic Best Response

The NE for the above non-cooperative game can be computed by the static or dynamic best response. The static (simultaneous) best response is based on Karush-Kuhn-Tucker (KKT) conditions, in which all routes with non-zero traffic serving the same demand must have the same end-to-end first derivative length [8][14]. The strategies of all players at NE should satisfy the KKT conditions. However, when using the static best response to compute NE, we should assume that each player has the complete knowledge of others. This assumption is too strict because in reality players generally achieve NE through adjusting their strategies continuously. Moreover, when the network topology is complex with many routes, it is very difficult to solve the equation set. Therefore, we use the dynamic best response to compute NE in our work.

When using the dynamic best response to compute NE, players do not know each other at the beginning of the game, and they make their dynamic best responses (i.e., current optimal strategies) based on the current situation. Since players repeatedly interact with each other, they will gradually obtain the knowledge of others and finally have the complete knowledge of others, which then leads to the convergence of NE. Note that the computing of dynamic best response for all players is NP-hard. As genetic algorithm (GA) [25] has demonstrated considerable success in providing good solutions to many complex optimization problems [26], here we apply it to compute the dynamic best response for all players. GA has five key operations: initialization, evaluation, selection, crossover and mutation. To compute the dynamic best response for TE (or overlay *s*), a chromosome in GA can be denoted as *X* (or $y^{(s)}$). We use the following algorithm 1 to compute the dynamic best response for TE:

Alg	orithm 1: Computing Dynamic Best Response
Inp	
_	<i>n</i> : the number of chromosomes;
0	τ : the tolerable error;
Ċ	α, M_0 : parameter $\alpha, M_0 \in (0,1)$;
j	p_c, p_m : the probability of crossover, mutation;
Ou	tput:
	X_{best} : the best chromosome which can be found;
1.	$f_{best} \leftarrow \infty; f_1 \leftarrow 0;$
	// Initialization: initialize some chromosomes at the beginning
2.	Initialize <i>m</i> feasible chromosomes X_1, X_2, \dots, X_m ;
3.	while $ f_1 - f_{best} < \sigma$ do
4.	$M \leftarrow M_0; f_i \leftarrow f(X_i), i = 1, 2, \cdots, m;$
5.	Order X_1, X_2, \dots, X_m by ascending f_1, f_2, \dots, f_m ;
6.	if $f_1 < f_{best}$ then
7.	$X_{hest} \leftarrow X_1; f_{hest} \leftarrow f_1;$
	// Evaluation: evaluate the fitness of each chromosome by rank-based function
8.	$fitness_i \leftarrow \alpha(1-\alpha)^{i-1}, i=1,2,\cdots,m;$
	// Selection: select the chromosomes by spinning the roulette wheel
9.	$\rho_i \leftarrow \sum_{j=1}^{i} fitness_j, i = 1, 2, \cdots, m;$
10.	for $i = 1:1:m$ do
11.	if $random(0, \rho_m) \in (\rho_{j-1}, \rho_j)$ then
12.	$X_i \leftarrow X_j;$
	// Crossover: update the selected chromosomes by crossover operation
13.	$\Lambda_c \leftarrow \emptyset; j \leftarrow 1;$
14.	for $i = 1:1:m$ do
15.	if $random(0,1) < p_c$ then
16.	$X'_i \leftarrow X_i; \Lambda_c(j) \leftarrow X'_i; j++;$
17.	for $k = 1:2: \text{length}(\Lambda_c)$ do
18.	$X'_i \leftarrow \Lambda_c(k); X'_j \leftarrow \Lambda_c(k+1);$
19.	do
20.	$\beta \leftarrow \operatorname{random}(0,1);$
21.	$X_i \leftarrow \beta \cdot X'_i + (1 - \beta) \cdot X'_j;$
22.	$X_{j} \leftarrow (1-\beta) \cdot X_{i}' + \beta \cdot X_{j}';$
23.	until $X_i \in \Gamma_{n+1}, X_i \in \Gamma_{n+1}$

	// Mutation: update the selected chromosomes by mutation operation
24.	$\Lambda_m \leftarrow \emptyset; j \leftarrow 1;$
25.	for $i = 1:1:m$ do
26.	if random $(0,1) < p_m$ then
27.	$X'_i \leftarrow X_i; \Lambda_m(j) \leftarrow X'_i; j++;$
28.	for $k = 1:1: \text{length}(\Lambda_m)$ do
29.	$X'_i \leftarrow \Lambda_m(k);$
30.	$d_{ij} \leftarrow \operatorname{random}(-1,1); d \leftarrow (d_{ij}); i = 1, 2, \cdots, \left R \right , j = 1, 2, \cdots, \sum_{i \in N, b} \left E^{(i)} \right ;$
31.	do
32.	$X_i \leftarrow X'_i + M \cdot d;$
33.	if $X_i \notin \Gamma_{n+1}$ then
34.	$M \leftarrow \operatorname{random}(0, M);$
35.	until $X_i \in \Gamma_{n+1}$
36.	return X _{best}

Similarly, we can use algorithm 1 to compute the dynamic best response for each overlay *s* by replacing $X_i, X_{best}, f_i, f_{best}$ with $y_i^{(s)}, y_{best}^{(s)}, g_i^{(s)}, g_{best}^{(s)}$.

In order to compute NE, we first give TE and overlay networks an initial allocation, which is an arbitrary feasible allocation of X, Y. Then, TE and overlays take turns to use algorithm 1 to compute their dynamic best responses until they reach NE. We stipulate that a player alters its strategy only when its performance can be improved, otherwise, it keeps its strategy unchanged. The algorithm 2 of computing TE is presented as follows:

Algorithm 2: Computing NE		
Input:		
X(0), Y(0): initial allocations;		
Output:		
(X^*, Y^*) : the results for NE;		
1. $t \leftarrow 1$;		
2. do		
3. TE use algorithm 1 to compute $X_{best}(t)$;		
4. Overlay 1 use algorithm 1 to compute $y_{best}^{(1)}(t)$;		
5. Overlay 2 use algorithm 1 to compute $y_{best}^{(2)}(t)$;		
6		
7. Overlay <i>n</i> use algorithm 1 to compute $y_{best}^{(n)}(t)$;		
8. $t + +;$		
9. until $X_{best}(t) = X_{best}(t-1), Y_{best}(t) = Y_{best}(t-1)$		
10. $(X^*, Y^*) \leftarrow (X_{best}(t), Y_{best}(t));$		
11. return (X^*, Y^*)		

4.3 Example

To illustrate how to apply the above algorithms, we use an example network in Fig. 2 (a). The physical network is a 9-node directed graph. There are two co-existing overlays deployed upon the underlay network. We assume each overlay has one single source-sink pair and the overlay flow has 1Mbps traffic demand. In overlay 1, the flow is from $A^{(1)}$ to $D^{(1)}$, which has two overlay paths $A^{(1)} - C^{(1)} - D^{(1)}$ and $A^{(1)} - F^{(1)} - D^{(1)}$. The routing strategy for overlay 1 is $y^{(1)} = \left(y_{r_1}^{(1,1)}, y_{r_2}^{(1,1)}\right)^T$ such that $y_{r_1}^{(1,1)} + y_{r_2}^{(1,1)} = 1$, which means the sum of traffic rates over all paths is equal to the demand of the flow. In overlay 2, the flow is from $G^{(2)}$ to $I^{(2)}$, which has three overlay paths $G^{(2)} - E^{(2)} - I^{(2)}$, $G^{(2)} - F^{(2)} - I^{(2)}$ and $G^{(2)} - H^{(2)} - I^{(2)}$. The routing strategy for overlay 2 is $y^{(2)} = \left(y_{r_1}^{(2,1)}, y_{r_2}^{(2,1)}, y_{r_3}^{(2,1)}\right)^T$ such that $y_{r_1}^{(2,1)} + y_{r_2}^{(2,1)} + y_{r_3}^{(2,1)} = 1$.

Fig. 2 (b) lists the set of physical routes to which each overlay link maps. Traffic on each overlay link is interpreted by TE as a flow between two neighbor overlay nodes, e.g., traffic on overlay link $A^{(1)} - C^{(1)}$ is interpreted by TE as the flow from A to C. Besides, there is 1Mbps background demand between every neighbor overlay nodes. Thus, there are ten flows in the physical network. The routing strategy for TE is denoted by matrix $X = (x_{ij})_{14\times10}$ such that $x_{22} + x_{23} = 1$, $x_{34} + x_{35} = 1$, $x_{68} + x_{69} = 1$ and $x_{8,11} + x_{8,12} = 1$ since the sum of fractions allocated to all possible paths is equal to 1. $x_{11}, x_{46}, x_{57}, x_{7,10}, x_{9,13}$ and $x_{10,14}$ are equal to 1, because there is only one path for these flows. Here, we set both $c_e(l_e)$ and $d_e(l_e) = l_e$.

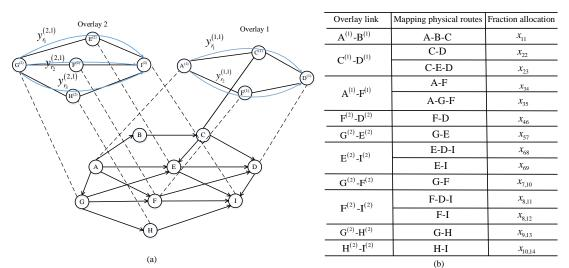


Fig. 2. (a) An physical network with two co-existing overlays, in which overlay 1's routing strategy is $y^{(1)} = \left(y_{r_1}^{(1,1)}, y_{r_2}^{(1,1)}\right)^T$ and overlay 2's routing strategy $y^{(2)} = \left(y_{r_1}^{(2,1)}, y_{r_2}^{(2,1)}, y_{r_3}^{(2,1)}\right)^T$. (b) The set of physical routes to which each overlay link maps

At each iteration, TE and co-existing overlays use algorithm 1 to compute their dynamic best responses. For TE and two overlays, the chromosomes are X, $y^{(1)}$ and $y^{(2)}$ respectively

and 50 feasible chromosomes are initialized at the beginning. Algorithm 1 is a local heuristic search. Its search curve first drops very fast, then drops slowly and finally becomes stationary, where x-axis represents the number of iterations and y-axis represents the cost for TE or overlays. After several iterations, TE and two overlays reach the NE, in which we have $y^{*(1)} = (0.356, 0.644)$, $y^{*(2)} = (0.385, 0.033, 0.582)$ and X^* : $x_{22} = 0.753$, $x_{23} = 0.247$, $x_{34} = 0.874$, $x_{35} = 0.124$, $x_{68} = 0.253$, $x_{69} = 0.747$, $x_{8,11} = 0$, $x_{8,12} = 1$.

5. 1-leader-n-follower Stackelberg-Nash Game

In this section, we consider another situation of the hybrid interaction where TE has higher status than all overlays. We adopt a 1-leader-n-follower Stackelberg-Nash game [25] to model this situation, where TE is the leader and all overlays are followers. TE has the complete knowledge of all overlays, such as objective functions, topologies and demands.

5.1 Stackelberg-Nash Equilibrium

In the Stackelberg-Nash game, TE plays its optimal routing strategy first, then all overlays react optimally. All overlays' strategies depend on TE's strategy. Let Y(X) denote the strategy set of all overlays dependent on strategy $X \in \Gamma_{n+1}$ of TE, which can be represented by $Y(X) = \{Y | Y \in \Gamma_1 \times \Gamma_2 \times \cdots \times \Gamma_n\}$. Then, the optimization problem of the 1-leader-n-follower Stackelberg-Nash game can be described as:

min
$$f(X, Y(X))$$

s.t. $X \in \Gamma_{n+1}$
where $y^{(1)}, y^{(2)}, \dots, y^{(n)}$ solves . (8)
min $g^{(s)}(y^{(s)}, y^{(-s)}, X)$
s.t. $y^{(s)} \in \Gamma_s, s = 1, 2, \dots, n$

This optimization problem is classified as Bilevel Programming (BP) problem [27]. In this Stackelberg-Nash game, all overlays are of equal status. For all overlays, the best solution is the NE among them, which is defined by $Y^*(X) = (y^{*(1)}, y^{*(2)}, \dots, y^{*(n)}) \in Y(X)$ with respect to X. Then, we have the following definition of SNE for the 1-leader-n-follower Stackelberg-Nash game.

Definition 2 A feasible strategy profile $(Y^*(X^*), X^*) \in \Gamma$, $(Y^*(X^*), X^*) = (y^{*(1)}, y^{*(2)}, \dots, y^{*(n)}, X^*)$ is SNE if and only if

$$\forall X' \in \Gamma_{n+1}, Y^*(X') = (y'^{(1)}, y'^{(2)}, \cdots, y'^{(n)}) U_{n+1}^* = -f(X^*, Y^*(X^*)) \ge U'_{n+1} = -f(X', Y^*(X')).$$
(9)

According to this definition, SNE prescribes an optimal strategy for TE, if TE plays first and then all overlays react optimally. We can easily prove that the cost at SNE is at least as good as that at NE for TE.

Theorem 2 In $G(N+1,\Gamma,U)$, the cost at SNE is at least as good as that at NE for TE.

Proof: Let $(\overline{Y}, \overline{X})$ be the NE and $(Y^*(X^*), X^*)$ be the SNE. If TE first choose \overline{X} as the leader, $Y^*(\overline{X}) = \overline{Y}$ holds for all overlays. Thus, we have $\overline{U}_{n+1} = -f(\overline{X}, \overline{Y}) = -f(\overline{X}, Y^*(\overline{X}))$. By the definition of SNE, we have $\overline{U}_{n+1} = -f(\overline{X}, Y^*(\overline{X})) \le U_{n+1}^* = -f(X^*, Y^*(\overline{X}^*))$.

5.2 Algorithm for Solving Stackelberg-Nash Equilibrium

For the BP problem describled in (8), we also use GA to search the optimal strategy for TE. The following algorithm 3 is proposed to compute SNE:

Algorithm 3: Computing SNE
Input:
$m, \sigma, \alpha, M_0, p_c, p_m$: same as algorithm 1;
Output:
$(X^*, Y^*(X^*))$: the results for SNE;
1. $f_{best} \leftarrow \infty; f_1 \leftarrow 0;$
2. Initialization: initialize <i>m</i> feasible chromosomes X_1, X_2, \dots, X_m ;
3. while $\left f_1 - f_{best}\right < \sigma$ do
4. for $i = 1:1:m$ do
5. Compute NE among all overlays dependent on each chromosome X_i
by algorithm 2 except step 3;
6. $Y^*(X_i) \leftarrow \text{NE};$
7. $M \leftarrow M_0; f_i \leftarrow f(X_i, Y^*(X_i)), i = 1, 2, \cdots, m;$
8. Evaluation, Selection, Crossover and Mutation: same as step 5-35 in
algorithm 1;
9. $(X^*, Y^*(X^*)) \leftarrow (X_{best}, Y^*(X_{best}));$
10. return $(X^*, Y^*(X^*))$

6. Coalition Game

It has been pointed out that NE and SNE in the non-cooperative game are usually inefficient [14]. Thus, in order to improve the performance of overlays and TE at NE and SNE, we propose a cooperative coalition mechanism and a cost allocation scheme by applying the concepts of core and Shapley value to determine the share of cost taken by each player.

6.1 Coalition Game

A coalition game [13] is denoted by $\langle \mathbf{C}, v \rangle$, where $\mathbf{C} \subseteq N + 1$ is the coalition representing the set of cooperative players in the same group and $v(\cdot)$ is the coalitional function, i.e., $v(\mathbf{C})$ is the objective cost for the coalition $\mathbf{C} \cdot \mathbf{C} = N + 1$ is called the grand coalition. There may be multiple coalitions and the set of all coalitions can be denoted as the coalitional structure $\Phi = \left\{ \mathbf{C}_{1}, \mathbf{C}_{2}, \dots, \mathbf{C}_{|\Phi|} \right\} \text{ such that } N + 1 = \bigcup_{i=1}^{|\Phi|} \mathbf{C}_{i}, \ \mathbf{C}_{i} \cap \mathbf{C}_{j} = \emptyset \text{ and } \mathbf{C}_{i} \subseteq \Phi \text{ . For each coalition}$ C, the strategy is the union set of strategies of the players in this coalition and the objective

function is to minimize the cost of this coalition, which can be written as:

$$v(\mathbf{C}) = \min \sum_{i \in \mathbf{C}} \tau_i$$

s.t.
$$\begin{cases} \tau_i = \begin{cases} g^{(i)}(y^{(i)}, y^{(-i)}), i = 1, 2, \cdots, n \\ \lambda f(X), i = n + 1 \end{cases}$$

 $y^{(i)} \in \Gamma_i, X \in \Gamma_{n+1} \end{cases}$ (10)

where λ is the *equivalent weight*, i.e., 1 unit congestion equals to λ units delay cost. The value of λ is dependent on the negotiation results of TE and overlays or other external factors. Thus, the interaction between coalitions is a non-cooperative game and will end up with NE after several iterations, in which each coalition is regarded as a player. Likewise, we use algorithm 2 to compute NE for the interaction between coalitions.

6.1.1 Core Solution

We define the *core* among cooperative players in coalition C as:

$$core = \left\{ z \middle| \forall S \subseteq \mathbf{C}, \sum_{i \in \mathbf{C}} z_i = v(\mathbf{C}), \sum_{i \in S} z_i \le v(S) \right\},$$
(11)

where $z = (z_i, i \in S)$, and z_i is the assigned cost for player *i* in coalition **C**. The core is a set of cost shares, which guarantees that no player leaves the coalition **C** to form subcoalition $S \subseteq \mathbf{C}$. Namely, the summation of assigned costs by coalition **C** is always less than or equal to that of assigned costs by any subcoalition *S* (i.e., $\sum_{i \in S} z_i \le v(S)$). Thus, the core solution can make the coalition stabilized.

6.1.2 Shapley Value

We now apply the concept of Shapley value to assign fair cost shares to each player in coalition C. The Shapley value of player *i* in coalition C can be obtained as follows:

$$\varphi_{i}(v) = \sum_{S \subseteq \mathbb{C} \setminus \{i\}} \frac{|S|! (|\mathbb{C}| - |S| - 1)!}{|\mathbb{C}|!} (v(S \cup \{i\}) - v(S)).$$
(12)

The Shapley value $\varphi_i(v)$ determines the cost to be shared by player *i*, and it is obtained by evaluating the contribution of each player *i* in reducing the cost of the coalition. The Shapley value enables the cooperative players in coalition **C** to share cost because of the following properties.

Efficiency: Since $\sum_{i \in \mathbb{C}} \varphi_i(v) = v(\mathbb{C})$, the summation of costs of all cooperative players is minimized.

Symmetry: For two arbitrary player $i, j \in \mathbb{C}$, if $v(S \cup \{i\}) = v(S \cup \{j\})$ holds for all the subcoalition $S \subseteq \mathbb{C}$ without these two players, then $\varphi_i(v) = \varphi_i(v)$. That is, when players *i*

and j have the same contribution to the coalition, the cost shares of the players i and j are equal.

Dummy: For a player *i*, if $v(S) = v(S \cup \{i\})$ holds for all the subcoalition $S \subseteq \mathbb{C}$ without player *i*, then $\varphi_i(v) = 0$. That is, if player *i* does not contribute to the total cost of the coalition (e.g., overlay *i* has no traffic in the network), then cost share of this player is zero.

Additivity: If v and v' are the coalitional functions, then $\varphi(v+v') = \varphi(v'+v) = \varphi(v) + \varphi(v')$.

By using the Shapley value, the individual efficiency and fairness can be achieved. Specifically, the cost shared by the cooperative player is less than or equal to the cost of the non-cooperative player ($\varphi_i(v) \le v(\{i\})$). Moreover, the Shapley value is unique.

6.2 Coalition Formation

We assume that all players are rational and self-interested to minimize their own costs by forming a coalition. The coalition formation process can be described as a non-cooperative game. The set of players consisting all overlays and TE is $\{N+1\}$. In the game, each player has to decide whether or not to form a coalition with other players. The cooperation between player *i* and player *j* can be denoted by a binary variable q_{ij} , where $q_{ij} = 1$ if they cooperate and $q_{ij} = 0$ otherwise. The strategy of player *i* is $q_i = (q_{i1}, q_{i2}, \dots, q_{i,n+1})$. Thus, we rewrite the strategies of all players *Q* as $Q = (q_1, q_2, \dots, q_{n+1})$, $q_{ij} = q_{ji}$, $i, j = 1, 2, \dots, n+1$. The feasible set of strategies for each player is described as follows:

$$\Omega_{i} = \left\{ q_{i} \middle| \begin{array}{l} q_{ij} \in \{0,1\}, j \in N+1 \\ q_{ij} = \left\{ 1, \text{ if } i, j \in \mathbf{C}, \forall \mathbf{C} \\ 0, \text{ if } i \notin \mathbf{C} \text{ or } j \notin \mathbf{C}, \forall \mathbf{C} \end{array} \right\}.$$
(13)

The NE $Q^* = (q_1^*, q_2^*, \dots, q_{n+1}^*)$ for the coalition formation game can be defined as:

$$\forall i \in N + 1, q'_i \in \Omega_i, \varphi_i(q^*_i, q^*_{-i}) \le \varphi_i(q'_i, q^*_{-i}).$$
(14)

The NE of the coalition formation game can be obtained by the dynamic best response. The player makes a decision on how to form coalition with others, who are willing to form coalition, iteratively. In each iteration, the player evaluates the new strategy, and then switches to the new strategy in order to achieve the least cost. The algorithm of computing NE for the coalition formation game is presented as follows:

Input:	
Q(0): initial coalition sta	atus;
Output:	
Q^* : the results for NE;	

2. do 3. Overlay 1 switches $q_1(t)$ to achieve the least cost; 4. Overlay 2 switches $q_2(t)$ to achieve the least cost; 5. TE switches $q_{n+1}(t)$ to achieve the least cost; 6. 7. t + +;8. **until** Q(t) = Q(t-1)9. $Q^* \leftarrow Q(t);$ 10. return Q^*

7. Performance Evaluation

In this section, we conduct simulations to evaluate the performance of two situations of the hybrid interaction, and compare them with the performance in coalition game.

7.1 Simulation Setup

Our simulation adopts a 50-node physical network of a single ISP, which comprises one central region and three marginal regions. There are three overlays deployed by the SPs above this physical network. The physical and overlay network structures are shown in Fig. 3. In each of the three overlays, there is one source-sink pair and the traffic demand is equal to 1Mbps. The source and destination nodes for overlay 1 are 48 and 22, for overlay 2 are 5 and 48, and for overlay 3 are 5 and 25. Moreover, there is 1Mbps background demand between every neighbor overlay nodes. Traffic split over multiple paths for TE and overlay can be implemented by means of MPLS [28]. We set the capacity of central links as 3Mbps and the capacity of marginal links as 7Mbps, so that we can simulate the situation where overlays compete for the limited common link bandwidth.

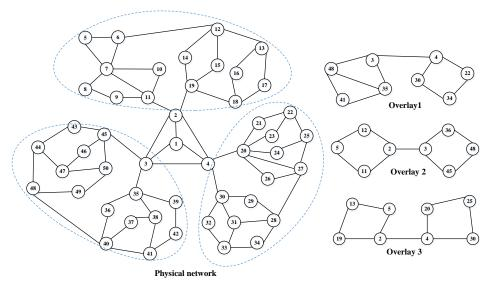


Fig. 3. Physical network with three co-existing overlay networks

The delay function $d_e(l_e)$ and congestion function $o_e(l_e)$ for a physical link are chosen as follows. First, the link delay function is set as $d_e(l_e) = 1/(c_e - l_e) + p$, where the queuing delay is approximated by the M/M/1 model $1/(c_e - l_e)$ and the propagation delay is equal to a constant value p. We set the value p as one in our simulation. Here, the link delay function is continuous, increasing and convex. Second, the link congestion $o_e(l_e)$ is modeled as a piecewise linear, increasing and convex function, which is described as follows [6]:

$$o_{e}(l_{e}) = \begin{cases} l_{e} & 0 \leq l_{e}/c_{e} < 1/3 \\ 3l_{e} - 2/3c_{e} & 1/3 \leq l_{e}/c_{e} < 2/3 \\ 10l_{e} - 16/3c_{e} & 2/3 \leq l_{e}/c_{e} < 9/10 \\ 70l_{e} - 178/3c_{e} & 9/10 \leq l_{e}/c_{e} < 1 \\ 500l_{e} - 1468/3c_{e} & 1 \leq l_{e}/c_{e} < 11/10 \\ 5000l_{e} - 16318/3c_{e} & 11/10 \leq l_{e}/c_{e} < \infty \end{cases}$$
(15)

Besides, we set the parameters in the algorithm 1 as follows, which is used to compute the optimal strategy for players in each iteration. The number of chromosomes m is set as 50, the tolerable error σ is set as 0.001, the parameter α is set as 0.5, the parameter M_0 is set as 0.1, the probability of crossover p_c is set as 0.8 and the probability of mutation p_m is set as 0.5. We conduct simulations based on different parameters and fix the parameters with the best performance in term of computational speed. Note that the setting of parameters will not affect the optimal results but only the calculation time of the algorithm.

7.2 Simulation Results

Our simulation results demonstrate the efficiency loss caused by the hybrid interaction in the network, as well as the variation of routing decisions during the interaction process.

7.2.1 Nash Equilibrium

We start to evaluate the performance of NE, where overlays and TE have equal status. In the simulation, the sequence of interactions executed is TE-overlay1-overlay2-overlay3. In the beginning, there are only background demands in the underlay network for TE and then overlay 1, 2, 3 start to transfer their data in turn. At each iteration, each player applies algorithm 1 to optimize its strategy. In order to reduce the iteration time of the algorithm, we set some initial chromosomes such that TE adopts the shortest route, and set others as arbitrary feasible allocation for TE.

Fig. 4 and **Fig. 5** shows the congestion cost for TE and delay cost for three overlays in the iteration process. We observe that a gradual increase of congestion cost and delay cost at the beginning, since overlay 1, 2, 3 start to transfer their data and the traffic in the network increases. Then, we observe some oscillations in the middle of figures, which are caused by the interactions among overlays and TE. Finally, the oscillations subside and come to a stable state, which is NE and the results of NE are: f = 126.2054, $g^{(1)} = 11.6089$, $g^{(2)} = 11.2442$, $g^{(3)} = 11.2983$. The simulation results demonstrate how the hybrid interaction among overlays and TE converges to a stable NE. Note that, in general, the results may vary due to the multiplicity of NE. Nevertheless, the convergence can be attained after certain iterations,

which leads to a stable NE. Assume that TE and all overlays are aware of each other's information, such as topology, demand and the objective function, so they can compute their strategies at NE off-line before the game start, and then directly execute their strategies at NE at the beginning of the game to avoid the network oscillation in the interaction process.

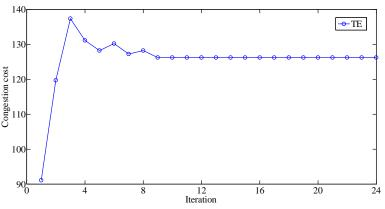


Fig. 4. Congestion cost for TE in the iteration process

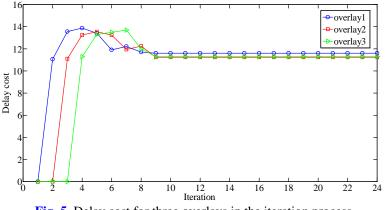


Fig. 5. Delay cost for three overlays in the iteration process

7.2.2 Stackelberg-Nash Equilibrium

We then conduct the simulation to compare the performance of SNE with NE. In this simulation, TE executes its optimal strategy first and then overlays react optimally. In order to reduce the search time of algorithm 2, we use the results of NE from the previous simulation as initial chromosomes to search SNE for TE. We choose the strategy with minimum congestion cost to be found as the optimal SNE strategy for TE, since TE will be sure to choose this this strategy to obtain the optimal performance. Finally, we obtain the results of SNE that are: f = 126.1532, $g^{(1)} = 11.8404$, $g^{(2)} = 11.2394$, $g^{(3)} = 11.0585$. The simulation results demonstrate that TE can obtain less congestion cost at SNE than at NE when playing first. Fig. 6 shows the interaction process of overlays after TE executes the SNE strategy. We observe that the interaction among overlays converge to a stable NE state after several iterations.

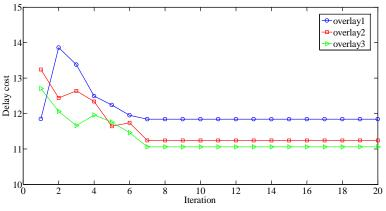


Fig. 6. Delay cost for three overlays when TE plays SNE strategy

7.2.3 Coalition Cooperation

In this simulation, we evaluate the performance of three overlays (denoted by OR1, OR2 and OR3) and TE with $\lambda = 1$ by coalition cooperation. Table 1 shows the Shapley value obtained by each player with different coalition formations. There are totally 15 coalition structures. We can apply algorithm 4 to reach the stable coalition. We observe that the stable coalition structure is Φ_{12}^* , where TE, overlay 1 and overlay 3 cooperate, and overlay 2 is separate. Φ_{12}^* is stable since all players have no better choice than staying in their current coalitions. Note that Φ_1 is the situation of n+1-player non-cooperative game. Φ_{15} is the situation of global optimal routing, which achieves the least total cost of all players. However, if TE is concerned about its own cost, it will leave Φ_{15} and go to Φ_{14} . And then, overlays take turns to reconsider their strategies. The convergence path of coalition formation is $\Phi_{15} \rightarrow \Phi_{14} \rightarrow \Phi_{10} \rightarrow \Phi_{11} \rightarrow \Phi_{12}^*$. Therefore, Φ_{12}^* is the stable coalition structure for three overlays and TE.

Coalition structure	The Shapley Value			
	TE	OR1	OR2	OR3
$\Phi_1 = \{\{\text{TE}\}, \{\text{OR1}\}, \{\text{OR2}\}, \{\text{OR3}\}\}$	126.2054	11.6089	11.2442	11.2983
$\Phi_2 = \{\{\text{TE,OR1}\}, \{\text{OR2}\}, \{\text{OR3}\}\}$	125.2191	10.6226	11.1827	11.1705
$\Phi_3 = \{\{\text{TE,OR1}\}, \{\text{OR2,OR3}\}\}$	124.6511	10.944	11.2185	11.2062
$\Phi_4 = \{\{\text{TE,OR2}\}, \{\text{OR1}\}, \{\text{OR3}\}\}$	125.7572	11.5884	10.796	11.3351
$\Phi_5 = \{\{\text{TE,OR2}\}, \{\text{OR1,OR3}\}\}$	125.0102	11.6381	11.0724	11.3847
$\Phi_6 = \{\{\text{TE,OR3}\}, \{\text{OR1}\}, \{\text{OR2}\}\}$	125.8066	11.5962	11.1864	10.8995
$\Phi_7 = \{\{\text{TE,OR3}\}, \{\text{OR1,OR2}\}\}$	125.1411	11.5058	11.0959	11.1833
$\Phi_8 = \{\{OR1, OR2\}, \{TE\}, \{OR3\}\}$	125.2908	11.5721	11.2074	11.333
$\Phi_9 = \{\{OR1, OR3\}, \{TE\}, \{OR2\}\}$	125.13	11.5767	11.1922	11.266
$\Phi_{10} = \{ \{ OR2, OR3 \}, \{ TE \}, \{ OR1 \} \}$	125.2707	11.5635	11.2002	11.2543

Table 1. Cost Allocation based on the Shapley value

$\Phi_{11} = \{\{\text{TE,OR1,OR2}\}, \{\text{OR3}\}\}$	125.0268	10.8417	11.0151	11.1728
$\Phi_{12}^* = \{\{\text{TE,OR1,OR3}\}, \{\text{OR2}\}\}$	124.8559*	10.626*	11.1823 *	10.9029 *
$\Phi_{13} = \{\{\text{TE,OR2,OR3}\}, \{\text{OR1}\}\}$	125.5609	11.5516	10.9544	11.0579
$\Phi_{14} = \{ \{ OR1, OR2, OR3 \}, \{ TE \} \}$	124.2889	11.6234	11.2469	11.3056
$\Phi_{15} = \{ \{ \text{TE,OR1,OR2,OR3} \} \}$	124.6839	10.7464	11.0749	10.9627

7.2.4 Performance Comparison

In the end, we compare the performance of NE, SNE, friendly preemptive strategy [17], Nash bargaining solution (NBS) [6], and coalition cooperation. Fig. 7 shows the cost obtained by TE and three overlays under five different schemes. We can see that TE and all overlays can obtain better performance by NBS and coalition cooperation than the other three schemes. However, the performance of NBS is not stable, since it does not take into account that the players may form a coalition. The performance of our coalition cooperation scheme is stable. In addition, friendly preemptive strategy is effective to increase the stability of the network, but its performance is always not Pareto optimal. Thus, in multiple overlay environments, our proposed coalition cooperation scheme based on Shapley value will provide a stable, efficient and fair solution for both ISP and SPs to obtain better performance.

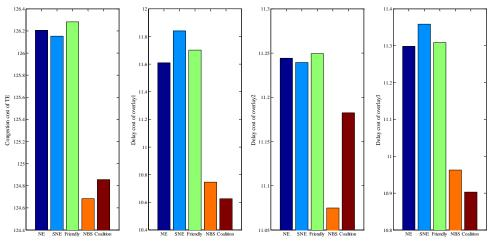


Fig. 7. Performance comparison in normal traffic network environments

In the previous simulation, we assume that all users are legitimate users, and the traffic they generate is normal. However, malicious traffic attacks are very common in real networks. Thus, we conduct a simulation to observe the effect of malicious traffic on the performance of TE and overlay networks. We use the same network structures as the previous simulation, from which we choose two source-sink pairs to simulate the malicious traffic. We set the demand of malicious traffic to be equal to 3Mbps. **Fig. 8** shows the cost obtained by TE and three overlays under the different schemes. We can see that the costs of TE and three overlays under all schemes are increased by the malicious traffic, since the malicious traffic takes up the network resources, which damages the performance of TE and overlays. Although our coalition cooperation scheme still outperforms other schemes, it is also difficult for our scheme to improve the performance of TE and overlays when the network is heavily burdened by malicious traffic, since the network resources will not be able to satisfy the traffic demands

of users. Thus, network security caused by malicious traffic attack is a serious issue, some recent studies have focused on the direction of malicious traffic filtration, e.g., researchers in [29] and [30] proposed a distributed edge-to-edge filtration model, which can precisely detect and filters malicious traffic. With the help of these related works, the impact of malicious traffic on the performance of TE and overlays may be eliminated.

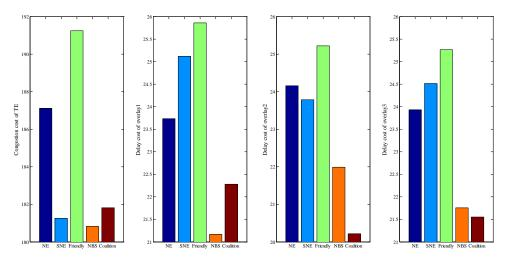


Fig. 8. Performance comparison in malicious traffic network environments

8. Conclusion

This paper focuses on the scenario where multiple co-existing overlays are deployed above a physical network. We consider two situations of the hybrid interaction, and model them as an n+1-player non-cooperative game and a 1-leader-n-follower Stackelberg-Nash game, respectively. However, the results for overlays and TE at NE and SNE are inefficient. In order to improve the performance of NE and SNE, we propose a cooperative coalition game based on Shapley value. We observe that the performance of all overlays and TE is significantly improved by the stabilized coalition game. Thus, for ISP and SPs, they can apply proposed coalition cooperation scheme to obtain better performance when operating the networks. However, the delay and congestion cost is inherent non-transferable, the Shapley value needs external coordination, therefore, the approach to reduce negotiation costs and to specify equivalent weight λ is worthy of future study.

References

- D. Andersen, H. Balakrishnan, F. Kaashoek, R. Morris, "Resilient overlay networks," in *Proc. of* 18th ACM Symposium on Operating Systems Principles (SOSP), pp.131-145, October 21-24, 2001. <u>Article (CrossRef Link)</u>
- [2] M. Klymash, M. Kyryk, N. Pleskanka and V. Yanyshyn, "Data Buffering Multilevel Model at a Multiservice Traffic Service Node," *Smart Computing Review*, vol.4, no.4, pp. 294-306, August 2014. <u>Article (CrossRef Link)</u>
- [3] Y. Liu, H. Zhang, W. Gong, and D. Towsley, "On the interaction between overlay routing and underlay routing," in *Proc. of 24th Annual Joint Conference of the IEEE Computer and Communications Societies (INFOCOM)*, pp. 2543-2553, March 13-17, 2005. <u>Article (CrossRef Link)</u>

- [4] C. Wang, N. Wang, M. Howarth, G. Pavlou, "On the interactions between non-cooperative P2P overlay and traffic engineering behaviors," in *Proc. of 53th IEEE Global Telecommunications Conference (GLOBECOM)*, pp. 1-6, December 6-10, 2010. <u>Article (CrossRef Link)</u>
- [5] J. Gong, J. Liao, J. Wang, Q. Qi, L. Zhang, "Reducing the oscillations between overlay routing and traffic engineering by repeated game theory," in *Proc. of 19th Asia-Pacific Conference on Communications(APCC)*, pp.591-596, August 29-31, 2013. <u>Article (CrossRef Link)</u>
- [6] W. Jiang, R. Zhang, J. Rexford, M. Chiang, "Cooperative content distribution and traffic engineering in an ISP network," ACM SIGMETRICS Performance Evaluation Review, vol.37, no.1, pp.239-250, 2009. <u>Article (CrossRef Link)</u>
- [7] J. Xiao, R. Boutaba, "Reconciling the overlay and underlay tussle," *IEEE/ACM Transactions on Networking (TON)*, vol.22, no.5, pp.1489-1502, 2014. <u>Article (CrossRef Link)</u>
- [8] W. Jiang, D. M. Chiu, and J. C. S. Lui, "On the interaction of multiple overlay routing," *Performance Evaluation*, pp. 229-246, October 2005. <u>Article (CrossRef Link)</u>
- [9] R. Keralapura, C. N. Chuah, N. Taft, G. Iannaccone, "Race conditions in coexisting overlay networks," *IEEE/ACM Transactions on Networking (TON)*, vol.16, no.1, pp.1-14, 2008. <u>Article (CrossRef Link)</u>
- [10] Z. Cui, J. Liao, J. Wang, Q. Qi, J. Wang, "Cooperative overlay routing in a multiple overlay environment," in *Proc. of IEEE International Conference on Communications (ICC)*, pp.3100-3105, 2014. <u>Article (CrossRef Link)</u>
- [11] J. Wang, J. Liao, T. Li, J. Wang, "On the collaborations of multiple selfish overlays using multi-path resources," *Peer-to-Peer Networking and Applications*, vol.8, no.2, pp.203-215, 2014. <u>Article (CrossRef Link)</u>
- [12] P. Yang, L. Xu, "An ISP-friendly inter-overlay coordination framework for multiple coexisting P2P systems," *Peer-to-Peer Networking and Applications*, vol.7, no.4, pp.396-409, 2014. <u>Article (CrossRef Link)</u>
- [13] M. Osborne, A. Rubinstein, A course in game theory. MIT press, 1994.
- [14] T. Roughgarden and E. Tardos, "How bad is selfish routing?," *Journal of the ACM*, vol.49, no.2, pp.236-259, 2002. <u>Article (CrossRef Link)</u>
- [15] C. Wu, B. Li, Z. Li, "Dynamic bandwidth auctions in multioverlay P2P streaming with network coding," *IEEE Transactions on Parallel and Distributed Systems*, vol.19, no.6, pp.806-820, 2008. <u>Article (CrossRef Link)</u>
- [16] R. T. B. Ma, V. Misra, "Congestion and its role in the network equilibrium," *IEEE Journal on Selected Areas in Communications*, vol.30, no.11, pp.2180-2189, 2012. <u>Article (CrossRef Link)</u>
- [17] S. Seetharaman, V. Hilt, M. Hofmann, M. Ammar, "Preemptive strategies to improve routing performance of native and overlay layers," in *Proc. of 26th Annual Joint Conference of the IEEE Computer and Communications Societies (INFOCOM)*, pp. 463-471, May 6-12, 2007. Article (CrossRef Link)
- [18] M. Kwon, S. Fahmy, "Synergy: an overlay internetworking architecture and its implementation," *Journal of Communications and Networks*, vol.12, no.2, pp.181-190, 2010. <u>Article (CrossRef Link)</u>
- [19] S. Seetharaman, M. Ammar, "On the interaction between dynamic routing in the native and overlay layers," in *Proc. of 25th Annual Joint Conference of the IEEE Computer and Communications Societies (INFOCOM)*, pp.1-12, Apr.23-29, 2006. <u>Article (CrossRef Link)</u>
- [20] R. Cohen, D. Raz, "Cost-effective resource allocation of overlay routing relay nodes," *IEEE/ACM Transactions on Networking (TON)*, vol.22, no.2, pp.636-646, 2014. <u>Article (CrossRef Link)</u>
- [21] R. T. B. Ma, D. M. Chiu, J. C. S. Lui, V. Misra, D. Rubenstein, "Internet economics: the use of Shapley value for ISP settlement," *IEEE/ACM Transactions on Networking (TON)*, vol.18, no.3, pp.775-787, 2010. <u>Article (CrossRef Link)</u>
- [22] D. Niyato, P. Wang, E. Hossain, W. Saad, Z. Han, "Game theoretic modeling of cooperation among service providers in mobile cloud computing environments," in *Proc. of IEEE Wireless Communications and Networking Conference (WCNC)*, pp.3128-3133, Apr.1-4, 2012. Article (CrossRef Link)

- [23] V. Misra, S. Ioannidis, A. Chaintreau, L. Massouli, "Incentivizing peer-assisted services: a fluid Shapley value approach," in *Proc. of ACM SIGMETRICS International Conference on Measurement and Modeling of Computer Systems*, pp.215-226, June14-18, 2010. <u>Article (CrossRef Link)</u>
- [24] J. B. Rosen, "Existence and uniqueness of equilibrium points for concave n-person games," *Econometrica: Journal of the Econometric Society*, vol.33, no.3, pp.520-534, 1965. <u>Article (CrossRef Link)</u>
- [25] B. Liu, "Stackelberg-Nash equilibrium for multilevel programming with multiple followers using genetic algorithms," *Computers & Mathematics with Applications*, vol.36, no.7, pp.79-89, 1998. <u>Article (CrossRef Link)</u>
- [26] D. E. Goldberg, "Genetic Algorithms in Search, Optimization and Machine Learning," Addion Wesley, 1989.
- [27] L. Vicente, P. Calamai, "Bilevel and multilevel programming: a bibliography review," Journal of Global Optimization, vol.5, no.3, pp.291-306, 1994. <u>Article (CrossRef Link)</u>
- [28] B. Davie and Y. Rekhter, MPLS: Technology and Application, San Francisco, CA, Morgan Kaufmann, 2000.
- [29] A. A. Ahmed, A. Jantan, T. C. Wan, "Filtration model for the detection of malicious traffic in large-scale networks," *Computer Communications*, 2015. <u>Article (CrossRef Link)</u>
- [30] A. A. Ahmed, A. Jantan, T. C. Wan, "Real-time detection of intrusive traffic in QoS network domains," *IEEE Security & Privacy*, vol.11, no.6, pp.45-53, 2013. <u>Article (CrossRef Link)</u>




Jianxin Liao was born in 1965, obtained his PhD degree at University of Electronics Science and Technology of China in 1996. He is presently a professor of Beijing University of Posts and Telecommunications. He has published hundreds of papers in different journals and conferences. His research interests are mobile intelligent network, broadband intelligent network and 3G core networks. He is the Specially-invited Professor of the "Yangtse River Scholar Award Program" by the China Ministry of Education in 2009.



Jun Gong was born in 1987, and is currently a PhD candidate in computer science and technology at Beijing University of Posts and Telecommunications, China. His research interests include overlay network, software defined network, traffic engineering and game theory.



Shan Jiang is currently an undergraduate in Beijing University of Posts and Telecommunication. He joined the State Key Lab of Networking and Switching Technology since 2014. His research interests include network economics, game theory and mechanism design.



Tonghong Li was born in 1968, obtained his PhD degree from Beijing University of Posts and Telecommunications in 1999. He is currently an assistant professor with the department of computer science, Technical University of Madrid, Spain. His main research interests include resource management, distributed system, middleware, wireless networks, and sensor networks.



Jingyu Wang was born in 1978, obtained his PhD degree from Beijing University of Posts and Telecommunications in 2008. Now he is an associate professor in Beijing University of Posts and Telecommunications, China. His research interests span broad aspects of performance evaluation for Internet and overlay network, traffic engineering, image/video coding, multimedia communication over wireless network.