Methane Oxidation in Landfill Cover Soils: A Review

Mohammed F.M. Abushammala*, Noor Ezlin Ahmad Basri¹⁾, Dani Irwan¹⁾ and Mohammad K. Younes¹⁾

Department of Civil Engineering, Middle East College, Knowledge Oasis Muscat P.B.No 79 Al Rusayl Postal Code: 124 Sultanate of Oman ¹⁾Department of Civil and Structural Engineering, Faculty of Engineering and Built Environment Universiti Kebangsaan Malaysia, 43600 Bangi, Selangor, Malaysia

*Corresponding author. Tel: +96893948805, E-mail: eng_abushammala@yahoo.com

ABSTRACT

Migration of methane (CH₄) gas from landfills to the surrounding environment negatively affects both humankind and the environment. It is therefore essential to develop management techniques to reduce CH₄ emissions from landfills to minimize global warming and to reduce the human risks associated with CH₄ gas migration. Oxidation of CH₄ in landfill cover soil is the most important strategy for CH₄ emissions mitigation. CH₄ oxidation occurs naturally in landfill cover soils due to the abundance of methanotrophic bacteria. However, the activities of these bacteria are influenced by several controlling factors. This study attempts to review the important issues associated with the CH₄ oxidation process in landfill cover soils. The CH₄ oxidation process is highly sensitive to environmental factors and cover soil properties. The comparison of various biotic system techniques indicated that each technique has unique advantages and disadvantages, and the choice of the best technique for a specific application depends on economic constraints, treatment efficiency and landfill operations.

Key words: Methane emissions, Methane oxidation, Mitigation, Methanotrophic bacteria, Cover soils

1. INTRODUCTION

Methane (CH₄) gas is one of the most important greenhouse gases (GHGs). As a result of human activities, CH₄ emission concentrations in the atmosphere have increased from 715 ppb during the pre-industrial age to 1,732 ppb in the early 1990s and 1,774 ppb in 2005 (IPCC, 2007). Although the CH₄ concentration in the atmosphere is much lower than that of carbon dioxide (CO₂), its global warming potential is 25 times greater (IPCC, 2007). A study by Henckel *et al.* (2001) showed that the global CH₄ concentration is approximately 1.8 ppmv, which represents a doubling during

the last 200 years.

Landfills rank as the third major anthropogenic source of CH₄ emissions after rice paddies and ruminant manure (Qingxian *et al.*, 2007; Ritzkowski *et al.*, 2007). A total of 40-60 metric tons of CH₄ are emitted from landfills worldwide, accounting for approximately 11-12% of the global anthropogenic CH₄ emissions (Ritz-kowski *et al.*, 2007). CH₄ gas migration from landfills to the surrounding environment negatively affects both humankind and the environment. Gas explosion disasters due to landfill gas (LFG) migration resulting from variations in atmospheric pressure were reported in the village of Loscoe in England in 1986 and at Skellingsted Landfill in Denmark (Christophersen *et al.*, 2001).

Mitigation of landfill CH₄ emissions has been conducted using two approaches. The first approach uses gas collection systems for recovering or burning LFG, while the second approach seeks to reduce the emissions by various means, including waste recycling, composting and incineration. The first approach is more prevalent because it is cost-effective for large sanitary landfills. However, it is considered to be too costly and infeasible for older and smaller landfills whose CH₄ emission rates are much lower. Although major sanitary landfills utilizes gas collection systems, small quantities of LFG still escape into the atmosphere or migrate into the surrounding soil through the topmost layer of cover soil. Some researchers have found that conventional gas recovery systems only capture 50 to 90% of the CH₄ generated in landfills (Augenstein and Pacey, 1996). Therefore, the development and application of techniques for effectively reducing CH₄ emissions from landfills are required to minimize both the future global warming potential and the human risks associated with CH₄ gas emissions.

Microbial CH₄ oxidation in landfill cover soil may provide a means of controlling CH₄ emissions. Several studies have shown that the CH₄ oxidation process in landfill cover is an efficient method of CH₄ emission mitigation (Abushammala *et al.*, 2013a; Huber-Humer *et al.*, 2008; Stern *et al.*, 2007; Huber-Humer, 2004; Hilger and Humer, 2003; Humer and Lechner, 1999). This process takes place in many natural systems and soils without human interference, due to the abundance of several groups of bacteria requiring $oxygen(O_2)$ for the oxidation process. This process may be exploited to reduce CH₄ emissions at landfill sites where gas recovery systems are nonexistent or alongside existing gas collection systems to complement emissions control. A value of 0 to 10% of CH₄ oxidation has been recommended by the Intergovernmental Panel on Climate Change (IPCC) guidelines for national GHG inventories. However, laboratory and field studies indicates that the CH₄ oxidation capacity is between 0 and 100% (Jugnia et al., 2008). Conversely, Bogner et al. (1995) stated that landfill cover soil under certain conditions can be a sink for atmospheric CH₄. Currently, there is insufficient information available regarding CH₄ oxidation capacity due to the lack of a standard method to determine the oxidation rate.

This study discusses the CH_4 oxidation process, which mitigates CH_4 emissions associated with LFG production. First, the mechanisms of CH_4 oxidation by methanotrophic bacteria in landfill cover soils are identified. Second, the key factors that control the CH_4 oxidation process in landfill cover soils are discussed. Finally, current techniques for mitigating CH_4 emissions using biotic systems are compared to investigate their key features and examine how they can be incorporated into the future design of landfill soil covers.

2. METHANE OXIDATION BACTERIA

The CH₄ oxidation process in landfill cover soils is facilitated by a group of methanotrophic bacteria that live in landfill cover soil (Huber-Humer, 2004). For simplicity, previous studies have reported that the CH₄ oxidation process in landfill cover soils is accomplished by methanotrophic bacteria (Abushammala et al., 2012; Huber-Humer et al., 2008; Albanna et al., 2007; Stern et al., 2007; Kettunen et al., 2006). Methanotrophic bacteria (Fig. 1) are a group of obligate aerobes that have the ability to oxidize CH₄ under natural conditions to produce CO₂, water (H₂O), and microbial biomass (Eq. 1). Other organic compounds in LFG, such as aromatic and halogenated hydrocarbons, can be partially or fully degraded by methanotrophic bacteria that have the ability to co-metabolize substrates other than CH₄ (CLEAR, 2009; Scheutz and Bogner, 2003).

$$CH_4 + 2O_2 \rightarrow CO_2 + 2H_2O$$
 microbial biomass (1)

There are several complex enzymatic pathways for CH_4 oxidation. Methanotrophs are divided into three




Fig. 1. Methanotrophic bacteria (Huber-Humer, 2004).

types: type I methanotrophs follow a ribulose monophosphate (Ru MP) pathway, type II methanotrophs follow a serine pathway, and type X methanotrophs follow both pathways (Bogner, 1996). These classifications are based on their carbon assimilation pathways, intracytoplasmic membrane arrangements, cell morphology and the specific protein content of their DNA. In general, all three types of methanotrophs possess the CH₄ monooxygenase (MMO) enzyme, which assists them in oxidizing CH₄ for energy yield (Fig. 2) (Bogner, 1996).

MMO can be found in two forms: particulate CH₄ monooxygenase (pMMO) and soluble CH₄ monooxygenase (sMMO). Most methanotrophic bacteria are known to express themselves as pMMO, while a few of them express themselves as sMMO, and some have the ability to express themselves in both forms (Lee, 2008). However, methanotrophic bacteria have broad differences with respect to their responses to different CH₄ concentrations (Reay and Nedwell, 2004), and they can be classified accordingly as high-affinity or low-affinity methanotrophic bacteria. High-affinity methanotrophic bacteria are characterized by low CH₄ oxidation capacity, which enables them to begin oxidation at low CH₄ concentrations (0.8-280 nmol L^{-1}) (Huber-Humer et al., 2008). High-affinity methanotrophic bacteria exist in soils temporarily exposed to CH₄ concentration. Low-affinity methanotrophic bacteria exhibit a high oxidation capacity, with CH₄ levels in the range of 0.8-66 μ mol L⁻¹ (Huber-Humer *et al.*, 2008). Low-affinity methanotrophic bacteria are more prevalent in landfill cover soils than are the high-affinity variant (Kightley et al., 1995).

Methanotrophic bacteria can use substrates other than CH_4 under certain conditions, resulting in a reduction in the CH_4 oxidation rate and oxidation of ammonia (NH_4^+) to nitrite and nitrous oxide, due to the non-

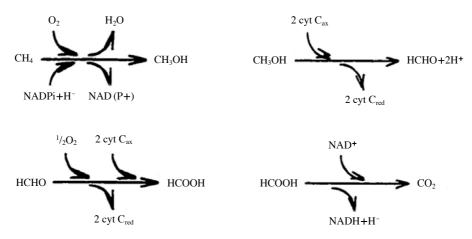


Fig. 2. CH_4 conversion into CO_2 by MMO enzyme.

specific nature of MMO (Knowles, 2005). Bogner (1996) documented inhibitions of methanotrophic activity due to nitrogen cycle processes that occur when hydroxylamine is produced by the oxidation of NH_4^+ by MMO, which inhibits MMO enzyme activity, when nitrite inhibits other enzyme activity necessary for CH_4 oxidation, and finally, when methanol is present in addition to NH_4^+ .

3. FACTORS AFFECTING METHANE OXIDATION

The CH₄ oxidation capacity of landfill cover soils varies within and among landfills due to many factors that affect the oxidation process, such as seasonal variations (Abushammala et al., 2013b; Einola et al., 2007; Maurice and Lagerkvist, 2003; Börjesson et al., 2001), physical and chemical heterogeneities of landfill cover soils (Tecle et al., 2008; Albanna et al., 2007; Visvanathan et al., 1999), and the CH₄ concentrations in landfills (Boeckx et al., 1996). According to Mosier et al. (2004), the major factors controlling CH₄ oxidation are potential biological demand and diffusion. The biological demand is regulated by both the physical and chemical environments, while the CH₄ diffusion rate is regulated by physical factors only. The reported values of landfill cover soils' CH₄ oxidizing efficiency vary widely in the literature. Albanna et al. (2007) reported that increasing the soil layer thickness from 15 to 20 cm increased the CH₄ oxidation values from 29% to 35% for a soil with 15% moisture content without nutrient addition, from 34% to 38% for a soil with a 30% moisture content without nutrient addition, and from 75% to 81% for a soil with a 30% moisture content with nutrient addition. However, in investigating the effect of bio-cover on CH₄ oxidation at the Leon

landfill in Florida, Stern *et al.* (2007) found that the efficiency of CH_4 oxidation can reach 64% with biocover utilization, while only 30% efficiency was reported for the control cell. Abichou *et al.* (2009) reported that at the same landfill, an average of 79% of CH_4 was oxidized in the bio-cover system and 29% was oxidized in the control cell. These wide variations can be attributed to the previously mentioned factors.

The major controlling environmental factors governing the CH₄ oxidation process in landfill cover soils, such as soil texture, organic content, moisture content, temperature, pH, nutrients, and O₂ and CH₄ concentrations (Wilshusen *et al.*, 2004a; Börjesson *et al.*, 2001; Boeckx *et al.*, 1996) are briefly discussed in this section. Applying knowledge about these controlling factors can optimize the process of mitigating CH₄ emissions from landfills.

3.1 Soil Texture

Soil texture affects LFG transport and atmospheric O_2 penetration. It therefore controls both CH₄ emission and oxidation rates. The CH₄ oxidation capacity in soils of various textures was investigated by Kightley *et al.* (1995), and it was found that higher oxidation efficiency occurs in coarse sand (61%) than in fine sand or clay (40-41%). Boeckx *et al.* (1997) concluded that coarse soils have higher oxidizing capacities than fine soils. Gebert and Grongroft (2009) recommended the use of coarse-textured soils with more than 17% air-filled pores by volume, such as sands, loamy sands, sandy loams and some of the coarsely textured loams, for use as CH₄ oxidizing bio-cover.

3.2 Soil Organic Content

The CH₄ oxidation rate increases with increasing soil organic content (Humer and Lechner, 2001; Christophersen *et al.*, 2000; Visvanathan *et al.*, 1999). Through

soil incubation tests, Christophersen et al. (2000) found that soils containing more organic matter more effectively mitigate CH₄ emissions through oxidation. They also found a relationship between the optimal soil moisture content and the organic matter content. The water content provides optimal oxidation increases with increasing organic matter content. Visvanathan et al. (1999) found that higher soil organic contents resulted in higher CH₄ oxidation rates in column assays. High-organic-content materials, such as compost, are widely used in landfill cover systems to enrich their CH₄ oxidation capacity (Abichou et al., 2009; Huber-Humer et al., 2008; Gebert and Grongroft, 2006a; Wilshusen et al., 2004a; Streese and Stegmann, 2003). Materials with high organic contents, high levels of nutrients, and high porosity have been proven to have high CH₄ oxidation capacities, which in some cases, tends to oxidize atmospheric CH₄. However, De Visscher et al. (2001) found that adding compost materials enhanced CH₄ oxidation, after a brief period of inhibition.

3.3 Moisture Content

There are several sources of water in landfill soil cover, including surface water infiltration, precipitation, water from manmade sources (leachate recirculation) and the decomposition reaction within the soil cover. As reported previously, a high moisture content in landfill soil cover reduces the available pore space for gaseous transport and diffusion. A high moisture content also reduces O₂ penetration into the soil cover, which is the main reactor for the CH₄ oxidation process. A low soil moisture content reduces the biological activity in soil cover and results in a reduction in CH₄ oxidation capacity (Tecle et al., 2008). The combination of soil drying due to low moisture content and the heat generated by CH₄ oxidation are likely to reduce the pore water content of soil, which may facilitate LFG transport through the shallow soil cover and reduce the oxidation capacity, due to the inhibition of microbiological activities that require a certain amount of water (Maurice and Lagerkvist, 2003). The desirable moisture content for high CH₄ oxidation activity is in the range of 11-25% by volume (Tecle et al., 2008). Boeckx et al. (1996) studied the effect of the soil moisture content on the CH_4 oxidation capacity of a landfill soil cover 30 cm thick. In his laboratory test, the moisture content of the soil was tested at 5, 10, 15, 20, 25 and 30% by weight, and the optimum moisture content was found to be between 15.6 and 18.8% by weight. Visvanathan et al. (1999) reported ideal moisture contents of 15% and 15 to 20% for maximum CH₄ oxidation in column and batch experiments, respectively. They stated that a negligible amount of CH₄ oxidation might occur at a 6% moisture content and that zero oxidation would occur at a 1.5% moisture content. Lee *et al.* (2009) found that the highest CH₄ oxidation rates occurred at a moisture content of 5% in a sandy landfill soil cover, with CH₄ oxidation rates decreasing as the moisture content increased.

Four sandy soils from two landfills in Denmark were investigated in batch experiments by Christophersen et al. (2000) to determine the effects of soil moisture on CH₄ oxidation. The results showed that the optimum moisture content range from 11 to 32% in all samples. It was also found that both moisture content and CH₄ oxidation increased as the organic matter content increased. More recently, work has been conducted by Park et al. (2002) to test the effect of the moisture content of loamy sandy soil on CH₄ oxidation capacity. They found that 13% by weight was the optimum moisture content for CH₄ oxidation in this soil. Another study conducted by Park et al. (2005) concluded that moisture content is the most important factor controlling the CH₄ oxidation rate is a sandy soil landfill cover. Mor et al. (2006) found that the effect of the soil moisture content on CH₄ oxidation in various types of compost was time-dependent and that the optimum moisture content ranges between 45 and 110% (dry weight basis).

3.4 Temperature

CH₄ oxidation in landfill soil cover is a biological process, and soil temperature is an important factor affecting this process (Streese and Stegmann, 2003). The methanotrophic community structure changes due to temperature variations, rather the quantity of type II methanotrophs decreasing with increasing temperature and precipitation (Horz et al., 2005). Several studies have reported on the optimum temperature for CH₄ oxidation in soil cover. Castro et al. (1995) found that soil temperature is an important factor in CH₄ oxidation at temperatures between -5° C and 10° C but has no effect on CH_4 oxidation at temperatures between 10°C and 20°C. Visvanathan et al. (1999) documented inhibition of CH₄ oxidation at temperatures higher than the optimum temperature, which they found in laboratory experiments to be in the range of 30 to 36°C. De Visscher et al. (2001) confirmed these results in reporting that 35°C was found to be the optimum temperature for CH₄ oxidation activity in a sandy loamy soil from a landfill in Belgium. They also concluded that soil temperatures in excess of 30°C for long periods can lead to a reduction in CH₄ oxidation activity. Scheutz and Kjeldsen (2004) reported that CH₄ oxidation increased exponentially (with $R^2 > 0.91$) with increases in soil temperature from 2 to 25°C. The maximum CH₄ oxidation rate occurred at 30°C, and the oxidation rate

started to decline at 40°C. The effect of temperature on CH₄ oxidation in various types of compost was studied by Mor *et al.* (2006), who found that the effect of temperature on CH₄ oxidation is time-dependent and that the optimum temperature range is between 15 to 30°C. Borken *et al.* (2006) found that in forest soils, summer drought may increase CH₄ oxidation.

On the other hand, it has been reported that there is an interdependency between the effects of soil temperature and water content on CH_4 oxidation. Visvanathan *et al.* (1999) found that a sufficient moisture content combined with an appropriate temperature (approximately 20°C) could result in higher CH_4 oxidation. However, Castaldi and Fierro (2005) found that CH_4 oxidation rates were maximized when the water content was very low and the temperature was high. Einola *et al.* (2007) have reported an interdependency between soil temperature and water content, the most important factors controlling CH_4 oxidation capacity, and their effects on CH_4 oxidation.

3.5 pH

Variation in the pH value of a landfill soil cover affects CH₄ oxidation activities (Hutsch *et al.*, 1994). According to Whittenbury *et al.* (1970), all types of methanotrophic bacteria can grow in pH values ranging from 5.8 to 7.4, with the optimum pH value being in the range of 6.6 to 6.8. However, Saari *et al.* (2004), found the optimum pH for CH₄ oxidation to vary from 4 to 7.5 in tests of CH₄ oxidation capacity in different type of soils with pH values ranging from 3 to 7.5. They also found that for some soils, the optimum pH for CH₄ oxidation is greater than the natural pH. The optimal pH value for CH₄ oxidation in soil samples collected from the Skellingsted Landfill in Denmark was found by Scheutz and Kjeldsen (2004) to be 6.9.

Methanotrophic bacteria are sensitive to the acidification of surrounding soils. Mer and Roger (2001) observed that the oxidation rate of non-fertilized permanent grassland at the Rothamsted experimental station in England decreased from -67 to -35 nL CH₄.L⁻¹.h⁻¹ (nL=nanoliter) when the pH of the cover soil at the site decreased from 6.3 to 5.6. Others have reported that the CH₄ oxidation decreases to zero at pH values between 5.6 and 5.1 (Huetsch *et al.*, 1994). According to Hanson and Hanson (1996), methanotrophic bacteria cannot grow at pH values below 5. Numerous attempts to isolate or obtain enrichments for methanotrophic bacteria that would grow at pH values below 5.5 from acidic peat samples have failed.

3.6 Nutrients

Aside from the carbon substrate from CH₄ oxidation, bacteria in landfill soil cover require other nutrients

for their cellular metabolism. The addition of nutrients to a soil cover system results in activation of methanotrophic bacteria, thus enhancing the CH₄ oxidation rate and oxidation efficiency (Lee *et al.*, 2009; Albanna *et al.*, 2007; Börjesson *et al.*, 1998).

Albanna *et al.* (2007) found that soil moisture and the addition of nutrients have a combined effect on CH₄ oxidation in soil cover, and they reported that adding nutrients to incubated soil with a 32% average moisture content doubles the oxidation efficiency. However, adding nutrients to a soil with a low moisture content (15%) was found to have a negative effect on the oxidation efficiency. Lee *et al.* (2009) found that the CH₄ oxidation capacity of sandy soil cover increased by approximately 60% with the addition of 100 mg-N NH₄⁺ per kg of soil.

Vegetation might affect on the growth and activity of methanotrophic bacteria in a variety of ways (Wang et al., 2008). Vegetation roots assist the process of transporting O_2 from the atmosphere into deeper soil layers (Fig. 3) (Tanthachoon et al., 2007). Furthermore, exudates that are supportive nutrients for methanotrophic bacteria are released to the root zone, which enhances CH₄ oxidation (Tanthachoon et al., 2007). Therefore, vegetation on the surfaces of landfill covers encourages methanotrophic activities throughout the soil depth profile. However, vegetation might compete with microorganisms for nutrients and water, which might result in an overall decrease in CH₄ oxidation (Hilger and Humer, 2003). Bohn and Jager (2009) found that the CH₄ oxidation rate can be enhanced by at least 50% by vegetation growth on landfill cover soils.

In engineered biological treatment systems, nitrogen and phosphorous is added in the form of NH4⁺ and orthophosphate. Adding NH₄⁺ reduces the CH₄ oxidation capacity due to NH₄⁺ inhibiting the activities of methanotrophic bacteria (Reay and Nedwell, 2004; Wang and Ineson, 2003; Hanson and Hanson, 1996). However, as discussed previously, the oxidation of NH₄⁺ produces nitrite, which has an inhibitory effect on the MMO enzyme. Bosse et al. (1993) found that the CH₄ oxidation rate decreases at NH₄⁺ concentrations $\geq 4 \text{ mM}$ (mM=millimolar) and is completely inhibited at NH_4^+ concentrations > 20 mM. Keller et al. (2006) reported that nutrients (nitrogen and phosphorus) are important in the control of peat land microbial carbon cycling and that the roles of these nutrients differ with short- and long-term incubation.

3.7 Oxygen Concentration

Oxygen is one of the main reactors and limiting factors controlling the CH_4 oxidation process in landfill cover soils (Berger *et al.*, 2005). The O₂ concentration

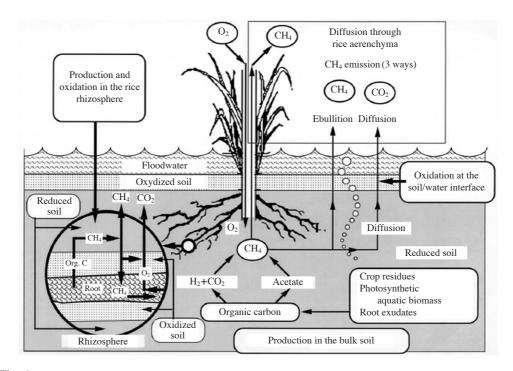


Fig. 3. Mechanism of production, oxidation and emission of CH₄ from rice fields (Mer and Roger, 2001).

Table 1. CH_4 consumption at various O_2 and N_2 concentrations over a 6-day assay period at 32°C.

Partial pressure		CH ₄ consumed per day		
Oxygen (%)	Nitrogen (%)	Sample A (mL)	Sample B (mL)	
0.0	70	0.0	0.0	
10	60	1.05	0.94	
20	50	0.88	0.88	
30	40	1.05	1.05	
40	30	_	0.94	
60	10	0.35	0.52	
70	0.0	0.23	0.29	

Source: William and Zobell (1949)

varies with the depth of soil cover and is influenced by many variables, including gas characteristics, meteorological conditions, the microbial CH₄ oxidation rate, the soil texture and the cover thickness. Soil porosity controls the depth of O_2 penetration into soil (Humer and Lechner, 1999). The overlapping of the gradients of the CH₄ and O_2 concentrations in a soil profile occurs at the point of maximum CH₄ oxidation, and the depth at which this overlapping occurs is the optimum depth for maximum CH₄ oxidation. Several researchers have found different maximum CH₄ oxidation zones. Visvanathan *et al.* (1999) found that maximum oxidation occurs at depths of 15 to 40 cm, while Börjesson and Svensson (1997) found that 50 to 60 cm is the optimum depth for maximum CH_4 oxidation. A study conducted by Jones and Nedwell (2006) stated that the maximum CH_4 oxidation occurred at depths from 10 to 30 cm, while Jugnia *et al.* (2008) stated that 0-10 cm is the optimal depth for CH_4 oxidation activity. William and Zobell (1949) reported that O₂ concentrations between 10 to 40% produce the highest range of CH_4 oxidation rates (Table 1), with an increase or decrease in O₂ concentration outside this range decreasing the CH_4 oxidation rate.

3.8 Methane Concentration

The influence of the CH_4 concentration on the CH_4 oxidation capacity can be described using the Michaelis-Menten equation (Eq. 2):

$$V = V_{max} \frac{1}{1 + (K_M/C)} \tag{2}$$

where V is the actual CH₄ oxidation rate (m³ m⁻³ s⁻¹), V_{max} is the maximum CH₄ oxidation rate (m³ m⁻³ s⁻¹), K_M is the Michaelis constant for CH₄ (%) and C is the CH₄ concentration (%). Many researchers have reported the effect of the CH₄ concentration on the CH₄ oxidation capacity (Pawlowska and Stepniewski, 2006; Visvanathan *et al.*, 1999; Bogner *et al.*, 1997). Pawlowska and Stepniewski (2006) documented a significant influence of CH₄ concentration on the CH₄ oxidation capacity through a bio-filter model assay. They found that an eightfold increase in CH₄ concentration caused the CH₄ oxidation capacity to increase by a factor of 1.1 to 2.5. Visvanathan *et al.* (1999) studied, in both column and batch assays, the effects of different environmental factors, such as soil temperature, moisture content and CH₄ concentration on the CH₄ oxidation capacity of landfill cover soils. They found that the CH₄ supply rate in column assays and the CH₄ concentration in the headspace of batch assays conflicts were different for low and high CH₄ oxidation capacities, due to the effects of both soil moisture content and temperature on the CH₄ oxidation capacity.

4. BIOTIC SYSTEMS FOR CH₄ OXIDATION

LFG treatment using a variety of types of biotic systems, including bio-washers (Figueroa, 1996), biomembranes (Figueroa, 1996), bio-filters (Huber-Humer *et al.*, 2008; Gebert and Grongroft, 2006a; Wilshusen *et al.*, 2004b; Streese and Stegmann, 2003; Figueroa, 1996), bio-windows (Huber-Humer *et al.*, 2008), biocovers (Shangari and Agamuthu, 2012; Huber-Humer *et al.*, 2008) and bio-tarps (Huber-Humer *et al.*, 2008), has been discussed in the literature. The first two types of systems (bio-washers and bio-membranes) for land-fill emissions treatment are not discussed in this section because of their limited use. Biotic systems such as bio-filters, bio-windows, bio-covers and bio-tarps are discussed in more detail as they are the most wide-ly used types of systems.

Biotic systems are economical options for controlling low levels of CH_4 emissions from landfills. Biotic systems can be used in many applications in landfills, in addition to gas collection systems for trapping CH_4 emissions at old landfills, at small landfill sites at which gas collection systems are not economical options and during landfill site postclosure and aftercare processes.

Biotic systems used for CH_4 emissions mitigation are described in the following sections in terms of their key features and their incorporation into the design of future landfill cover soils.

4.1 Bio-Filter

Bio-filters were first used for contaminated gas treatment in the USA in 1966 to deodorize sewage sludge digestion gas. Recently, the application of bio-filters has expanded to CH_4 oxidation of LFG in addition to odor elimination. The first application of bio-filters for LFG treatment on a laboratory scale to investigate deodorization and the degradation of both H₂S and CH_4 was in 1979. Aerobic degradation of CH₄ in LFG using bio-filters was first investigated in 1986 (Figueroa, 1996).

Several laboratory and field experiments have been conducted to investigate bio-filter designs, media and gas flow. The filters are operated either in open or fully contained beds. A bio-filter consists primarily of a filter material that influences the performance of purification by its physical, chemical and biological properties (Figueroa, 1996). This filter material is considered to be the most important part of a bio-filter system because it supports bacteria cultures and is capable of sorption of contaminated gas. Bio-filter materials are primarily of biological origin, such as peat, compost from bio-waste, heather, shredded bark and sawdust (Huber-Humer et al., 2008; Figueroa, 1996). Bio-filters have high water storage capacity and sufficient nutrients to facilitate biological processes. Admixtures such as expanded clay, polystyrene, lava and active carbon can be added to improve the structure of the filter material and increase its purification efficiency. LFG passively vented through the pressure gradient

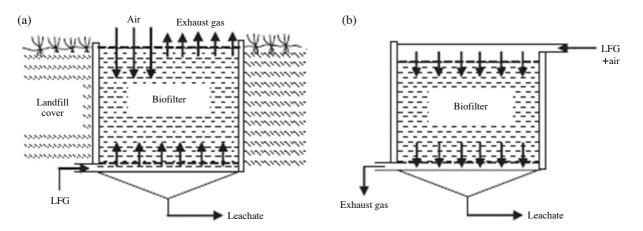


Fig. 4. Various integrated design of bio-filters and landfill soil cover: (a) upflow mode and (b) downflow mode.

between the landfill and the atmosphere (Gebert and Grongroft, 2006a) can be directed through the filter in either of two modes (Huber-Humer *et al.*, 2008): upflow or downflow (Fig. 4).

The CH₄ degradation process in a bio-filter is highly dependent on the retention time of LFG inside the filter (i.e., gas flow). Figueroa (1996) found 50 g CH₄ $m^{-3} h^{-1}$ removal at a surface load of 5 m h^{-1} and complete CH₄ removal at a surface load of 0.5 m h^{-1} . However, several environmental conditions affect the filter efficiency (Figueroa, 1996), such as water content, temperature, pore volume or residence time and filter resistance. Good control of these environmental factors results in high filter efficiency and a positive effect on the functions of microorganisms.

 CH_4 oxidation rates in the range of 20-60 g $m^{-3} \ h^{-1}$ have been observed in a variety of laboratory column studies of bio-filters (Wilshusen et al., 2004a; Streese and Stegmann, 2003; Park et al., 2002), including studies up to one year in length. Wilshusen et al. (2004a) studied several types of compost filter material using column experiments conducted over periods up to 220 days on a laboratory scale to compare their CH₄ oxidation potential. They observed that a maximum of 400 g CH₄ m⁻² day⁻¹ CH₄ oxidized over a period of 100 days, followed by a decrease in rate to approximately 100 g CH₄ m⁻² day⁻¹ over the next 120 days. Various bio-filter materials for LFG treatment were tested by Streese and Stegmann (2003). They found that a mixture of compost, peat, and wood fibers exhibited a stable CH₄ oxidation rate of approximately 20 g m⁻³ h⁻¹ for a CH₄ concentration of 3% by volume over a period of one year. On the other hand, finegrained compost used as a bio-filter material was reported by the same authors to result in a CH₄ removal rate of up to $63 \text{ g m}^{-3} \text{ h}^{-1}$ in the first three months of the experiment for a CH_4 concentration of 2.5% by volume. Later, in the fifth month of the experiment, the decrease in the CH₄ oxidation rate was monitored. Both Wilshusen et al. (2004a) and Streese and Stegmann (2003) attributed the reduction in the CH₄ oxidation rate after reaching its maximum level to extracellular polymeric substances (EPS) formed by methanotrophic microorganisms.

EPS formation is a serious problem with bio-filters (Huber-Humer *et al.*, 2008; Gebert and Grongroft, 2006b; Wilshusen *et al.*, 2004a; Streese and Stegmann, 2003). These substances can block the pore space of the filter material and delay the substrate supplementation to the microorganisms inside the filter material, resulting in the deceleration of methanotrophic activity. EPS formation occurs primarily as a consequence of prolonged use of an active gas feed system (Wilshusen *et al.*, 2004a; Streese and Stegmann, 2003). Passive

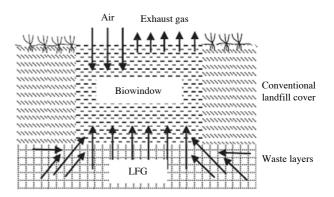


Fig. 5. Bio-window system incorporated into landfill soil cover (Huber-Humer *et al.*, 2008).

bio-filters tends to receive gas in an intermittent manner. However, by controlling the inlet flux rate to a landfill bio-filter, it may be possible to mitigate or prevent EPS formation (Huber-Humer *et al.*, 2008). Nonetheless, usage of additional gas distribution layers in bio-filter material optimizes mass transfer of gas components, thus reducing EPS formation (Streese and Stegmann, 2003). Hilger *et al.* (2009) reported that a nutrient imbalance could promote EPS formation in a bio-filter system.

4.2 Bio-Window

A bio-window is a system for mitigating landfill CH₄ emissions to the atmosphere. Composted materials with adopted environmental conditions are usually used as bio-window media to attain maximum CH₄ oxidation efficiency through enhanced microbial activity by CH₄ oxidation bacteria. The bio-window (Fig. 5) is integrated with the landfill soil cover in small regions of a landfill where high CH₄ emissions are observed. Measurements of the spatial variability of CH₄ emissions from landfill cover soils using the flux chamber technique and geo-statistical analysis are used to identify CH₄ emission hot spots within a landfill. Incorporation of a bio-window system into a landfill soil cover in these zones greatly mitigates the CH₄ emissions of the entire landfill. This technique is useful when the use of full-expanse compost materials is not economically feasible and when no gas collection system is available to feed a bio-filter system (Huber-Humer et al., 2008). A bio-window receives passively vented LFG from the underlying waste, thereby offering flexible routes for gas movement.

4.3 Bio-Cover

In 2009, Huber-Humer *et al.* defined a landfill biocover as a top cover that optimizes the environmental conditions for methanotrophic bacteria and enhances

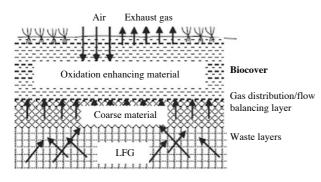


Fig. 6. Bio-cover system with gas distribution layer.

biotic CH₄ consumption. A typical bio-cover system consists of a highly porous gas distribution layer above the waste, often gravel or crushed glass, followed by a compost-amended layer. The thickness of the gas distribution layer usually ranges from 10 to 30 cm (Jugnia *et al.*, 2008; Stern *et al.*, 2007), while the compost layer in the upper part is thicker, up to 100 cm or more, to attain high oxidation capacity. The gas distribution layer above the waste results in uniform LFG fluxes to the bio-cover layer, which permits biological activity to occur in a typical manner (Fig. 6).

Many researchers have attempted to reduce landfill CH₄ emissions to the atmosphere using bio-cover systems (Shangari and Agamuthu, 2012; Bogner et al., 2010; Abichou et al., 2009; Huber-Humer, 2009; Jugnia et al., 2008; Stern et al., 2007; Bogner et al., 2005; Huber-Humer, 2004; Hilger and Humer, 2003; Humer and Lechner, 2001; Humer and Lechner, 1999). Their results show high CH₄ oxidation capacity in diverse, mature and well-structured compost materials, in both laboratory investigations (Abichou et al., 2009; Stern et al., 2007) and field trials (Bogner et al., 2005; Huber-Humer, 2004; Humer and Lechner, 2001; Humer and Lechner, 1999). Shangari and Agamuthu (2012) found that CH₄ oxidation can reach 100% when a bio-cover of brewery spent grain and compost materials is used at a ratio of 7:3. Abichou et al. (2009) found that 100% CH₄ oxidation capacity can be achieved using compost bio-cover as a landfill cover. Humer and Lechner (2001) reported that the CH₄ oxidation capacity of compost landfill cover can reach 100% under optimum conditions of proper design and compost quality. Berger et al. (2005) found that in cover soil consisting of two layers, a mixture of compost plus sand (0.3 m) over a layer of loamy sand (0.9 m), the CH₄ oxidation capacity ranged from 98% to 57%. A system consisting of 50 cm of pre-composted yard biocover placed over 10-15 cm of crushed glass, utilized as a gas distribution layer, over a 40-100 cm interim cover, was used by Stern et al. (2007) to investigate

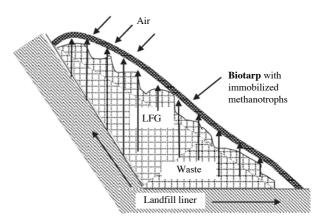


Fig. 7. Conceptual scheme of bio-tarp in landfill (Huber-Humer *et al.*, 2008).

its landfill CH_4 emission reduction and CH_4 oxidation capacity. They found that the bio-cover cells reduced CH_4 emissions by a factor of 10 and doubled the percentage of CH_4 oxidation relative to control cells.

4.4 Bio-Tarp

There are two types of cover that are used in landfills before final capping. The first type is referred to as a daily cover and the second type is referred to as an intermediate cover. On an operational landfill site, a daily cover is used to cover the in-place waste at the end of each working day. An intermediate soil cover is used after a cell is completed and is awaiting final capping.

The daily cover functions to prevent interaction between the waste and air, thereby reducing odors. Furthermore, the daily cover is important to prevent windblown litter, minimize the risk of fire within the site, and discourage scavengers and flies. Most landfills use a 15-cm soil layer as a daily cover (Hilger et al., 2009; Huber-Humer et al., 2008). Alternative daily cover (ADC) materials, such as green and brown waste, sewage sludge, water slurries or commercial products such as foams and canvas, can also be used. The use of ADC materials are appropriate at some sites where local soils are unavailable and additional air space is required. Tarps are one type of ADC that maximizes airspace and thereby minimizes the required volume required of any other daily cover. Tarps are placed at the end of the working day and removed the next day to allow for further waste deposition. The filling of an active landfill cell may take a long period of time, during which no CH₄ collection occurs. In this case, the use of a bio-tarp (Fig. 7) is a good strategy for mitigating CH₄ emissions via methanotrophic bacteria impregnated in its material. Adams et al. (2011) found

	Bio-filters		Bio-windows	Bio-covers	Bio tarps
	Actively vented	Passively vented	Bio-windows	B10-covers	Bio-tarps
Field of application	*with a gas collection system, appropriate at old landfills where gas concentration has declined. *located within, on or adjacent to landfilled waste.	*without a gas collection system, appropriate at smaller and old landfills. *located within or under a landfill capping layer, within or adjacent to landfilled waste.	*usually used in hotspot areas in landfills. *can be used as interim or final cover.	*usually used over large areas such as an entire landfill. *used as an interim or final cover. *can be used with or without gas extraction. *can be used during landfill operation, aftercare or remediation.	*used as a daily cover. *used during the active phase of the landfill lifespan.
Materials used (examples)	Inorganic or organic engineered waste materials (e.g., compost, green or brown waste, manufactured clay, pellets, peat, wood chips, peat and sand mixtures, sewage sludge, water slurries).				*made of various types of polypropylene or polyethylene geo- membranes.
Advantages	*greater treatment of LFG emissions and therefore lower GHG emissions. *operation parameters are more controllable than bio-filter, bio-cover and bio-window.	 *much less expensive than actively vented system. *no electricity is required, minimal maintenance, and lower operating costs than actively vented systems. *operation parameters are more controllable than bio-filter, bio-cover, and bio-window. 	*simple and easy to install. *used in hotspot areas. *lower in cost. *no gas collection system needed.	*suitable for long- term operation (after landfill closure with low CH ₄ concentration). *large surface area and thus high percent of oxidation. *low loading rate of CH ₄ , resulting in less EPS formation as bio-filter. *supports vegetation.	*mitigates emissions during landfill operation. *provides daily cover during routine landfill operation. *conserves landfill storage capacity.
Disadvantages	*have higher capital and operating costs than passively vented systems. *requires higher levels of operation and maintenance inputs than passively vented systems. *EPS formation occurs rapidly.	*The system may not ensure the prevention of surrounding gas migration. *EPS formation is slower than in an actively vented system.	*risk of CH ₄ overload and EPS formation.	*limited control of operational conditions. *limited by materials demand.	*more expensive than conventional ADC. *no field data available.

Table 2. Comparison of di	ifferent biotic system	techniques.
---------------------------	------------------------	-------------

Sources: Adapted from Huber-Humer et al. (2008); Streese and Stegman (2003); Hilger et al. (2009)

that the use of multiple layers of water-absorbent geotextiles as bio-tarps removed 16% of CH_4 , while adding landfill cover soil, compost or shale amendments to the bio-tarp increased the CH_4 removal by up to 32%.

Unlike bio-filters, bio-windows and bio-covers, bio-tarps can be removed and re-activated and can serve as a portable emissions reduction strategy. A comparison of the aforementioned biotic systems is provided in Table 2.

5. CONCLUSIONS

This study discusses the CH₄ oxidation process,

which mitigates CH_4 emissions associated with LFG production. Many factors affect the CH_4 oxidation capacity of landfill soil cover. The most important factors are environmental factors and the properties of the cover soil. Special consideration must be given to those factors to enhance the CH_4 oxidation process and to mitigate landfill CH_4 emissions.

Biotic systems are economically feasible options for controlling low levels of CH4 emissions from landfills. Based on the summary table (Table 2) in which the various types of biotic systems are compared, biofilters appear to be appropriate at landfills where LFG collection is in operation because of their high CH₄ uptake capacity. Bio-covers offer the advantage of covering an entire landfill while simultaneously providing good water-holding capacity and porosity for vegetation and evapotranspiration. Bio-windows can be used at landfill hotspots. Bio-tarps can be appropriate alternative daily covers for use in mitigating CH₄ emissions during landfill operations at times when no CH₄ collection occurs. Each type of biotic system has advantages and disadvantages, and the choice of which method to apply depends on economic constraints, treatment efficiency and landfill operations.

ACKNOWLEDGEMENT

This work was financed by Universiti Kebangsaan Malaysia under research grant UKM-GUP-ASPL-08-06-208.

REFERENCES

- Abichou, T., Mahieu, K., Yuan, L., Chanton, J., Hater, G. (2009) Effects of compost biocovers on gas flow and methane oxidation in a landfill cover. Waste Management 29, 1595-601.
- Abushammala, M.F.M., Basri, N.E.A., Basri, H., Kadhum, A.A.H., El-Shafie, A.H. (2012) Empirical gas emission and oxidation measurement at cover soil of dumping site: example from Malaysia. Monitoring and Assessment 185, 4919-4932.
- Abushammala, M.F.M., Basri, N.E.A., Elfithri, R. (2013a) Assessment of methane emission and oxidation at Air Hitam Landfill site cover soil in wet tropical climate. Environmental Monitoring and Assessment 185, 9967-9978.
- Abushammala, M.F.M., Basri, N.E.A., Kadhum, A.A.H., Basri, H., El-Shafie, A.H., Sharifah Mastura, S.A. (2013b) Evaluation of methane generation rate and potential from selected landfills in Malaysia. International Journal of Environmental Science and Technology, in press. doi: 10.1007/s13762-013-0197-0.

- Adams, B.L., Besnard, F., Bogner, J., Hilger, H. (2011) Bio-tarp alternative daily cover prototypes for methane oxidation atop open landfill cells. Waste Management 31, 1065-1073.
- Albanna, M., Fernandes, L., Warith, M. (2007) Methane oxidation in landfill cover soil; the combined effects of moisture content, nutrient addition, and cover thickness. Journal of Environmental Engineering Science 6, 191-200.
- Augenstein, D., Pacey, J. (1996) Landfill Gas Energy Utilization: Technology Options and Case Studies. United State Environmental Protection Agency, Office of Air and Radiation, pp. 1-4. EPA-600/R-92-116.
- Berger, J., Fornes, L.V., Ott, C., Jager, J., Wawra, B., Zanke, U. (2005) Methane oxidation in a landfill cover with capillary barrier. Waste Management 25, 369-373.
- Boeckx, P., Cleemput, O.V., Villaralvo, I. (1996) Methane emission from a landfill and the methane oxidizing capacity of its covering soil. Soil Biology and Biochemistry 28, 1397-1405.
- Boeckx, P., Cleemput, O.V., Villaralvo, I. (1997) Methane oxidation in soils with different textures and land use. Nutrient Cycling in Agroecosystems 49, 91-95.
- Bogner, J., Spokas, K., Burton, E., Sweeney, R., Corona, V. (1995) Landfills as atmospheric methane sources and sinks. Chemosphere 31, 4119-4130.
- Bogner, J., Spokas, K., Chanton, J., Powelson, D., Fleiger, J., Abichou, T. (2005) Modeling landfill methane emissions from biocovers: a combined theoretical-empirical approach. In: Proceedings Sardinia '05 - Tenth International Waste Management and Landfill Symposium. CISA, Cagliari, Italy. 3-7 October 2005.
- Bogner, J.E. (1996) Rates of greenhouse gas emission at the Mallard Lake Landfill, Dupage country, Illinois-Major controls and implications for global methane budgets. Doctoral Thesis at the Northern Illinois University, Dekalb, Illinois 1996.
- Bogner, J.E., Chanton, J.P., Blake, D., Abichou, T., Powelson, D. (2010) Effectiveness of a Florida Landfill Biocover for Reduction of CH₄ and NMHC Emissions. Environmental Science and Technology 44, 1197-1203.
- Bogner, J.E., Spokas, K.A., Burton, E.A. (1997) Kinetics of Methane Oxidation in a Landfill Cover Soil: Temporal Variations, a Whole-Landfill Oxidation Experiment, and Modeling of Net CH₄ Emissions. Environmental Science and Technology 31(9), 2504-2514.
- Bohn, S., Jager, J. (2009) Micronial methane oxidation in landfill top covers-Process study on an MBT landfill.
 In: Proceedings Sardinia, Twelfth International Waste Management and Landfill Symposium. CISA, Cagliari, Italy. 5-9 October 2009.
- Börjesson, G., Chanton, J., Svensson, B.H. (2001) Methane oxidation in two Swedish Landfill covers measured with carbon-13 to carbon-12 isotope ratios. Journal of Environmental Quality 30, 369-376.
- Börjesson, G., Sundh, I., Tunlid, A., Frostegard, A., Svensson, B.H. (1998) Microbial oxidation of CH₄ at high partial pressures in an organic landfill cover soil under

different moisture regimes. FEMS Microbiology Ecology 26, 207-217.

- Börjesson, G., Svensson, B.H. (1997) Seasonal and diurnal methane emissions from a landfill and their regulation by methane oxidation. Waste Management and Research 15, 33-54.
- Borken, W., Davidson, E.A., Savage, K., Sundquist, E.T., Steudler, P. (2006) Effect of summer throughfall exclusion, summer drought, and winter snow cover on methane fluxes in a temperate forest soil. Soil Biology and Biochemistry 38, 1388-1395.
- Bosse, U., Frenzel, P., Conrad, R. (1993) Inhibition of methane oxidation by ammonium in the surface layer of a littoral sediment. FEMS Microbiology Ecology 13, 123-134.
- Castaldi, S., Fierro, A. (2005) Soil-atmosphere methane exchange in undisturbed and burned mediterranean shrubland of Southern Italy. Ecosystems 8, 182-190.
- Castro, M.S., Steudler, P.A., Melillo, J.M., Aber, J.D., Bowden, R.D. (1995) Factors controlling atmospheric methane consumption by temperate forest soils. Global Biogeochemical Cycles 9, 1-10.
- Christophersen, M., Kjeldsen, P., Holst, H., Chanton, J. (2001). Lateral gas transport in soil adjacent to an old landfill: factors governing emissions and methane oxidation. Waste Management and Research 19, 595-612.
- Christophersen, M., Linderod, L., Jensen, P.E., Kjeldsen, P. (2000) Methane oxidation at low temperatures in soil exposed to landfill gas. Journal of Environmental Quality 29, 1989-1997.
- CLEAR (2009) Consortium for Landfill Emissions Abatement Research. Proposal. International Working Group. http://ch4ox.lmem.us/clear.pdf (17 may 2010).
- De Visscher, A., Schippers, M., Cleemput, O.V. (2001) Short-term kinetic response of enhanced methane oxidation in landfill cover soils to environmental factors. Biology and Fertility of Soils 33, 231-237.
- Einola, J.K., Kettunen, R.H., Rintala, J.A. (2007) Responses of methane oxidation to temperature and water content in cover soil of a boreal landfill. Soil Biology and Biochemistry 39, 1156-1164.
- Figueroa, R.A. (1996) Landfill gas treatment by biofilters. In: Christensen, T.H., Cossu, R. and Stegmann, R. (eds): Landfilling of Waste: Biogas, E and FN Spon, pp. 535-549.
- Gebert, J., Grongroft, A. (2006a) Passive landfill gas emission - Influence of atmospheric pressure and implications for the operation of methane-oxidising biofilters. Waste Management 26, 245-251.
- Gebert, J., Grongroft, A. (2006b) Performance of a passively vented field-scale biofilter for the microbial oxidation of landfill methane. Waste Management 26, 399-407.
- Gebert, J., Groengroeft, A. (2009) Role of Soil Gas Diffusivity for the Microbial Oxidation of Methane in Landfill Covers. In: Proceedings Sardinia 2009, Twelfth International Waste Management and Landfill Symposium. CISA, Cagliari, Italy. 5-9 October 2009.

- Hanson, R.S., Hanson, T.E. (1996). Methanotrophic Bacteria. Microbiological Reviews 60, 439-471.
- Henckel, T., Jackel, U., Conrad, R. (2001) Vertical distribution of the methanotrophic community after drainage of rice field soil. FEMS Microbiology Ecology 34, 279-291.
- Hilger, H., Humer, M. (2003) Biotic landfill cover treatments for mitigating methane emissions. Environmental Monitoring and Assessment 84, 71-84.
- Hilger, H., Oliver, J., Bogner, J., Jones, D. (2009) Reducing open sell landfill methane emissions with a bioactive alternative daily cover. Final Scientific Report, August 1, 2005-March 31, 2009. Department Of Environment (DOE): 2010. 84 p. Report No.: DE-FC26-05NT42433.
- Horz, H.P., Rich, V., Avrahami, S., Bohannan, B.J.M. (2005) Methane-oxidizing bacteria in a California upland grassland soil: Diversity and response to simulated global change. Applied and Environmental Microbiology 71, 2642-2652.
- Huber-Humer, M. (2004) International research into landfill gas emissions and mitigation strategies-IWWG working group "CLEAR". Waste Management 24, 425-427.
- Huber-Humer, M., Gebert, J., Hilger, H. (2008) Biotic systems to mitigate landfill methane emissions. Waste Management and Research 26, 33-46.
- Huber-Humer, M., Roder, S., Lechner, P. (2009) Approaches to assess biocover performance on landfills. Waste Management 29, 2092-2104.
- Humer, M., Lechner, P. (1999) Alternative approach to the elimination of greenhouse gases from old landfills. Waste Management and Research 17, 443-452.
- Humer, M., Lechner, P. (2001) Design of a landfill cover layer to enhance methane oxidation results of a two year field investigation. In: Proceedings of "SARDINIA 2001 - Eighth International Waste Management and Landfill Symposium". Leachate and Landfill Gas, vol. II. CISA, Cagliari, pp. 541-550.
- Hütsch, B.W., Webster, C.P., Powlson, D.S. (1994) Methane oxidation in soil as affected by land use, soil pH and N fertilization. Soil Biology and Biochemistry 26, 1613-1622.
- IPCC (2007) Climate change 2007: the physical science basis, contribution of working group I to the Fourth Assessment Report of the Intergovernmental Panel on Climate Change. Cambridge (UK), Cambridge University Press, 2007, 996 p. ISBN 978-0-521-88009-1.
- Jones, H.A., Nedwell, D.B. (2006) Methane emission and methane oxidation in land-fill cover soil. FEMS Microbiology Letters 102, 185-195.
- Jugnia, L-B., Cabral, A.R., Greer, C.W. (2008) Biotic methane oxidation within an instrumented experimental landfill cover. Ecological Engineering 33, 102-109.
- Keller, J.K., Bauers, A.K., Bridgham, S.D., Kellogg, L.E., Iversen, C.M. (2006) Nutrient control of microbial carbon cycling along an ombrotrophic-minerotrophic peatland gradient. Journal of Biophysical Research Biogeo-

sciences 111, 1-14.

- Kettunen, R.H., Einola, J.M., Rintala, J.A. (2006) Landfill methane oxidation in engineered soil columns at low temperature. Water, Air, and Soil Pollution 177, 313-334.
- Kightley, D., Nedwell, D.B., Cooper, M. (1995) Capacity for methane oxidation in landfill cover soils measured in laboratory-scale soil microcosms. Applied and Environmental Microbiology 61, 592-601.
- Knowles, R. (2005) Denitrifiers associated with methanotrophs and their potential impact on the nitrogen cycle. Ecological Engineering 24, 441-446.
- Lee, S.-W. (2008) Microbial mitigation of greenhouse gas emissions from landfill cover soils. PhD dissertation, University of Michigan, USA.
- Lee, S.-W., Im, J., DiSpirito, A.A., Bodrossy, L., Barcelona, M.J., Semrau, J.D. (2009) Effect of nutrient and selective inhibitor amendments on methane oxidation, nitrous oxide production, and key gene presence and expression in landfill cover soils: characterization of the role of methanotrophs, nitrifiers, and denitrifiers. Applied Microbiology and Biotechnology 85, 389-403.
- Maurice, C. Lagerkvist, A. (2003) LFG emission measurements in cold climatic conditions: seasonal variations and methane emissions mitigation. Cold Regions Science and Technology 36, 37-46.
- Mer, J.L., Roger, P. (2001) Production, oxidation, emission and consumption of methane by soils: A review. European Journal of Soil Biology 37, 25-50.
- Mor, S., De Visscher, A., Ravindra, K., Dahiya, R.P., Chandra, A., Cleemput, O.V. (2006) Induction of enhanced methane oxidation in compost: Temperature and moisture response. Waste Management 26, 381-388.
- Mosier, A., Wassmann, R., Verchot, L., King, J., PALM, C. (2004) Methane and nitrogen oxide fluxes in tropical agricultural soils: Source, sinks and mechanisms. environment. Development and Sustainability 6, 11-49.
- Park, J.-R., Moon, S., Ahn, Y.M., Kim, J.Y., Nam, K. (2005) Determination of environmental factors influencing methane oxidation in a sandy landfill cover soil. Environmental Technology 26, 93-102.
- Park, S., Brown, K.W., Thomas, J.C. (2002). The effect of various environmental and design parameters on methane oxidation in a model biofilter. Waste Management and Research 20, 434-444.
- Pawlowska, M., Stepniewski, W. (2006) An influence of methane concentration on the methanotrophic activity of a model landfill cover. Ecological Engineering 26, 392-395.
- Qingxian, G., Wupeng, D., Shiqing, L., Zhigang, Z., Enchen, Z., Jianguo, W., Zhenhai, R. (2007) Methane emission from municipal solid waste treatments in China. Advances in Climate Change Research 3, 70-74.
- Reay, D.S., Nedwell, D.B. (2004) Methane oxidation in temperate soils: effects of inorganic N. Soil Biology and Biochemistry 36, 2059-2065.
- Ritzkowski, M., Stegmann, R. (2007) Controlling green-

house gas emissions through landfill in situ aeration. International Journal of Greenhouse Gas Control 1, 281-288.

- Saari, A., Rinnan, R., Martikainen, P.J. (2004) Methane oxidation in boreal forest soils: kinetics and sensitivity to pH and ammonium. Soil Biology and Biochemistry 36, 1037-1046.
- Scheutz, C., Bogner, J. (2003) Comparative oxidation and net emissions of CH₄ and selected non-methane organic compounds in landfill cover soils. Environmental Science and Technology 37:5143-5149.
- Scheutz, C., Kjeldsen, P. (2004) Environmental factors influencing attenuation of methane and hydrochlorofluorocarbons in landfill cover soils. Journal of Environmental Quality 33, 72-79.
- Shangari, S.G., Agamuthu, P. (2012) Enhancing methane oxidation in landfill cover using brewery spent grain as Biocover. Malaysian Journal of Science 31, 91-97.
- Stern, J.C., Chanton, J., Abichou, T., Powelson, D., Yuan, L., Escoriza, S., Bogner, J. (2007) Use of biologically active cover to reduce landfill methane emissions and enhance methane oxidation. Waste Management 27, 1248-1258.
- Streese, J., Stegmann, R. (2003) Microbial oxidation of methane from old landfills in biofilters. Waste Management 23, 573-580.
- Tanthachoon, N., Chiemchaisri, C., Chiemchaisri, W. (2007) Alternative Approach for Encouraging Methane Oxidation in Compost Based Landfill Cover Layer with Vegetation. In: Proceedings of the International Conference on Sustainable Solid Waste Management, 5-7 September, pp. 202-209. Chennai, India.
- Tecle, D., Lee, J., Hasan, S. (2008) Quantitative analysis of physical and geotechnical factors affecting methane emission in municipal solid waste landfill. Environmental Geology 56, 1135-1143.
- Visvanathan, C., Pokhrel, D., Cheimchaisri, W., Hettiaratchi, J.P.A., Wu, J.S. (1999) Methanotrophic activities in tropical landfill cover soils: effect of temperature, moisture content and methane concentration. Waste Management and Research 17, 313-323.
- Wang, Y., Wu, W., Ding, Y., Liu, W., Perera, A., Chen, Y., Devare, M. (2008) Methane oxidation activity and bacterial community composition in a simulated landfill cover soil is influenced by the growth of Chenopodium album L. Soil Biology and Biochemistry 40, 2452-2459.
- Wang, Z.-P., Ineson, P. (2003) Methane oxidation in a temperate coniferous forest soil: effects of inorganic N. Soil Biology and Biochemistry 35, 427-433.
- Whittenbury, R., Phillips, K.C., Wilkinson, J.F. (1970) Enrichment, Isolation and Some Properties of Methaneutilizing Bacteria. Journal of General Microbiology 61, 205-218.
- Willam, G.M., Zobell, C. (1949) The occurrence and characteristic of methane of oxidizing bacteria in marine sediments 58, 463-473.
- Wilshusen, J.H., Hettiaratchi, J.P.A., Visscher, A.D., Saint-

Fort, R. (2004a) Methane oxidation and formation of EPS in compost: effect of oxygen concentration. Environmental Pollution 129, 305-314.

Wilshusen, J.H., Hettiaratchi, J.P.A., Stein, V.B. (2004b) Long-term behavior of passively aerated compost methanotrophic biofilter columns. Waste Management 24, 643-653.

(Received 25 November 2013, revised 13 February 2014, accepted 25 February 2014)