

Journal of information and communication convergence engineering http://jicce.org

J. Inf. Commun. Converg. Eng. 10(3): 264-268, Sep. 2012

Regular Paper

On the Performance Evaluation of Energy-Aware Sleep Scheduling (EASS) in Energy Harvesting WSN (EH-WSN)

Nico N. Encarnacion and Hyunho Yang*, Member, KIICE

Department of Information and Telecommunication Engineering, Kunsan National University, Kunsan 573-701, Korea

Abstract

Tree-based structures offer assured optimal paths from the data source to the sink. Shortest routes are disregarded since these do not consider the remaining energy level of the nodes. This shortens the lifetime of the whole network. Most tree-based routing protocols, although aware of the nodes' energy, do not consider an energy aware sleep scheduling scheme. We propose an energy-aware sleep scheduling (EASS) scheme that will improve the sleep scheduling scheme of an existing tree-based routing protocol. An energy harvesting structure will be implemented on the wireless sensor network. The depth of sleep of every node will be based on the harvested energy.

Index Terms: Wireless sensor network, Tree-based routing, Energy harvesting, Energy-aware sleep scheduling

I. INTRODUCTION

The advances of technology have enabled the fast development of tiny, low power devices capable of performing sensing and communication tasks. In the past decade, sensor networks have emerged and received high attention of many researchers [1]. Over the years, wireless sensor networks have been widely adopted to monitor conditions over large areas [2]. These nodes have been used to monitor physical and environmental properties which include but are not limited to temperature, pressure, motion, luminosity, vibration, water acidity and even toxic levels.

These nodes are left unattended for long durations – years and even decades. In order to prolong the network lifetime, it is necessary to minimize the consumption of energy by individual nodes. Much effort has been put in researches involving efficient energy consumption and researchers have acknowledged that a critical aspect in the design and efficient implementation of wireless sensor networks is to save energy and keep the network functional for as long as possible [3].

One of the techniques that have greatly attracted researchers in the field is tree-based routing for wireless sensor networks. Tree-based routing algorithms are poweraware. Each node chooses a parent node - a node where it transmits its data based on the remaining energy level of the nodes. The tree based algorithm chooses the optimum path based on the remaining energy levels of the nodes by calculating the cost of transmitting and receiving data.

Aside from energy aware algorithms, energy harvesting has also attracted the attention of researchers. Unlike power sources that are fundamentally energy reservoirs, energy harvesting (aka energy scavenging) is a means of powering wireless sensor nodes by harvesting various low grade ambient energy sources such as environmental vibrations, human power, thermal sources, solar, wind energy and their conversion into useable electrical energy [4]. The process simply replenishes the energy of the nodes and lengthens the

Received 04 June 2012, Revised 18 June 2012, Accepted 25 June 2012 *Corresponding Author E-mail: hhyang@kunsan.ac.kr

Open Access http://dx.doi.org/10.6109/jicce.2012.10.3.264

print ISSN:2234-8255 online ISSN:2234-8883

This is an Open Access article distributed under the terms of the Creative Commons Attribution Non-Commercial License (http://creativecommons.org/li-censes/by-nc/3.0/) which permits unrestricted non-commercial use, distribution, and reproduction in any medium, provided the original work is properly cited.

Copyright \odot The Korea Institute of Information and Communication Engineering

lifetime of the network. Combining low-power electronics, capacitors and energy harvesting devices, we can extend the lifetime of the network without relying on the harvested energy or the batteries alone [5].

Even if a harvesting structure is implemented on each sensor, without energy management through sleep scheduling, there is a possibility that some of the nodes will start losing power. This will happen when the nodes are not given enough time to properly replenish their energy or manage it using a sleep scheduling scheme that is aware of its harvested energy. Sleep schedules allow for graceful energy-quality scalability so that the mission lifetime can be extended if the application demands, at the cost of sensing accuracy.

In this paper we propose an energy-aware sleep scheduling (EASS) scheme that identifies the amount of harvested energy. The level of sleep on individual nodes will be based on this harvested energy. The EASS will be implemented on an existing tree-based routing algorithm with an energy harvesting structure.

The rest of this paper is organized as follows. In Section II, the network model, energy model, workload model and energy aware sleep scheduling concept will be discussed. In Section III, the expected outcomes of the proposal will be presented. Finally, Section IV will contain all information regarding the simulation model, expected results and conclusion.

II. SYSTEM MODEL AND METHODS

A. Network Model

An energy harvesting structure is implemented to improve an existing tree-based algorithm [6]. The tree-based algorithm chooses the optimum path based on the remaining energy levels of the nodes. It maintains a main root or branch of nodes to be kept awake for a certain period while the rest of the nodes switch to sleep mode while recharging the batteries.

The functional lifetime of the routing protocol will be greatly optimized by implementing an energy harvesting structure. The paths are chosen by means of the remaining energy levels of the nodes and the cost of sending data from one node to its parent node. By having paths chosen at different times, the energy of any single path will not deplete quickly [7]. This can achieve longer network lifetime as energy is dissipated more equally among all nodes. Network survivability is the main metric of this research.

B. Energy Model

There are many existing devices in the industry today that

are capable of producing electricity by harvesting wasted energy from the environment. Table 1 shows the different power densities of some of the most widely used energy harvesting technologies. Solar energy from direct (outdoor) sunlight performs best when compared to other ambient energy sources.

In this paper, we assume that the sensors are equipped with solar panels. The available environmental energy may vary at a single node. At the same time, there may be variations of the harvested energy for different nodes. This is because the harvested solar energy supply is highly time varying and may not always be sufficient to power the whole network. Another reason could be the placement of the sensors on the deployment environment e.g. some sensors will be in the shade, solar panels not tilted to an optimum angle towards the sun, etc.

In this paper, we focus on spatial variations of environmental energy and assume that each node u has an individual harvesting power rate $p_u > 0$. The solar energy harvesting rate will be calculated based on the power density of the solar cells for both indoor and outdoor usage and the average power consumption of the sensor device for both transmission and receive states. The harvested energy is stored in a storage device (e.g., a supercapacitor) and we denote the stored energy $E_{C,u}$. The maximum battery capacity is define as $E_{M,u}$. We assume the base station has access to an unlimited power source $p_u = +\infty$ [2].

The node u has available energy $E_{C,u}$ to sustain packet processing. If the energy of the node drops below $E_{disable} \ge 0$ the node gets disabled. A disabled node can neither sense nor forward data. If the node has harvested sufficient energy, i.e., $E_{C,u} > E_{enable} > E_{disable}$, the disabled node is enabled again [2].

Table 1. Achievable duty cycle by MICAz with 10 cm² harvesting material [5]

Technology	Power density (µW/cm²)	Energy harvesting rate (mW)	Duty cycle (%)
Vibration – electromagnetic	4.0	0.04	0.05
Vibration – piezoelectric	500	5	6
Vibration - electrostatic	3.8	0.038	0.05
Thermoelectric	60	0.6	0.72
Solar - direct sunlight	3,700	37	45
Solar – indoor	3.2	0.032	0.04

Based on the capacity of the secondary storage devices and the average consumption of the devices, the duty cycle of the harvested energy will also be calculated to replenish the batteries regularly. The duty cycle of the application determines the ratio of the time when harvested energy is used to the time when it is not used (recharging) [8]. We have developed an energy harvesting algorithm to serve the needs of this research. In this algorithm, we were able to come up with a minimum energy harvesting value for a solar energy harvesting device which can enable to node to last for a longer period of time after deployment.

Fig. 1 shows the results of this algorithm. It presents 3 different graphs: 2 of which used energy harvesting and the other one without energy harvesting.

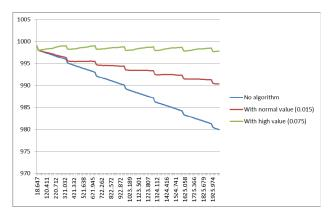


Fig. 1. Energy harvesting simulation outputs with different values.

C. Workload Model

We assume that no data compression or in-network aggregation is performed. Although in-network processing is critical to sensor network lifetime, such process will not be applied here. All packets are forwarded to the base station for processing.

D. Energy Aware Sleep Scheduling

A sleep scheduling scheme will be implemented to each node in the network. When the nodes are classified as "leaf nodes", they will be switched to sleep state and wait for any event to occur to wake up and transmit the data.

Table 2. Useful sleep states for the sensor node

Sleep State	StrongARM	Memory	Sensor, analog- digital converter	Radio
S0	Active	Active	On	Tx, Rx
S2	Idle	Sleep	On	Rx
S3	Sleep	Sleep	On	Rx
S4	Sleep	Sleep	On	Off
S5	Sleep	Sleep	Off	Off

Different levels of sleep consume different amounts of energy and will also require varying amounts of energy when switched back to active state. The deeper the sleep state of a sensor node, the more energy will be required to switch it back to active state to start receiving or transmitting data. The nodes that are switched to a deeper state of sleep are those with higher harvested solar energy. The ones with lower harvested energy will have a lighter state of sleep so that they will require less power when waking up, prioritizing the reception and transmission of data before going back to sleep mode. Before switching into sleep state, the nodes will first determine how much energy has been harvested in the super capacitor. When back to sleep mode, the node will continue replenishing its energy source.

Table 2 enumerates the component power modes corresponding to five different useful sleep states for the sensor node. Each of these node sleep modes corresponds to an increasingly deeper sleep state and is therefore characterized by an increasing latency and decreasing power consumption.

In EASS, the level of sleep will depend on the amount of energy. If a node has more energy, it will be switched to a deep sleep state and switched to a lighter state if otherwise.

```
If (harvested energy>threshold) {
    Node.Sleep_State = 0;
}
If (harvested energy < energy_range_1){
    Node.Sleep_State = 1;
}else if(harvested energy < energy_range_2){
    Node.Sleep_State = 2;
}else if(harvested energy < energy_range_3){
    Node.Sleep_State = 3;
}else if(harvested energy < energy_range_4){
    Node.Sleep_State = 4;
}</pre>
```

III. FUTURE WORK AND EXPECTED RESULTS

Results in [6] shows that when the proposed EASS protocol is compared with the performance of GSP, there's a significant difference in the time when the first nodes start dying. In the simulations in [6], each node was initialized with a residual energy of 2,000 joules. In this case, the proposed protocol has only 5–20% active nodes during the interval when the nodes have not yet started dying, while in the case of GSP, this percentage is about 75% in all cases. As a result, in GSP, the nodes start dying earlier in comparison to the proposed protocol.

When the number of nodes was increased to 500, the first node to become dead in the proposed protocol occurs much later as compared to that in GSP. Results showed that each node loses energy much slowly in the proposed protocol in comparison to that in GSP.

In this experiment, an energy harvesting structure is assumed to be present on each node. The proposed protocol in [6] will be improved by implementing an energy aware sleep scheduling scheme that will determine the level of sleep of each node by analysing the amount of solar energy harvested.

The energy aware sleep scheduling scheme will greatly improve the performance of the network when compared with that in [6]. The following results are expected of the experiment:

- Number of packets delivered will be increased because the nodes have significantly more energy available.
- Number of packets lost will be decreased due to the equal energy consumption among the nodes resulting to fewer node deaths during the network's lifetime.
- 3) Functional lifetime will be increased.

Packet loss will be decreased as well as packet transmission delay due to the fact that the time at which the first nodes start dying is delayed. Implementing an energy harvesting structure will also ensure the availability of almost all of the nodes during the entire existence of the wireless sensor network.

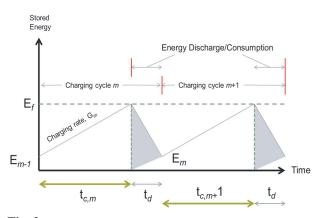


Fig. 2. Energy model concept

The results in Fig. 1 illustrate the energy model concept used in [9] which is shown in Fig. 2. Each charging cycle mis composed of a charging phase (E_m and E_{m-1}), characterized by the charging rate, G_m , and the full energy level, E_f (1,000 joules), and the discharging phase characterized by the power dissipation levels and duration of each consuming component. The charging time in cycle m, $t_{c,m}$, depends on E_f as well as the properties of G_m .

Switching a sensor node from a deeper state of sleep to an active state needs a lot of energy and extra time. This would cause energy overhead and time latency [10]. As a future work, when this energy-aware sleep scheduling scheme is applied to a sensor network, the G_m will be improved greatly for those nodes in a deeper state of sleep. This allows the

node to have more energy to expend during transition between sleep and active states because energy harvesting is put to a maximum.

IV. DISCUSSION AND CONCLUSIONS

In this study, an energy harvesting structure is going to be implemented over a tree-based routing protocol to greatly increase the energy efficiency of the wireless sensor network. A tree structure is formed in wireless sensor network where the sensor nodes are uniformly distributed in an area. A central connection of nodes is formed based on the calculated costs at the beginning of each period. These nodes remain awake for a single period while the other nodes called the leaf nodes put their processors to sleep so as to save energy.

This scheme, when implemented with an energy harvesting structure, will have its performance greatly increased by delaying the time at which the first nodes start dying. This positively affects the throughput of the network as well as decreasing the delay at which data is sent from source to sink.

In [10], the researchers designed a dynamic power management strategy in a sensor node to reduce the power consumption. They also defined 5 sleep states as shown on Table 2 as well as a sleeping policy for the sensor nodes.

In the sleeping policy presented in [10], deepest sleeping probability was determined by an "n-duplicate-covered" method. An "n-duplicate-covered" node means that there are more than (n+1) nodes in that particular area. Contrary to the method of [10], in this research, deepest sleeping state will be determined by identifying the amount of energy harvested.

To the best of our knowledge, this is the first proposal for a sleep scheduling scheme that is aware of the harvested energy. Future work on this proposal will include full implementation of the algorithms and the sleep scheduling scheme. The study should also include improvement in the duty and sleep cycles of the wireless sensors. Careful observation and experimentation on the different amounts of energy consumed by wireless sensors will help researches in improving the cycles at which harvested energy is used for the nodes activities.


ACKNOWLEDGMENTS

This research was supported by the Basic Science Research Program through the National Research Foundation of Korea (NRF) funded by the Ministry of Education, Science and Technology (2012-0008065).

REFERENCES

- S. Rahamatkar, A. Agarwal, V. Sharma, and P. Gupta, "Tree structured time synchronization protocol in wireless sensor network," *Ubiquitous Computing Security Systems*, vol. 4, pp. 712-717, 2009.
- [2] D. Hasenfratz, A. Meier, C. Moser, J. J. Chen, and L. Thiele, "Analysis, comparison, and optimization of routing protocols for energy harvesting wireless sensor networks," *Proceedings of IEEE International Conference on Sensor Networks, Ubiquitous, and Trustworthy Computing*, Newport Beach, CA, pp. 19-26, 2010.
- [3] I. Chatzigiannakis, A. Kinalis, and S. Nikoletseas, "Power conservation schemes for energy efficient data propagation in heterogeneous wireless sensor networks," *Proceedings of the 38th Annual Simulation Symposium*, San Diego, CA, pp. 60-71, 2005.
- [4] C. Kompis and S. Aliwell, "Energy harvesting technologies to enable remote and wireless sensing," Sensor and Instrumentation KTN, London, 1998.
- [5] W. K. G. Seah, Z. A. Eu, and H. P. Tan, "Wireless sensor networks powered by ambient energy harvesting (WSN-HEAP) - Survey and challenges," *Proceedings of 1st International Conference on Wireless Communication, Vehicular Technology, Information Theory and Aerospace & Electronic Systems Technology*, Aalborg, Denmark, pp. 1-5, 2009.

- [6] A. R. Swain, R. C. Hansdah, and V. K. Chouhan, "An energy aware routing protocol with sleep scheduling for wireless sensor networks," *Proceedings of the 24th IEEE International Conference* on Advanced Information Networking and Applications, Perth, WA, pp. 933-940, 2010.
- [7] J. N. Al-Karaki and A. E. Kamal, "Routing techniques in wireless sensor networks: a survey," *IEEE Wireless Communications*, vol. 11, no. 6, pp. 6-28, 2004.
- [8] L. B. Hormann, P. M. Glatz, C. Steger, and R. Weiss, "A system C-AMS simulation environment for the evaluation of energy harvesting wireless sensor networks," *Proceedings of the International Symposium on Performance Evaluation of Computer and Telecommunication Systems*, The Hague, Netherlands, pp. 247-252, 2011.
- [9] H. P. Tan, P. W. Q. Lee, W. K. G. Seah, and Z. A. Eu, "Impact of power control in wireless sensor networks powered by ambient energy harvesting (WSN-HEAP) for railroad health monitoring," *Proceedings of International Conference on Advanced Information Networking and Applications Workshops*, Bradford, UK, pp. 804-809, 2009.
- [10] R. C. Luo, L. C. Tu, and O. Chen, "An efficient dynamic power management policy on sensor network," *Proceedings of the 19th International Conference on Advanced Information Networking and Applications*, Taipei, Taiwan, pp. 341-344, 2005.



Nico N. Encarnacion

graduated from West Visayas State University in Iloilo City, Philippines with a Bachelor's degree in information technology. He is currently earning his Master's degree in information and communications engineering at Kunsan National University studying wireless sensor networks and energy harvesting in the Ubiquitous Systems Laboratory.



Hyunho Yang

received a Bachelor's degree and a Master's degree in electrical engineering from Kwangwoon University, Korea in 1986 and 1990, respectively. He received a Ph.D. degree in information and communication from Gwangju Institute of Science and Technology (GIST) in 2003. Now he is an associate professor of the Department of Information and Telecommunication Engineering, Kunsan National University. His research interests include wireless data communication, ad-hoc networks, and wireless sensor networks.