Potassium Hydroxide-Mediated Cascade Isomerization and Oxy-Michael Addition of 3-(2-Hydroxymethylphenyl)-1-arylprop-2-yn-1-ols Leading to Isobenzofurans

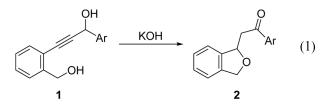
Chan Sik Cho^{†,*} and Sang Chul Shim^{*}

^{*}Research Institute of Industrial Technology, Kyungpook National University, Daegu 702-701, Korea. ^{*}E-mail: cscho@knu.ac.kr Department of Applied Chemistry, College of Engineering, Kyungpook National University, Daegu 702-702, Korea ^{*}E-mail: scshim@knu.ac.kr Received March 8, 2006

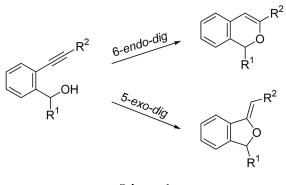
Key Words : 2-Alkynylbenzyl alcohols, Cycloisomerization, Isobenzofurans, Isomerization, Potassium hydroxide

Cycloisomerization for heterocycles has been considered as an attractive method from the viewpoint of atom economy. In connection with this report, 2-alkynylbenzyl alcohols have been used as cycloisomerization precursors for the synthesis of 1,3-dihydroisobenzofurans or 1Hisochromenes (Scheme 1). It was reported by Padwa that 2alkynylbenzyl alcohols having $R^2 = aryl$ group are cycloisomerized to (Z)-1-alkylidene-1,3-dihydroisobenzofurans in 5-exo-dig mode or 1H-isochromenes in 6-endo-dig mode under KOH/MeOH according to the kind of substituents on the aromatic ring of R^{2,1} Sakamoto also disclosed that 2alkynylbenzyl alcohols having $R^2 = aryl$ group are efficiently cycloisomerized in 5-exo-dig mode in preference to 6endo-dig mode under tetrabutylammonium fluoride (TBAF), whereas with that having R^2 = butyl the cyclization directed to 6-endo-dig mode with poor yield.² On the other hand, Gabriele *et al.* have recently reported that 2-alkynylbenzyl alcohols are readily cycloisomerized to 5-exo-dig mode or 6*endo-dig* mode irrespective of R^2 = aryl or alkyl group under palladium-catalyzed neutral conditions, and the cyclization mode is dependent on the substitution pattern of the substrates as well as reaction conditions.³ Under these circumstances, herein this report describes an unusual consecutive isomerization and cycloisomerization (oxy-Michael addition) of 3-(2-hydroxymethylphenyl)-1-arylprop-2-yn-1-ols to 2-(1,3-dihydroisobenzofuran-1-yl)-1-arylethanones under KOH.⁴

First, the isomerization followed by cycloisomerization (oxy-Michael addition) with 3-(2-hydroxymethylphenyl)-1phenylprop-2-yn-1-ol (**1a**, **1**: Ar = Ph) was examined under several conditions (Eq. 1). Typically, **1a** was subjected to isomerize and cyclize in the presence of equimolar amount of KOH to afford 2-(1,3-dihydroisobenzofuran-1-yl)-1phenylethanone (**2a**⁵, **2**: Ar = Ph).⁶ Among the solvents examined at 80 °C, toluene in terms of both yield and conversion revealed to be the solvent of choice. The reaction was monitored until **1a** had disappeared on TLC, which occurred within 1 h. Dioxane could be alternatively used, but the yield of **2a** was lower than when toluene was used (50% yield for 30 min). Performing the reaction in acetonitrile or DMF resulted in unidentifiable complicated mixture, and the reaction in THF did not proceed effectively and the starting **1a** was recovered almost completely. When the reaction was carried out at 25 °C in dioxane, the isomerization and cycliztion did not occur satisfactorily, **1a** being obtained in only 28% yield.



Given the controlled conditions, the isomerization and cycloisomerization of various 3-(2-hydroxymethylphenyl)-1-arylprop-2-yn-1-ols 1, which are readily available from 2iodobenzyl alcohol and 1-aryl-2-propyn-1-ols⁷ under Sonogashira coupling conditions,8 were screened in order to synthesize a wide range of 2-(1,3-dihydroisobenzofuran-1yl)-1-arylethanones 2 (Table 1). With propargyl alcohols (1b-1h) which have various aryl group attached to propargylic carbon the cycloisomerization products (2b-2h) were formed in the range of 34-63% yields (entries 1-8). Here again, the startings were disappeared completely within 1 h on TLC analysis. The product yield was not significantly affected by the electronic nature of the substituent on the aromatic ring attached to propargylic carbon of 1b-1h, whereas the position of that had some relevance to the product yield. On the other hand, the reaction with propargyl alcohol 1i which has an alkyl substituent attached to



Scheme 1

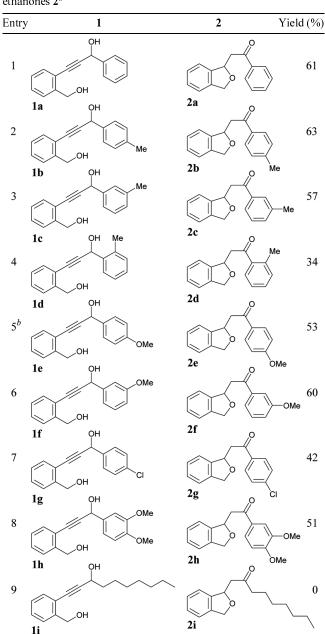
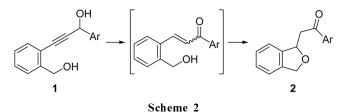


Table 1. Synthesis of 2-(1,3-dihydroisobenzofuran-1-yl)-1-aryl-
ethanones 2^a

^{*a*}All reactions were carried out with **1** (0.3 mmol) and KOH (0.3 mmol) in toluene (3 mL) at 80 °C for 1 h. ^{*b*}In dioxane for 30 min.

propargylic carbon failed to give the cycloisomerization product **2i** (entry 9).

It appears that the reaction proceeds *via* an initial isomerization of 1 to enones and subsequent 5-*exo-trig* cycloisomerization (oxy-Michael addition) (Scheme 2). It is known that several transition metals⁹ such as Pd, Ru, Rh and Ir as well as organic bases¹⁰ isomerize propargylic alcohols to enones or enals.¹¹ It was also reported by several groups that limited halides such as 2-iodopyrimidines, 6-iodouracils, and (chloroarene)Cr(CO)₃ are coupled with propargylic alcohols to give coupled enones *via* isomerization of initial coupled propargylic alcohols under Sonogashira coupling conditions.¹²



In summary, it has been shown that 3-(2-hydroxymethylphenyl)-1-arylprop-2-yn-1-ols undergo cascade isomerization and 5-*exo-trig* cycloisomerization (oxy-Michael addition) to give the corresponding 2-(1,3-dihydroisobenzofuran-1-yl)-1-arylethanones in the presence of KOH. Further study on the synthetic application using the present isomeriztion and oxy-Michael addition is currently under

Experimental Section

investigation.

¹H and ¹³C NMR (400 and 100 MHz) spectra were recorded on a Bruker Avance Digital 400 spectrometer using TMS as an internal standard. Melting points were determined on a Thomas-Hoover capillary melting point apparatus and were uncorrected. The isolation of pure products was carried out via column (silica gel 60, 70-230 mesh, Merck) and thin layer (silica gel 60 GF₂₅₄, Merck) chromatography. 3-(2-Hydroxymethylphenyl)-1-arylprop-2-yn-1-ols were prepared by the reported method.^{4,7,8} Commercially available organic and inorganic compounds were used without further purification except for toluene, which was distilled from calcium hydride.

General procedure for cascade isomerization and Michael addition of 1 leading to 2. A mixture of 1 (0.3 mmol), KOH (0.3 mmol) and toluene (3 mL) was placed in a 5 mL screw-capped vial and allowed to react at 80 °C for 1 h. The reaction mixture was filtered through a short silica gel column (ethyl acetate) to eliminate inorganic salts and concentrated under reduced pressure. The residual mixture was separated by thin-layer chromatography (silica gel, ethyl acetate-hexane mixture) to give 2. The compounds prepared by the above procedure were characterized spectroscopically as shown below.

2-(1,3-Dihydroisobenzofuran-1-yl)-1-phenylethanone (2a).⁵ Solid (hexane-chloroform); mp 80-81 °C; ¹H NMR (CDCl₃, 400 MHz) δ 3.34 (dd, J = 5.0 and 16.6 Hz, 1H), 3.54 (dd, J = 7.0 and 16.6 Hz, 1H), 5.07-5.17 (m, 2H), 5.89-5.92 (m, 1H), 7.22-7.31 (m, 4H), 7.43-7.47 (m, 2H), 7.54-7.58 (m, 1H), 7.97-8.00 (m, 2H); ¹³C NMR (CDCl₃, 100 MHz) δ 45.8, 72.8, 80.3, 121.2, 121.7, 127.6, 127.9, 128.5, 128.8, 133.4, 137.3, 139.4, 141.6, 198.0.

2-(1,3-Dihydroisobenzofuran-1-yl)-1-(4-methylphenyl)ethanone (2b). Solid (hexane-chloroform); mp 70-73 °C; ¹H NMR (CDCl₃, 400 MHz) δ 2.40 (s, 3H), 3.31 (dd, J = 5.0 and 16.6 Hz, 1H), 3.51 (dd, J = 7.5 and 16.6 Hz, 1H), 5.06-5.17 (m, 2H), 5.88-5.91 (m, 1H), 7.22-7.31 (m, 6H), 7.89 (d, J = 8.5 Hz, 2H); ¹³C NMR (CDCl₃, 100 MHz) δ 22.1, 45.9, 73.0, 80.6, 121.4, 121.9, 127.8, 128.1, 128.8, 129.7, 135.0, 778 Bull. Korean Chem. Soc. 2006, Vol. 27, No. 5

139.7, 141.9, 144.5, 197.8. Anal. Calcd for $C_{17}H_{16}O_2$: C, 80.93; H, 6.39. Found: C 80.59, H 6.39.

2-(1,3-Dihydroisobenzofuran-1-yl)-1-(3-methylphenyl)ethanone (2c). Sticky solid; ¹H NMR (CDCl₃, 400 MHz) δ 2.41 (s, 3H), 3.34 (dd, J= 5.1 and 16.7 Hz, 1H), 3.54 (dd, J= 7.3 and 16.7 Hz, 1H), 5.08-5.18 (m, 2H), 5.89-5.92 (m, 1H), 7.23-7.39 (m, 6H), 7.77-7.80 (m, 2H); ¹³C NMR (CDCl₃, 100 MHz) δ 21.8, 46.1, 73.0, 80.6, 121.4, 121.9, 125.9, 127.9, 128.2, 128.9, 129.2, 134.5, 137.5, 138.8, 139.6, 141.9, 198.5; HRMS Calcd for C₁₇H₁₆O₂ 252.1150, found 252.1148.

2-(1,3-Dihydroisobenzofuran-1-yl)-1-(2-methylphenyl)ethanone (2d). Viscous oil; ¹H NMR (CDCl₃, 400 MHz) δ 2.54 (s, 3H), 3.31 (dd, J= 4.8 and 16.5 Hz, 1H), 3.42 (dd, J= 7.5 and 16.5 Hz, 1H), 5.05-5.13 (m, 2H), 5.84-5.87 (m, 1H), 7.24-7.29 (m, 6H), 7.34-7.38 (m, 1H), 7.66 (d, J = 7.5 Hz, 1H); ¹³C NMR (CDCl₃, 100 MHz) δ 21.8, 48.8, 73.0, 80.8, 121.4, 121.8, 126.0, 127.8, 128.1, 129.3, 131.8, 132.4, 138.2, 138.9, 139.7, 141.8, 202.1.

2-(1,3-Dihydroisobenzofuran-1-yl)-1-(4-methoxyphenyl)ethanone (2e). Solid (hexane-chloroform); mp 106 °C; ¹H NMR (CDCl₃, 400 MHz) δ 3.29 (dd, J = 5.0 and 16.2 Hz, 1H), 3.50 (dd, J = 7.3 and 16.2 Hz, 1H), 3.87 (s, 3H), 5.07-5.17 (m, 2H), 5.87-5.91 (m, 1H), 6.93 (d, J = 9.0 Hz, 2H), 7.23-7.31 (m, 4H), 7.98 (d, J = 9.0 Hz, 2H); ¹³C NMR (CDCl₃, 100 MHz) δ 45.7, 55.9, 73.0, 80.7, 114.1, 121.4, 121.9, 127.8, 128.1, 130.6, 131.0, 139.6, 142.0, 164.0, 196.7. Anal. Calcd for C₁₇H₁₆O₃: C, 76.10; H, 6.01. Found: C, 75.82; H, 6.00.

2-(1,3-Dihydroisobenzofuran-1-yl)-1-(3-methoxyphenyl)ethanone (2f). Sticky solid; ¹H NMR (CDCl₃, 400 MHz) δ 3.34 (dd, J = 5.0 and 16.6 Hz, 1H), 3.53 (dd, J = 7.2 and 16.6 Hz, 1H), 3.85 (s, 3H), 5.07-5.18 (m, 2H), 5.88-5.91 (m, 1H), 7.11 (dd, J = 2.7 and 8.2 Hz, 1H), 7.23-7.30 (m, 4H), 7.36 (t, J = 7.9 Hz, 1H), 7.52-7.56 (m, 2H); ¹³C NMR (CDCl₃, 100 MHz) δ 46.2, 55.9, 73.1, 80.6, 112.7, 120.3, 121.4, 121.5, 121.9, 127.9, 128.2, 130.0, 138.8, 139.6, 141.8, 160.2, 198.2.

2-(1,3-Dihydroisobenzofuran-1-yl)-1-(4-chlorophenyl)ethanone (2g). Solid (hexane-chloroform); mp 85-87 °C; ¹H NMR (CDCl₃, 400 MHz) δ 3.31 (dd, J = 5.0 and 16.6 Hz, 1H), 3.50 (dd, J = 7.5 and 16.6 Hz, 1H), 5.07-5.16 (m, 2H), 5.86-5.89 (m, 1H), 7.23-7.32 (m, 4H), 7.43 (d, J = 8.5 Hz, 2H), 7.92 (d, J = 8.5 Hz, 2H); ¹³C NMR (CDCl₃, 100 MHz) δ 46.0, 73.1, 80.5, 121.5, 121.8, 127.9, 128.3, 129.3, 130.1, 135.8, 139.6, 140.1, 141.6, 197.1.

2-(1,3-Dihydroisobenzofuran-1-yl)-1-(3,4-dimethoxyphenyl)ethanone (2h). Solid (hexane-chloroform); mp 97Notes

100 °C; ¹H NMR (CDCl₃, 400 MHz) δ 3.30 (dd, J = 5.0 and 16.6 Hz, 1H), 3.52 (dd, J = 7.3 and 16.6 Hz, 1H), 3.93 (s, 3H), 3.94 (s, 3H), 5.07-5.17 (m, 2H), 5.88-5.91 (m, 1H), 6.88 (d, J = 8.0 Hz, 1H), 7.23-7.31 (m, 4H), 7.59-7.61 (m, 2H); ¹³C NMR (CDCl₃, 100 MHz) δ 45.5, 56.4, 56.5, 73.0, 80.8, 110.4, 110.6, 121.4, 121.9, 123.5, 127.8, 128.1, 130.8, 139.6, 141.9, 149.4, 153.8, 196.8. Anal. Calcd for C₁₈H₁₈O₄: C, 72.47; H, 6.08. Found: C, 72.28; 6.26.

Acknowledgment. The present work was supported by the Korea Research Foundation Grant funded by Korea Government (MOEHRD, Basic Research Promotion Fund) (KRF-2005-015-C00264). C.S.C. gratefully acknowledges a Research Professor Grant of Kyungpook National University (2005).

References

- Padwa, A.; Krumpe, K. E.; Weingarten, M. D. J. Org. Chem. 1995, 60, 5595.
- Hiroya, K.; Jouka, R.; Kameda, M.; Yasuhara, A.; Sakamoto, T. *Tetrahedron* 2001, 57, 9697.
- 3. Gabriele, B.; Salerno, G.; Fazio, A.; Pittelli, R. *Tetrahedron* 2003, 59, 6251.
- 4. It is reported that Jones oxidation of 3-(2-hydroxymethylphenyl)-1-arylprop-2-yn-1-ols led to (*E*)-3-alkylidene isobenzofuran-1(3*H*)-ones: Mukhopadhyay, R.; Kundu, N. G. *Tetrahedron* **2001**, 57, 9475.
- 5. Suwa, T.; Nishino, K.; Miyatake, M.; Shibata, I.; Baba, A. *Tetrahedron Lett.* **2000**, *41*, 3403.
- For our recent report on consecutive isomerization and cyclization: (a) Cho, C. S.; Lee, N. Y.; Kim, T.-J.; Shim, S. C. J. *Heterocyclic Chem.* 2004, *41*, 409. (b) Cho, C. S. J. Organomet. *Chem.* 2005, 690, 4094.
- Bagley, M. C.; Bashford, K. E.; Hesketh, C. L.; Moody, C. J. J. Am. Chem. Soc. 2000, 122, 3301.
- 8. Sonogashira, K. J. Organomet. Chem. 2002, 653, 46 and references cited therein.
- (a) Lu, X.; Ji, J.; Guo, C.; Shen, W. J. Organomet. Chem. 1992, 428, 259. (b) Shvo, Y.; Blum, Y.; Reshef, D. J. Organomet. Chem. 1982, 238, C79. (c) Tsuji, Y.; Yokoyama, Y.; Huh, K.-T.; Watanabe, Y. Bull. Chem. Soc. Jpn. 1987, 60, 3456. (d) Ma, D.; Lu, X. J. Chem. Soc., Chem. Commun. 1989, 890. (e) Trost, B. M.; Livingston, R. C. J. Am. Chem. Soc. 1995, 117, 9586. (f) Saiah, M. K. E.; Pellicciari, R. Tetrahedron Lett. 1995, 36, 4497. (g) Ma, D.; Lu, X. Tetrahedron Lett. 1989, 30, 2109.
- (a) Arcadi, A.; Cacchi, S.; Marinelli, F.; Misti, D. *Tetrahedron Lett.* **1988**, *29*, 1457. (b) Ishikawa, T.; Mizuta, T.; Hagiwara, K.; Aikawa, T.; Kudo, T.; Saito, S. *J. Org. Chem.* **2003**, *68*, 3702.
- We already reported on the isomerization of 1,3-diarylprop-2-yn-1-ols to chalcones in the presence of KOH: Cho, C. S.; Seok, H. J.; Shim, S. C. *Bull. Korean Chem. Soc.* 2005, *26*, 1107.
- (a) Minn, K. Synlett 1991, 115. (b) Kundu, N. G.; Das, P. J. Chem. Soc., Chem. Commun. 1995, 99. (c) Müller, T. J. J.; Ansorge, M.; Aktah, D. Angew. Chem., Int. Ed. 2000, 39, 1253.