Catalytic Dehydration of Methanol to Dimethyl Ether (DME) over Solid-Acid Catalysts

Ki-Won Jun,* Hye-Soon Lee, Hyun-Seog Roh, and Sang-Eon Park*

Catalysis Center for Molecular Engineering, Korea Research Institute of Chemical Technology, P.O. Box 107, Yuseong, Daejeon 305-600, Korea Received November 23, 2001

The conversion of methanol to dimethyl ether (DME) has been carried out over γ alumina, silica-alumina, and modified γ alumina catalysts. Especially, the water effect has been investigated on purpose to develop a suitable catalyst for one-step synthesis of DME from CO₂ hydrogenation. The γ Al₂O₃ modified with 1 wt% silica is more active and less deactivated by water than unmodified one. CO₂ has no effect on catalytic dehydration of methanol to DME.

Keywords : Methanol, Dehydration, Dimethylether, Solid-acid catalyst.

Introduction

In recent years, DME has received attention as an alternative, clean diesel fuel because of its thermal efficiencies equivalent to traditional diesel fuel, lower NO_x emission, near-zero smoke and less engine noise.^{1.2} DME is also used as a raw material for making chemicals and aerosol propellant such as hair spray, shaving cream to replace ozonedestroying chlorofluorocarbons (CFC).² Recently, the process of direct synthesis of DME from syngas has received much attention during twenty years and researchers at Haldor Topsoe have developed a hybrid catalyst by the addition of specially treated H-ZSM-5 to the traditional Cu/ZnO/Al₂O₃ methanol synthesis catalyst.^{3,4} In contrast to the process of DME production from syngas, since CO₂ hydrogenation to DME produces a large amount of water in both methanol synthesis and CO synthesis (reaction 1, 2), 5-8 the water can deactivate the catalyst.

$$CO_2 + 3H_2 \rightarrow CH_3OH + H_2O \tag{1}$$

$$CO_2 + H_2 \rightarrow CO + H_2O \tag{2}$$

$$2CH_3OH \rightarrow CH_3OCH_3 + H_2O \tag{3}$$

Xu *et al.* reported that most of the tested solid-acids deactivated in the presence of water during methanol to DME reaction.² Water is believed to block the active sites for methanol consumption through competitive adsorption with methanol on the catalyst surface.² Therefore, it is necessary to develop the catalyst having good resistance to the water produced from CO₂ hydrogenation or CO₂ rich syngas. The aim of the present study is to evaluate the various solid-acid catalysts to develop a suitable catalyst for one-step synthesis of dimethylether from CO₂ hydrogenation, especially stable for high partial pressure of water.

Experimental Section

Catalyst preparation. Two kinds of γ -alumina were used in this study. One was commercial-grade (strem chemicals, 97.7%) and the other was prepared by using Boehmite (CATAPAL-B). These alumina catalysts were calcined at 823 K under flowing dry air for 4 h. Commercial SiO₂-Al₂O₃ catalyst (Aldrich, 24 wt% SiO₂) was also used. Modified γ -Al₂O₃ catalysts were prepared by the impregnation method with the appropriate amount of H₃BO₄ (Shinyo pure chemicals, 99.5%), ZrO(NO₃)₂·6H₂O (Aldrich, 98%), and colloidal silica (Aldrich, 40 wt% SiO₂ solution), respectively. The resultant materials were dried at 393 K overnight followed by calcination in air at 823 K for 4 h.

Reactor system. Methanol dehydration was carried out in a fixed-bed reactor (8 mm inner diameter, 30 cm length) made of stainless steel tube. In a typical experiment, each catalyst (0.1 g, 50-70 mesh) mixed with 1 g of quartz sand was loaded in the reactor. Before the reaction, the catalyst was activated in a stream of pure N_2 at 623 K for 4 h under atmospheric pressure. Methanol was introduced by a syringe pump. The products were analyzed by a gas chromatography equipped with thermal conductivity and flame ionization detectors.

Results and Discussion

Characteristics. Table 1 summarizes the specific BET surface areas, pore volumes and pore diameters of the catalysts employed in this study. The prepared γAl_2O_3 has higher surface area than commercial one. The commercial γAl_2O_3 catalysts modified with B_2O_3 , ZrO_2 , or SiO₂ have somewhat lower BET surface areas than the original one. However, the modified γAl_2O_3 catalysts prepared using boehmite have relatively higher BET surface areas than the unmodified γAl_2O_3 catalyst prepared from boehmite. It was confirmed that all the γAl_2O_3 and modified γAl_2O_3 catalysts have the same XRD patterns.

Catalytic reaction. From the industrial point of view,

^{*}To whom all correspondence should be addressed. e-mail: kwjun @krict.re.kr or separk@krict.re.kr

Table 1. The BET surface area of γ -alumina and modified γ -alumina catalysts

Catalyst	Surface area (m²/g)	Pore volume (cc/g)	Pore diameter (Å)
γ -Al ₂ O ₃ (S)	161.5	0.478	118.3
$\gamma \text{-Al}_2\text{O}_3(\text{B})$	179.4	0.507	112.9
$B_2O_3/\gamma Al_2O_3(S)$	155.7	0.458	117.6
$B_2O_3/\gamma Al_2O_3(B)$	217.7	0.356	65.6
ZrO_{2}/γ - $Al_{2}O_{3}(S)$	159.0	0.453	113.9
$ZrO_{2}/\gamma Al_{2}O_{3}\left(B ight)$	253.4	0.451	71.1
$SiO_{2}/\gamma Al_{2}O_{3}\left(S ight)$	160.3	0.475	118.6
$SiO_{2}/\gamma Al_{2}O_{3}\left(B ight)$	206.8	0.472	91.2

S: denotes commercial ${\cal P}Al_2O_3$ purchased from Strem. B: denotes ${\cal P}Al_2O_3$ prepared from Boehmite.

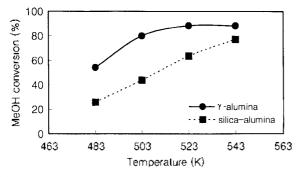


Figure 1. Methanol conversion vs. reaction temperature over γ -Al₂O₃ and SiO₂/Al₂O₃ (N₂ = 60 mL/min, P_{MeOH} = 101.2 Torr, catalyst loading = 0.5 g).

 γ -Al₂O₃ and SiO₂-Al₂O₃ are easily available among the solid-acid catalysts. Consequently, these two catalysts were employed in methanol dehydration reaction. Figure 1 shows the methanol dehydration reaction at different temperatures over γ -Al₂O₃ and 24 wt% SiO₂/Al₂O₃. The partial pressure of methanol was fixed at *ca*. 101.2 Torr. The methanol conversion increased with increasing temperature from 483 K to 543 K. In the case of commercial γ -Al₂O₃ catalyst, methanol conversion reaches the equilibrium value at 523 K.

It is well known that the acidity of SiO₂-Al₂O₃ depends on the calcination temperature. To investigate the effect of the calcination temperature, the reaction was conducted over commercial 24% SiO₂-Al₂O₃ catalysts at different calcination temperatures (Figure 2). It was confirmed that better activity was obtained at higher calcination temperature. This is possibly due to the change of both hydrophilicity and acidity. Generally, dehydroxylated SiO₂-Al₂O₃ becomes rather hydrophobic resulting in the decrease of sorption capacity of water.² Water blocks the active sites for methanol dehydration through competitive adsorption with methanol on the catalyst surface.² This is why the catalyst calcined at lower temperature showed lower activity. Besides, the high temperature calcination may change the strength of the acidity.

To test the stability with time on stream, methanol dehydration reaction was conducted over two commercial catalysts for 100 h. As shown in Figure 3, γ -Al₂O₃ exhibited stable activity for 100 h at 523 K. In the case of SiO₂-Al₂O₃,

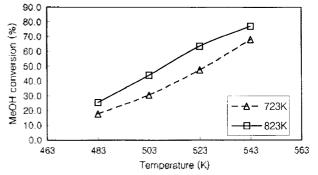


Figure 2. The effect of calcination temperature on methanol dehydration over SiO_2/Al_2O_3 (N₂ = 60 mL/min, P_{MeOH} = 101.2 Torr, catalyst loading = 0.5 g).

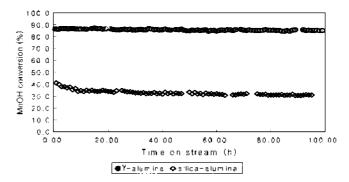


Figure 3. Catalytic stability test of γ -Al₂O₃ and SiO₂/Al₂O₃ (N₂ = 60 mL/min, P_{MeOH} = 101.2 Torr, T = 523 K, catalyst loading = 0.5 g).

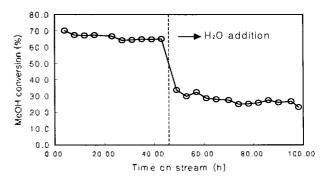


Figure 4. The effect of water on methanol dehydration over γ -Al₂O₃ (N₂ = 60 mL/min, P_{MeOH} = 101.2 Torr without water; P_{MeOH} = 67.5 Torr, P_{H2O} = 65.1 Torr; T = 523 K, catalyst loading = 0.1 g).

methanol conversion slightly decreased in the initial stage, but the stable activity was maintained after 10 h. Xu *et al.*² reported that γ -Al₂O₃ showed an initial deactivation in the first 10 h. This result is different from ours. This is likely due to the difference in the kind of the commercial γ -Al₂O₃ catalysts used.

To survey the effect of water on the catalytic activity of γ -Al₂O₃, water was introduced to the reactant with the partial pressure of 65 Torr. As shown in Figure 4, the activity of γ -Al₂O₃ significantly decreased by the addition of water. These results are consistent with others. Xu *et al.* reported that water has a poisoning effect on the catalytic activity for

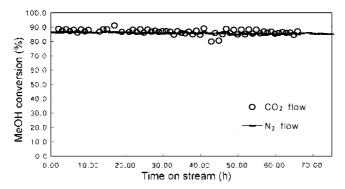


Figure 5. The effect of CO₂ on methanol dehydration over γ -Al₂O₃ (N₂ = 60 mL/min, P_{MeOH} = 101.2 Torr, T = 523 K, catalyst loading = 0.5 g).

DME formation.² Water molecules seem to preoccupy acid sites on catalyst and prevent methanol from being adsorbed onto the sites. Lewis acid-site can be changed to Brönsted acid-site in the presence of water. It is also known that Brönsted acid-site on γ -Al₂O₃ is very weak.⁹ Moreover, kinetic data confirm that activation energy increases with the addition of water, possibly due to the blocking of the active sites by water. At high water coverage, the heat of water adsorption on γ -Al₂O₃ is known to be approximately 16 kcal/mol,¹⁰ consistent with the increase in activation energy for DME synthesis. In addition, when water is added to the reaction system, the equilibrium shifts backward. Therefore, the presence of large amount of water will clearly retard the methanol dehydration activity.

To investigate the effect of CO₂, a weak acid, on the catalytic activity of γ -Al₂O₃, CO₂ was used as a carrier gas instead of N₂. As shown in Figure 5, CO₂ has no effect on methanol dehydration over γ -Al₂O₃. This result suggests the absence of high basic, active sites on the surface, in good agreement with Xu *et al.*'s result.²

To see the effect of contact time, methanol dehydration reaction was carried out with the change of catalyst amount at 523 K. According to Figure 6, it is clear that γAl_2O_3 reaches the thermodynamic equilibrium above the catalyst amount of 0.5 g. In the presence of water (water pressure = 65 Torr), more than 1 g catalyst is necessary to reach the

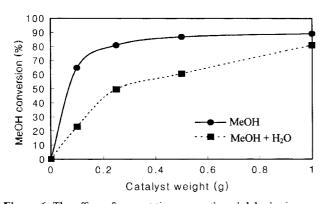


Figure 6. The effect of contact time on methanol dehydration over γ -Al₂O₃ (N₂ = 60 mL/min, P_{MeOH} = 101.2 Torr without water; P_{MeOH} = 67.5 Torr, P_{H2O} = 65.1 Torr; T = 523 K).

equilibrium conversion. In other words, methanol conversion increases with increasing the amount of catalyst and does not reach the equilibrium value in the presence of water. This suggests that the decrease of methanol conversion in the presence of water is not due to the equilibrium limit but mainly due to the catalyst deactivation.

According to the above results, it can be expected that the amount of water adsorbed should be decreased to achieve better activity over γ -Al₂O₃. Thus, γ -Al₂O₃ was *in-situ* pretreated at 623 K for 4 h under N₂ atmosphere to remove the water adsorbed on the catalyst surface before the reaction. Temperature was fixed at 623 K because the temperature is the high limit allowable in DME synthesis, over which temperature the formation of hydrocarbons as by-products is inevitable. Table 2 summarizes the results. In the absence of water, the conversion of pretreated catalyst was 22% higher than that of untreated catalyst. Also in the presence of water, the conversion of pretreated catalyst was higher than that of untreated catalyst by 9%.

Modification of \gamma Al_2O_3. To improve the catalytic performance, the commercial γAl_2O_3 was modified with B, Zr, and Si, respectively. The prepared γAl_2O_3 from Boehmite was also modified with the same component. Table 3 summarizes the activity comparison over various modified γAl_2O_3 catalysts. B₂O₃-modified catalysts showed rather lower activities but ZrO₂-modified catalysts showed almost similar performances in comparison with unmodified γAl_2O_3 . However, SiO₂-modified catalysts showed better performance

 Table 2. The effect of pretreatment on methanol dehydration over

 %alumina

	Methanol conversion (%)		Activity loss
	Without H ₂ O (A)	With $H_2O(B)$	1-B/A (%)
Pretreated (C)	65.1	23.1	64.5
Untreated (D)	43.1	13.7	68.2
D/C (%)	66.2	59.3	

Conditions: N₂ flow rate = 60 mL/min, P_{MeOH} = 101.2 Torr (with H₂O addition: P_{MeOH} = 67.5 Torr, P_{H2O} = 65.1 Torr), catalyst loading = 0.1 g, T = 523 K. **in-situ* pretreatment at 623 K for 4 h under N₂ atmosphere.

Table 3. Methanol dehydration over γalumina and modifiedγalumina catalysts

Cataluat	Methanol conversion (%)		
Catalyst	Without H ₂ O	With H ₂ O	
γAl2O3 (S)	63.7	22.4	
$\gamma Al_2O_3(B)$	60.4	22.2	
5% ZrO ₂ /γ-Al ₂ O ₃ (S)	60.3	20.5	
5% ZrO ₂ /γ-Al ₂ O ₃ (B)	62.8	19.5	
5% B ₂ O ₃ /γ-Al ₂ O ₃ (S)	49.1	20.7	
5% B ₂ O ₃ /γ-Al ₂ O ₃ (B)	50.4	15.5	
5% SiO ₂ /γ-Al ₂ O ₃ (S)	72.0	29.5	
5% SiO ₂ /γ-Al ₂ O ₃ (B)	69.7	22.7	

Conditions: N₂ flow rate = 60 ml/min, P_{MeOH} = 101.2 Torr (with H₂O addition: P_{MeOH} = 67.5 Torr, P_{H2O} = 65.1 Torr), catalyst loading = 0.1 g, T = 523 K.

Table 4. Methanol dehydration over silica-modified γ alumina eatalysts

Catalant	Methanol conversion (%)		
Catalyst	Without H ₂ O	With H ₂ O	
γ-Al ₂ O ₃ (S)	63.7	22.4	
$\gamma Al_2O_3(B)$	60.4	22.2	
1% SiO ₂ /γ-Al ₂ O ₃ (S)	74.4	37.5	
1% SiO ₂ /7-Al ₂ O ₃ (B)	70.0	28.4	
5% SiO ₂ /7-Al ₂ O ₃ (S)	72.0	29.5	
5% SiO ₂ /7-Al ₂ O ₃ (B)	69.7	22.7	
10% SiO ₂ / <i>γ</i> -Al ₂ O ₃ (S)	71.7	27.1	
10% SiO ₂ /γ-Al ₂ O ₃ (B)	55.8	21.7	

Conditions: N_2 flow rate = 60 mL/min, P_{MeOH} = 101.2 Torr (with H₂O addition: P_{MeOH} = 67.5 Torr, P_{H2O} = 65.1 Torr), catalyst loading = 0.1 g, T = 523 K.

than the untreated γ -Al₂O₃ in terms of methanol conversion and water resistance. Therefore, the effect of SiO₂ content was studied to find out the optimum SiO₂ content and the results are summarized in Table 4. Among the SiO₂modified γ -Al₂O₃ catalysts, 1 wt% SiO₂/ γ -Al₂O₃ exhibited the best conversion irrespective of the presence of water. As a result, it was found that 1 wt% SiO₂/ γ -Al₂O₃ has improved catalytic performance as well as water resistance.

Conclusions

The γ -Al₂O₃ catalyst is active and stable in methanol

dehydration to DME. The presence of water significantly deactivates γAl_2O_3 , possibly due to blocking the active sites by water. The catalytic performance of γAl_2O_3 can be improved by the pretreatment at high temperature in N₂ atmosphere by removing water adsorbed on the surface. CO₂ has no effect in catalytic dehydration of methanol. Among the modified γAl_2O_3 catalysts, SiO₂-modified catalyst shows the improved catalytic performance. Especially, 1 wt% SiO₂/ γAl_2O_3 exhibits the best methanol conversion as well as improved water resistance.

References

- 1. Rouhi, A. M. Chem. Eng. News 1995, May 29.
- Xu, M.; Lunsford, J. H.; Goodman, D. W.; Bhattacharyya, A. Appl. Catal. A 1997, 149, 289.
- 3. Haldor Topsoe, U.S. Patent 4,536,485, 1993.
- 4. Haldor Topsoe, U.S. Patent 5,189,203, 1993.
- Jun, K.-W.; Rama Rao, K. S.; Jung, M.-H.; Lee, K.-W. Bull. Korean Chem. Soc. 1998, 19, 466.
- Jun, K.-W.; Shen, W.-J.; Lee, K.-W. Bull. Korean Chem. Soc. 1999, 20, 993.
- Shen, W.-J.; Jun, K.-W.; Choi, H.-S.; Lee, K.-W. Korean J. Chem. Eng. 2000, 17, 210.
- Tao, J.-L.; Jun, K.-W.; Lee, K.-W. Appl. Organomet. Chem. 2001, 15, 105.
- Gates, B. C. In *Catalytic Chemistry*; John Wiley & Sons: New York, 1992; p 323.
- Hendriksen, B. A.; Pearce, D. R.; Rudham, R. J. Catal. 1972, 24, 82.