Diazotization of 6-acetamido-7-amino-5,8-quinosalinedione gave another ring closure compound, H-triazo[4,5-g]quinosaline-4,9-dione (14) (Scheme 3). 6-Acetamido-7-amino-5,8-quinosaline dione was synthesized from 6,7-diamino-5,8-quinosalinedione. Diaminoquinone was formed by amination of dichloroquinone with ammonia readily. However, 1 reacted with ammonia to yield 6,7-dichloro-5,8-quinosalinol which was a reducted compound.

The compound 1 showed the different reactivity from 2,3-dichloro-1,4-naphthoquinone and 6,7-dichloro-5,8-quinolinedione in some reactions. It was probably caused by electronic effects. A comparison of electron densities in quinolinedione and quinoxalinedione was showed in Figure 1 and Figure 2. The B ring in quinoxalinedione has more positive charge than quinolinedione even though there was one nitrogen difference between them. The electron distribution in heterocycles appeared to affect the reactivity.

The intercalation of compounds with human DNA was the insertion of a planar part of a molecule between two stacked base pairs. The molecule must have 3-4 planar rings and the intercalation complex was parallel to the axis of the helix for an ideal intercalation. We synthesized angular and planar heterocyclic compounds that had 3-4 rings and drew intercalation complexes of synthetic compounds by molecular modeling. As expected, the intercalation complex of planar heterocyclic compound (9) between GC/GC base pairs was parallel to the axis of the helix (Figure 3). However, DNA intercalation complex of angular heterocyclic compound (6) between GC/GC base pairs did not show the optimum intercalation (Figure 4). So, the planar heterocyclic compound was expected to have antitumor activity.

Acknowledgement. This work was partially supported by Korea Science Engineering Foundation (KOSEF) and Ministry of Science and Technology (MOST). The authors, wish to thank II Dong Pharm. Co. for its donation of Chair Fund to KIST.

References

- Shaikh, I. A.; Johnson, F.; Grollman, A. P. J. Med. Chern. 1986, 29, 1329.
- Han, G.; Shin, K. J.; Kim, D. C.; Yoo, K. H.; Kim, D. J.; Park, S. W. Heterocycles 1996, 43, 2495.
- 3. Kutyreve, A. A.; Moskva, V. V. Russian Chemical Reviews 1991, 60(1), 72.
- Zincke, Th.; Schmidt, M. Justus Liebigs Ann. Chem. 1895, 286, 27.
- Vanallan, J. A.: Reynolds, G. A. J. Org. Chem. 1963, 28, 1019.
- 6. In Houben-wevl Chinone Teil II: Vol. VII/3a, p 385.
- Kallmayer, H. J.; Seyfang, K. H. Arch. Pharm. (Weinheim) 1980, 313, 603.
- 8. Kallmayer, H. J.; Seyfang, K. Arch. Pharm. (Weinheim) 1983, 316, 283.
- 9. Kallmayer, H. J. Arch. Pharmaz. 1974, 307, 806.
- Fieser, L. F.; Martin, E. L. J. Am. Chem. Soc. 1935, 57, 1844
- 11. In Houben-weyl Chinone Teil II: Vol. VII/3a, p 559.
- 12. Berman, H. M.: Young, P. R. *Annu. Rev. Biophys. Bioeng.* **1981**, *20*, 87.
- Balaji, V. N.; Dixon, J. S.; Smith, D. H.; Venkataraghavan, R.; Murdock, K. C.; Ann, N. Y. *Acad. Sci.* 1985, 439, 140.

The Molecular Mechanics Evaluation of the Stability of Bridgehead Olefins Containing Medium Rings

Jang-Seob Kim

Department of Chemistry, Taegu University, Kyungsan, Kyungbuk 712-714, Korea Received December 7, 1996

The stability of bridgehead olefins containing 8 and 10 membered rings has been investigated by the MMX molecular mechanics calculation together with the GMMX conformational searching program. A number of 'hyperstable' bridgehead olefins, which have negative olefin strain values, have been found from the calculated values of strain energy and olefin strain for the series of *in-* and *out-* bicyclo[n.3.3]alk-1-ene and *in-* and *out-* bicyclo[n.4.4]alk-1-ene (n=1 to 8). For the bridgehead olefins with 'out' topology, hyperstable olefins were found in the systems having cyclononene or larger rings. For the bridgehead olefins with 'in' topology, hyperstable olefins were found in the systems having cyclodecene or larger rings.

Introduction

Double bonds at the bridgehead positions have been regarded as unstable and synthetically less accessible. This idea has been known as Bredt's rule, which states that the elimination to give a double bond in a bridged bicyclic system

always leads away from the bridgehead position. Since the pioneering study by Bredt extensive research efforts have been made toward the synthesis, structural study, reactivity, and mechanistic study of strained bridgehead olefins. A number of review articles are now available. Most research efforts on the bridgehad olefins, however, have

been directed toward strained smaller cyclic systems. The chemistry of larger ring bridgehead olefins has not been known much and awaits active research. Thus, the continuous interest of the author in the bridgehead olefins' has led to explore the large bridgehead olefins.

It is expected that the unavoidable strain involved in the smaller ring bridgehead olefin could be relieved as the ring size becomes larger. To one extreme, when a bridgehead olefin has infinitely large rings, the bridgehead double bond could be considered as a normal acyclic double bond. In case that ring sizes are neither small nor very large, the situation is somewhat complicated. In certain ranges of ring size, bridgehead double bonds become very stable, even more stable than normal acyclic double bonds. This new class of olefins were named 'hyperstable olefins' as Maier

and Schleyer. According to their definition, hyperstable olefins contain less strain than the parent hydrocarbons and have negative olefin strain values. Such olefins should be unreactive. Their reduced reactivity, however, is not caused by well known factors such as the steric hindrance or the pbond energy. Even with this prediction, only limited number of hyperstable olefins have been reported. and the chem-

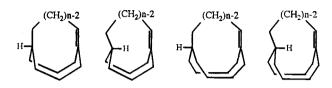


Table 1. MMX Calculated Energies (keal mol) and Derived Values for Bieyelio[n.3.3] Bridgehead Olefins and Corresponding Saturated Hydrocarbons. SE-strain energy, OS-olefin strain.

Chart 1.

Molecule	MMX Energy	ΔH_{ℓ}	$\Delta H_{_{I}}$	SE	os
Bicyclo[3.3.1]non-1(9)-ene (out)	70.10	49.76	-80.25	66.1	54.1
Bieyelo[3.3.1]nonane (out,out)	18.28	-30.49		12.0	
Bieyelo[3.3.2]dec-1(9)-ene (out)	52.92	26.17	-51.41	48.2	25.2
Bieyelo[3.3.2]decane (out,out)	29.94	-25,24		23.0	
Bicyclo[3.3.3]undee-1-ene (out)	43.06	9.89	-34.24	37.7	8.1
Bicyclo[3,3,3]undec-1-ene (in)	82.46	49.28	-48.61	77.1	22.4
Bicyclo[3,3,3]undecane (out,out)	37.24	-24.35		29.6	
Bicyclo[3,3,3]undecane (in,out)	62.28	62.28		54.7	
Bicyclo[4,3,3]dodec-1-ene (out)	4 1.74	2.15	-21.65	35.7	-4.6
Bicyclo[4.3.3]dodec-1-enc (in)	60.84	21.26	-33.16	54.8	7.0
Bicyclo[4,3,3]dodecane (out,out)	48.51	-19.50		40.3	
Bicyclo[4.3.3]dodecane (in.out)	56.10	-11.90		47.8	
Bicyclo[4,3,3]dodecane (in,in)	94.09	26.09		85.8	
Bicyclo[5,3,3]tridce-1-enc (out)	38.31	-7.69	-10.22	31.6	-16.0
Bicyclo[5.3.3]tridec-1-enc (in)	46.27	0.27	-22.20	39.6	-4.0
Bicyclo[5.3.3]tridecane (out,out)	56.52	-17.91		47.6	
Bicyclo[5.3.3]tridecane (in,out)	52.49	-21.93		43.6	
Bicyclo[5,3,3]tridecane (in,in)	78.65	4.23		69.7	
Bicyclo[6,3,3]tetradec-1-ene (out)	37.11	-15.31	-12.40	29.8	-13.7
Bicyclo[6.3.3]tetradec-1-ene (in)	36.91	-15.51	-16.76	29.6	-9.4
Bicyclo[6.3.3]tetradecane (out,out)	53.12	-27.71		43.5	
Bicyclo[6.3.3]tetradecane (in,out)	48.56	-32.27		39.0	
Bieyelo[6,3,3]tetradeeane (in,in)	63.68	-17.15		54.1	
Bicyclo[7,3,3]pentadee-1-enc (out)	36.08	-22.75	-14.00	28.1	-12.2
Bicyclo[7.3.3]pentadec-1-ene (in)	32.00	-26.83	-14.21	24.0	-12.0
Bicyclo[7.3.3]pentadecane (out,out)	50.50	-36.75		40.3	
Bicyclo[7.3.3]pentadecane (in,out)	46.21	-41.04		36.0	
Bicyclo[7.3.3]pentadecane (in,in)	51.35	-35.90		41.1	
Bicyclo[8,3,3]hexadec-1-ene (out)	33.27	-31.98	-15.12	24.6	-11.1
Bicyclo[8,3,3]hexadec-1-ene (in)	30.58	-34.66	-14.88	21.9	-11.3
Bicyclo[8.3.3]hexadecane (out,out)	46.56	-47.10		35.7	
Bicyclo[8.3.3]hexadecane (in,out)	44.12	-49.54		33.2	
Bicyclo[8.3.3]hexadecane (in,in)	45.61	-48.05		34.7	

Table 2. MMX Calculated Energies (kcal mol) and Derived Values for Bicyclio[n.4.4] Bridgehead Olefins and Corresponding Saturated Hydrocarbons, SE-strain energy, OS-olefin strain.

Molecule	MMX Energy	ΔH_i	$\Delta H_{\scriptscriptstyle b}$	SE	os	
Bicyclo[4.4.1]undec-1(11)-ene (out)	55.33	22.15	-56.56	50.0	30.4	
Bicyclo[4.4.1]undee-I(11)-ene (in)	73.56	40.38	-64.39	68.2	38.2	
Bicyclo 4.4.1 [undecane (out,out)	27.19	-34.41		19.6		
Bicyclo[4.4.1]undecane (in,out)	37.58	-24.01		30.0		
Bicyclo[4.4.1]undecane (in,in)	62.33	0.73		54.7		
Bicyclo[4.4.2]dodec-1(11)-ene (out)	48.87	9.28	-33.22	42.8	7.0	
Bicyclo[4.4.2]dodec-I(11)-ene (in)	67.97	28.38	-44.79	62.0	18.7	
Bicyclo[4.4.2]dodecane (out,out)	44.07	-23.94		35.8		
Bicyclo[4.4.2]dodecane (in,out)	51.59	-16.41		43.3		
Bieyelo[4.4.2]dodecane (in,in)	85.20	17.19		76.9		
Bieyelo[4.4.3]tridec-1(11)-ene (out)	45.61	-0,39	-15.73	38.9	-10.5	
Bicyclo[4.4.3]tridec-1(11)-ene (in)	52.73	6.72	-26.20	46.0	0	
Bicyclo[4.4.3]tridecane (out,out)	58.30	-16.12		49.4		
Bievelo[4.4.3]tridecane (in,out)	54.94	-19.48		46.0		
Bieyelo[4.4.3]tridecane (in.in)	83.05	8.63		74.1		
Bicyclo[4.4.4]tetradec-1-ene (out)	49.14	-3.27	-9.80	41.8	-17.4	
Bievelo[4.4.4]tetradec-1-ene (in)	43.25	-9.17	-15.17	35.9	-11.0	
Bieyelo[4.4.4]tetradecane (out,out)	68.79	-12.04		59.2		
Bicvelo 4.4.4 tetradecane (in,out)	56.49	-24.34		46.9		
Bicyclo [4.4.4] tetradecane (in,in)	72.45	-8.38		62.9		
Bicyclo[5,4,4]pentadec-1-ene (out)	48.80	-10.03	-12.31	40.8	-13.9	
Bicyclo[5.4.4]pentadec-1-ene (in)	39.85	-18.98	-13.30	31.9	-13.0	
Bicyclo 5.4.4 pentadecane (out,out)	64.90	-22.34		54.7		
Bieyelo[5.4.4]pentadecane (in,out)	55.13	-32.12		44.9		
Bicyclo[5,4,4]pentadecane (in,in)	64.12	-23.13		53.9		
Bicyclo[6.4.4]hexadec-1-ene (out)	44.27	-20.97	-12,33	35.6	-13.9	
Bicyclo[6.4.4]hexadec-1-ene (in)	38.55	-26.69	-11.30	29.9	-14.9	
Bicyclo[6.4.4]hexadecane (out,out)	60.36	-33.30		49.5		
Bicvclo[6.4.4]hexadecane (in,out)	55.67	-37.99		44.8		
Bicyclo[6.4.4]hexadecane (in,in)	54.17	-39.49		43.3		
Bicvclo[7,4,4]heptadec-1-ene (out)	42.01	-29.65	-14.51	32.7	-11.7	
Bieyelo[7.4.4]heptadee-1-ene (in)	35.22	-36.44	-10.59	25.9	-15.6	
Bievelo 7.4.4 [heptadecane (out,out)	55.92	-44.16		44.4		
Bieyelo[7.4.4]heptadeeane (in,out)	53.05	-47.03		41.5		
Bicyclo [7,4,4]heptadecane (in,in)	49.41	-50,67		37.8		
Bicyclo[8.4.4]octadec-1-enc (out)	39.80	-38.28	-17.42	29.8	-8.8	
Bicyclo[8.4.4]octadec-1-ene (in)	38.32	-39.75	-18.18	28.3	-8.0	
Bicyclo[8.4.4]octadecane (out,out)	50.79	-55.70		38.6	• • • •	
Bieyelo[8.4.4]octadecane (in,out)	48.56	-57.93		36.3		
Bicyclo[8,4,4]octadecane (in,in)	46.48	-60.01		34.3		

ical consequence of the hyperstability is hardly known. Computational results on the hyperstable olefins by molecular mechanics calculations have been published.^{6,10} The results, however, are not systematic and deals with limited number of bridgehead olefins.

One of the best way of computing structures and energies, and other useful properties of molecules, especially for organic molecules, is molecular mechanics calculations (also

known as force field calculations).ⁿ Molecular mechanics calculations have shown reliable output results comparing with X-ray crystallographic data or experimental thermodynamic data. Widely used methods of molecular mechanics are MM2ⁿ and MM3ⁿ by Allinger. Many currently used molecular modeling programs are based on the MM2 (or MM3) parameters. Although the conformational study with molecular mechanics is satisfactory, there is an

important problem if we find a real minimum energy conformation (the global minima problem). Trial and error method with applying known conformations could be a solution for smaller molecules that have limited number of significant conformations. However, we should meet with significant difficulty working with large ring systems because of very large number of possible conformations. The stochastic method (or Monte Carlo method) is one way of solving the global minima problem. This method has been applied successfully to examine the conformations of bicyclic ring systems.

Major purpose of this paper is finding a relationship between the stability of bridgehead olefins and the ring size. Medium to large rings that contain bridgehead double bond are the primary concern because small ring bridgehead olefins are unstable and well studied. The size of one ring is fixed to evelocetane (or evelodecane) in order to remove any ambiguity. The other ring containing bridgehead double bond is fused to 1.5 positions of evelocetane (or 1,6 positions of eyclodecane) and the size of this ring is varied progressively. Thus bridgehead olefins having bicyclo[n.3.3] and bicvclo[n.4.4] skeletons are selected for the molecular mechanics calculations (chart 1). 'In' and 'out' isomers¹⁶ are treated separately. 'In' isomer, which has a bridgehead proton placed inside the bicyclic system, is very important for larger bicyclic ring systems. For some cases, the 'in' isomer is more stable than the corresponding 'out' isomer provided the bicyclic ring system has enough space inside.10 Relative stability of 'in' and 'out' isomers will also be discussed in this paper. The MMX force field was used for the energy values. A confirmational searching program18 was also utilized for finding the global minima of larger bicyclic systems.

Methods

MMX steric energies, heats of formation (ΔH_i), and strain energies (SE) were obtained from the minimum energy conformations by PCMODEL (v. 5.0).¹⁹ MMX force field

parameters of hydrocarbons are the same as MM2. Thus, energy values can be directly compared with other literature values derived by MM2 or MM3 force field. Heats of hydrogenation (ΔH_a) were obtained by the difference in the heat of formation between an olefin and its saturated hydrocarbon of 'out' isomer. The olefin strain (OS) was calculated by subtracting the strain energy of the saturated hydrocarbon of 'out' isomer from that of an olefin according to the literature.

The conformational search for finding global minima and some important conformations were performed by GMMX program (v 1.0). Statistical search on both bonds and coordinates routine was used for the search. The output conformations were transferred to PCMODEL and final energies were calculated. Interconversion of 'in' isomers to/ from 'out' isomers was observed in some large ring systems during the confirmational search. For those systems, the minimum energy conformations were searched by fixing the geometry of bridgehead carbons.

The shape and cartesian coordinates of the resulting conformations are not displayed completely in this paper because they are too voluminous.

Results and Discussion

Results of molecular mechanics calculations on the bicyclo[n.3.3] bridgehead olefins and bicyclo[n.4.4] bridgehead olefins and the corresponding saturated hydrocarbons (n=1 to 8) are summarize in Table 1 and 2. The MMX energy (also called the steric energy) is the difference in energy between the real molecule and the hypothetical molecule where all the structural values are exactly at their ideal values. The steric energy is the sum of several potential energy terms such as bond stretching, angle bending (together with stretching-bending cross term), nonbonded interaction, and torsional energy terms. Some results could be compared with published values. The energy values were in good agreement with each other except for *in-* and *out-* bicyclo[4.4.3]tridec-1(11)-ene. It was found that the struc-

Table 3. Proposed Hyperstable Bridgehead Olefins with OS values less than -10 keal mol by Molecular Mechanics Calculations and the Number of Minima within 3 keal-mol by the Conformational Search.

Molecule	Olefin strain	No. of minima within 3 keal mol	No. of probe structures minimized		
nut- bieyelo[4.4.4]tetradee-1-ene	-17.4	7	4000		
out- bicyclo[5,3,3]tridec-1-ene	-16.0	4	8000		
n- bicyclo[7.4.4]heptadec-1-ene	-15.6	11	11000		
n- bicyclo[6.4.4]hexadec-1-ene	-14.9	18	4000		
out- bicyclo[5.4.4]pentadec-1-ene	-13.9	21	4000		
out- bicyclo[6.4.4]hexadec-1-ene	-13.9	6	4000		
out- bicyclo[6,3,3]tetradec-1-ene	-13.7	4	4000		
n-bieyelo[5.4.4]pentadee-1-ene	-13.0	9	8000		
out- bieyelo[7.3.3]pentadee-1-ene	-12.2	8	20000		
n-bicyclo[7,3,3]pentadec-1-ene	-12.0	10	20000		
out- bicyclo[7.4.4]heptadee-1-ene	-11.7	12	20000		
n-bieyelo[8.3.3]hexadee-1-ene	-11.3	16	20000		
out- bicyclo[8.3.3]hexadec-1-ene	-11.1	15	20000		
n-bicyclo[4.4.4]tetradec-1-ene	-11.0	4	4000		
out- bicyclo[4.4.3]tridec-1(11)-ene	-10.5	1	1000		

tures appeared in that paper¹⁰ were those of local energy minima by comparing with the GMMX output structure file.

The conformational search is primarily focused on finding global minima. The default stop setting of GMMX program is satisfactory for that purpose. The number of probe structures manipulated for the default stop setting ranged several hundreds to several thousands depending on the size or the conformational flexibility of each molecule. Reproducible global minima structures were found when checked with extended number (2 to 10 times) of probe structures. More number of probe structures than that of the default stop were necessary for finding higher energy local minima. Table 3 shows the result of conformational search, where the number of minima within 3 keal/mol and the number of probe structures considered are displayed. The number of probe structures in Table 3 are based on the extended runs. The conformations of global minima usually are not easily identifiable because of the lack of symmetry and uniformity. The evelopetane ring in many bievelo[n,3,3] systems has a boat-chair conformation, which is the most stable form of evelooctane, like the structure in Figure 1b. The evclodecane ring in bievelo[n.4.4] systems does not have uniform conformations. Some examples of the global minima searched are displayed in Figure 1.

In the saturated bievelic hydrocarbons three different topological isomers could exist, which are 'out.out', 'in,out', and 'in,in' isomers. Only one type of these isomers, 'out,out' isomer, is found among small bievelic systems. This is quite natural because there is not enough cavity inside for the bridgehead hydrogens to exist in small bievelic systems. As the ring sizes become larger, however, the bridgehead carbons move apart and the 'in' isomer may exist. Interestingly the 'in' isomers are sometimes more stable than

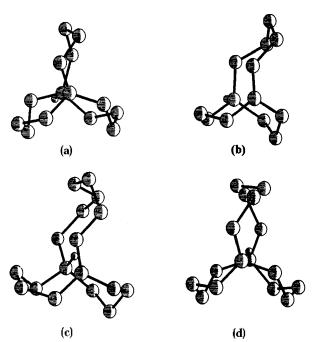


Figure 1. Examples of global minima found by GMMX. (a) *out*-bieyelo[4.4.4]tetradee-1-ene. (b) *out*- bieyelo[5.3.3]tridee-1-ene. (c) *in*- bieyelo[6.4.4]hexadee-1-ene. Hydrogens except at the bridgehead position are omitted for elarity.

the 'out' isomers in some bievelic systems containing medium and large rings. 19,16 A major reason for this is that the distance between rings are farther apart in the 'in' isomers and the transannular strain, which is very important in medium and large rings, could be reduced. The result of the strain energy (SE) in Table 1 and 2 shows this clearly. For bievelo[n.3.3]alkanes, 'out.out' isomers are the most stable among the smaller systems (n=1 to 4). On the contrary, in, out- bicylo[5.3.3]tridecane (SE=43.6 kcal/mol) is 4.0 kcal/ mol more stable than the corresponding 'out,out' isomer (SE=47.6 kcal/mol). Similar results are found for bicylo[6.3. 3 tetradecane and bievelo [7,3,3 pentadecane systems. Bicyclo[n.4.4]alkanes show more discernible trend. 'Out,out' isomers are the most stable for bievelo[4.4.1]undecane and bieyelo[4.4.2]dodecane. 'In,out' isomers are the most stable for bievelo[4,4,3]tridecane, bievelo[4,4,4]tetradecane, and bicyclo[5,4,4]pentadecane. 'In,in' isomers are the most stable for bieyelo[6.4.4]hexadecane, bieyelo[7.4.4]heptadecane, and bicyclo[8,4,4]octadecane. Progressive changes of the most stable isomers from 'out.out' to 'in,out' and again to 'in,in' are clearly seen as the ring sizes become

It is worth mention that the interconversion of an 'in' isomer to/from the 'out' isomer could be observed for some large ring systems, not by the inversion of bridgehead carbon but by the dynamic process as shown in Figure 2. Although the existence of such process in real molecules is open to the further research, that would be possible at least for some systems. Such interconversion, known as homeomorphic isomerism," was reported for a sufficiently large bicyclic ring system like bicyclo[6.5.1]tetradecane.

The relative stability between 'in' and 'out' isomers of bridgehead olefins could be found by comparing with their strain energies (Figure 3 and 4). As expected, 'out' isomers are more stable for smaller bridgehead olefins. Differences in the strain energy between 'in' and 'out' isomers become progressively smaller as ring sizes become larger and eventually 'in' isomers are more stable. Among bicyclo[n.3.3] bridgehead olefins, 'in' isomers are more stable for bicyclo [6.3.3]tetradee-1-ene and larger systems (Figure 3). Among bicyclo[n.4.4] bridgehead olefins, 'in' isomers are more stable for bicyclo[4.4.4]tetradee-1-ene and larger systems

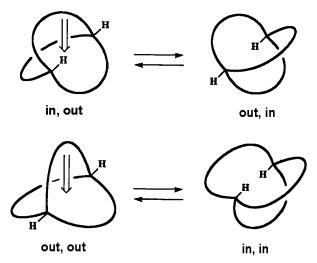


Figure 2. Possible mode of homeomorphic isomerism.

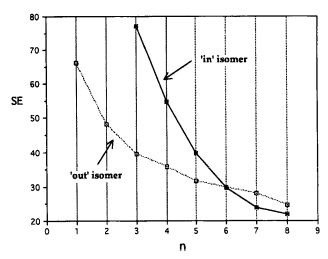


Figure 3. Strain energy (SE, in keal mol) vs. chain size (n) for 'in' and 'out' bicyclo[n.3.3] bridgehead olefins.

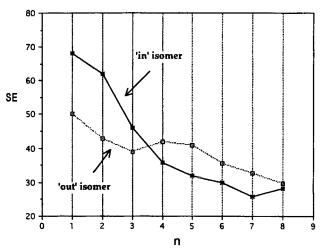


Figure 4. Strain energy (SE, in keal mol) we chain size (n) for 'in' and 'out' bicyclo[n.4.4] bridgehead olefins.

(Figure 4).

In order to evaluate the strain involved in the olefins, a new concept other than the strain energy is necessary. Because the strain energy itself is a composite of the strain associated with the double bond and the residual strain associated with the carbon skeleton, we cannot compare the stability of bridgehead double bonds with the strain energy." The 'olefin strain' which is defined as the difference between the strain energy of an olefin and that of its parent hydrocarbon, has been used as an index of olefin stability. 6.10.22 It is generally true that the olefin strain (OS) values of less than 17 keal/mol are the approximate isolable limit for smaller bridgehead olefins. Bridgehead olefins containing small rings have high OS values and unstable. As ring sizes become larger, OS values decrease and become negative at certain points. Thus the hyperstable olefin emerges.600

It is now possible to visualize the relationship between the stability and the ring size of bridgehead olefins by the OS values (Figure 5 and 6). Very high strain involved in a small bridgehead olefin decreases rapidly with increasing

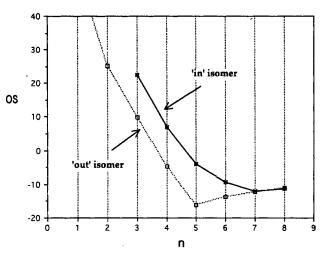


Figure 5. Olefin strain (OS, in kcal/mol) *vs.* chain size (n) for 'in' and 'out' bicyclo[n.3.3] bridgehead olefins.

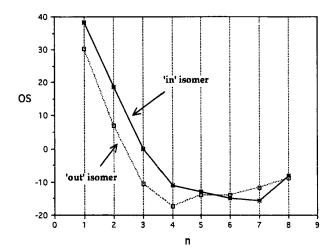


Figure 6. Oletin strain (OS, in keal mol) vs. chain size (n) for 'in' and 'out' bicyclo[n.4.4] bridgehead oletins.

the ring size at first. After passing the apparent minimum of the olefin strain, the energy increases slowly. It is expected that the OS value becomes close to zero as the chain size goes to very large. The 'in' isomer needs larger ring size for the minimum than the corresponding 'out' isomer. The reason would be that the inside bridgehead hydrogen needs more space between the two bridgehead carbons. The minimum energy bridgehead olefins at each series are as follows (numbers in parentheses are olefin strain values in kcal/mol): *out*- bicyclo[5.3.3]tridec-1-ene (-16.0), *in*- bicyclo [7.3.3]pentadec-1-ene (-12.0), *out*- bicyclo[4.4.4]tetradec-1-ene (-16.4), and *in*- bicyclo[7.4.4]heptadec-1-ene (-15.6).

It was proposed that the stability of a bridgehead olefin is closely related to the ring size of the *trans*- cycloalkene moiety. Although that proposal is qualitatively significant and applicable mainly to small bridgehead olefins, it provides a simple way of comparing the stability with different bridgehead olefins. Minimum energy bridgehead olefins with 'out' topology *(out-* bicyclo[5.3.3]tridec-1-ene and *out-*bicyclo[4.4.4]tetradec-1-ene) both contain cyclodecene rings. Those with 'in' topology contain cyclodecene ring *(in-bicyclo[7.3.3]pentadec-1-ene)* and cyclotridecene ring *(in-bicyclo[7.3.3]pentadec-1-ene)* and cyclotridecene ring *(in-bicyclo[7.3.3]pentadec-1-ene)*

Table 4. Molecular Mechanics Energy Components of Olefins and the Corresponding Saturated Hydrocarbons.

Molecule	Oletin strain	energy	Total	MMX Energy components					
			MMX energy	Stretching	Bending	Stretch- bend	Torsion	van der Waals	Dipole- dipole
out- bicyclo[4.4.4]tetradec-1-ene	-17.4	41.8	49.14	1.86	16.59	0.95	15.03	14.24	0.47
out.out- bieyelo[4.4.4]tetradeeane		59.2	68.79	3,60	24.42	1.73	17.29	20.76	0
ΔΕ		-1.74	-19.65	-1.74	-8.82	-0.78	-2.26	-6.52	0.47
out- bievelo[5.3.3]tridee-1-ene	-16.0	31.6	38.31	1.64	11.80	0.82	10.75	12.84	0.47
out,out-bicyclo[5,3,3]tridecane		47.6	56.52	2.27	20.78	1.26	14.68	17.52	0
ΔΕ		-16.0	-18.20	-0.63	-8.98	-0.44	-3.93	-4.68	0.47
evelohexene	-0.2	2.4	4.57	0.21	0.36	0.05	0.16	3.30	0.48
evelohexane		2.6	6.56	0.33	0.36	0.09	2.16	3.62	0
ΔΕ		-0.2	-1.99	-0.12	0	-0.04	-2.00	-0.32	0.48
evelooctene	-3.7	10.4	13.88	0.48	2.83	0.25	4.51	5.34	0.47
evelooctane		14.1	19.42	0.57	5.44	0.37	6.45	6.58	0
ΔE		-3.7	-5.54	-0.09	-2.61	-0.12	-1.94	-1.24	0.47

bicyclo [7.4.4]heptadec-1-ene).

The range of ring size for hyperstable bridgehead olefins could be easily identified by Figure 5 and 6. *out*- Bicyclo[4. 3.3]dodec-1-ene, *in*- bicyclo[5.3.3]tridec-1-ene, *out*- bicyclo[4. 4.3]tridec-1(11)-ene, *in*- bicyclo[4.4.4]tetradec-1-ene, and larger bridgehead olefins at each series have negative olefin strain values. Therefore, 'out' bridgehead olefins containing cyclononene or larger rings would be hyperstable because *out*- bicyclo[4.3.3]dodec-1-ene and *out*- bicyclo[4.4.3]tridec-1(11)-ene both have cyclononene rings. Similarly, 'in' bridgehead olefins containing cyclodecene or larger rings would be hyperstable because *in*- bicyclo[5.3.3]tridec-1-ene and *in*- bicyclo[4.4.4]tetradec-1-ene both have cyclodecene rings.

The cause of hyperstability for the above mentioned bridgehead olefins could be explained by comparing with the energy components of them and related cyclic hydrocarbons in Table 4. Selected for the comparison are the two most hyperstable bridgehead olefins together with eyclooctene and practically stainless cyclohexene. Bending, van der Waals, and torsional components are the major contributor of molecular mechanics energy for *out*- bicyclo [4.4.4] tetradee-1-ene and out- bievelo[5.3.3]tridee-1-ene. The difference of energy (ΔE) between an olefin and the corresponding parent hydrocarbons show the source of hyperstability. The biggest energy change is in the bending component (\Delta E values for both bievelic systems are about - 9 kcal/mol). The van der Waals component (ΔE values of -6.5 and -4.7 kcal/mol respectively) and the torsional component (ΔE values of -2.3 and -3.9 kcal/mol respectively) also share important contributions. Major reason for the relief of energy from the parent bicyclic alkane to the bridgehead olefin is the change of hybridization at the bridgehead position. Flattening of the bridgehead position by introducing a bridgehead double bond causes significant changes in structure and energy. First, the large-angle strain involved in the medium rings of a bieyelic skeleton could be relieved. This effect is also found in monocyclic medium rings; the minimum energy conformation of cyclooctane has

an average C-C-C angle of 116.1° and that of evelocetene has an average sp³ C-C-C angle of 114.2°. In the same way as monocyclic medium rings, a bridgehead olefin containing medium rings experience relief of large-angle strain. Moreover, a bridgehead double bond could affect all 3 rings in the bridgehead olefin simultaneously, thus the effect is almost tripled. Second, the flat sp² surface of a double bond is less sterically congested than sp³ centers in medium rings. The transannular strain between hydrogens at the facing earbons is a major strain in medium rings. An sp² carbon has one less hydrogen than an sp³ carbon and the hydrogen at sp² carbon places away from the ring junction to become difficult to make transangular interactions. Although the torsional energy values of out- bicyclo[4.4.4]tetradec-1-ene and out-bicvclo[5.3.3]tridec-1-ene are rather high, the torsional component would be a minor contributor for the hyperstability because the differences of torsional energy (ΔE) do not vary markedly whether an olefin is hyperstable or

Among the bridgehead olefins searched, hyperstable olefins in significance having OS values less than - 10 keal/ mol are listed in Table 3. Most of bridgehead olefins in Table 3 have not been synthesized vet. Those systems would be good synthetic targets to investigate the chemistry of hyperstable bridgehead olefins. Only two of them, inbicyclo[5.4.4]pentadec-1-ene² and *in*- bicyclo[4.4.4]tetradec-1ene', have been synthesized. Although the chemistry of hyperstable bridgehead olefins have not known very well so far. the results from those compounds synthesized show several interesting features. The unusually sluggish reactivity of inbicyclo[4.4.4]tetradec-1-ene in the catalytic hydrogenation would be due to the hyperstable nature of the compound (OS=-11.0 kcal/mol). In addition, there was no evident reaction when out- bicyclo[4.4.4]tetradec-1-ene was treated with dry HCl in variety of solvents, only recovered starting material was obtained.8 The addition of HCl was observed with in-bicyclo[6.3.3]tetradec-1-ene, which is less hyperstable (OS=-9.4 kcal/mol) than *in*-bicyclo[4.4.4]tetradec-1ene. But the resulting bridgehead chloride spontaneously returned to the starting bridgehead olefin with a loss of HCL Interestingly, all three bridgehead olefins synthesized produced stable carbocations that contain three-center two-electron C-H-C bonds. **

Hyperstability would be quite a common feature for large bridgehead olefins. Taxol which has bicyclo[5.3.1]undec-1(10)-ene system was proposed to be slightly hyperstable by MM2 calculations. Bissecododecahedraene was also reported to be hyperstable. Even cycloalkenes of medium to large rings are hyperstable although the extent of hyperstability is not significant (OS values of cycloheptene to cyclotetradecene are usually higher than – 5 kcal/mol with the minimum value of –7.5kcal/mol in cyclodecene). 10.26

Concluding Remark

Although small bridgehead olefins have been studied extensively, the nature and the chemistry of large bridgehead olefins are still hardly known. The hyperstability would be quite a common characteristic for large bridgehead olefins as expected in this paper. Many bridgehead olefins having different ring sizes from those appeared in this paper are expected to show similar stability pattern as shown in Figure 5 and 6. The chemical nature of the hyperstability needs further explorations. Those bridgehead olefins shown in Table 3 would be good targets for synthetic chemists and mechanistic chemists.

Acknowledgment. This paper was supported by Non Directed Research Fund. Korea Research Foundation.

References

- Bredt, J.; Thouet, H.; Schnitz, J. Liebigs. Ann. Chem. 1924, 437, 1.
- 2. Warner, P. M. Chem. Rev. 1989, 89, 1067.
- Szeimies, G. In Reactive Intermediates: Abramovitch, R. A., Ed.: Plenum: New York, 1983; Vol. 3, p 299.
- 4. Shea, K. J. Tetrahedron 1980, 36, 1683.
- (a) Shea, K. J.; Kim, J.-S. J. Am. Chem. Soc. 1992, 114, 4847.
 (b) Shea, K. J.; Kim, J.-S. J. Am. Chem. Soc. 1992, 114, 3044.
- Maier, W. F.; Schleyer, P. V. R, J. Am. Chem. Soc. 1981, 103, 1891.

- McMurry, J. E.; Leetka, T. J. Am. Chem. Soc. 1993, 115, 10167.
- McMurry, J. E.; Lectka, T.; Hodge, C. N. J. Am. Chem. Soc. 1989, 111, 8867.
- Saunders, M.; Krause, N. J. Am. Chem. Soc. 1990, 112, 1791.
- McEwen A. B.; Schleyer, P. v. R. J. Am. Chem. Soc. 1986, 108, 3951.
- 11. Lipkowitz, K. B.; Peterson, M. A. Chem. Rev. 1993, 93, 2463.; see also reference 1 and 2 of this paper.
- 12. Allinger, N. L. J. Am. Chem. Soc. 1977, 99, 8127.
- (a) Allinger, N. L.; Yuh, Y. H.; Lii, J.-H. J. Am. Chem. Soc. 1989, 111, 8551. (b) Allinger, N. L.; Rahman, M.; Lii, J.-H. J. Am. Chem. Soc. 1990, 112, 8293.
- Leach, A. R. In Reviews in Computational Chemistry: Lipkowitz, K. B.; Boyd, O. B., Ed.; VCII; New York, 1991; Vol. 2, Chapter 1.
- 15. Saunders, M. J. Comput. Chem. 1989, 10, 203.
- (a) Alder, W. A. Ace. Chem. Res. 1983, 16, 321. (b)
 Alder, W. A. Tetrahedron 1990, 46, 683.
- Gajewski, J. J.; Gilbert, K. E. In Advances in Molecular Modeling; Liotta, D., Ed.; JAI press: Greenwich, UK, 1990; Vol. 2, p 65.
- Saunders, M.; Houk, K. N.; Wu, Y.-D.; Still, W. C.; Lipton, M.; Chang, G.; Guida, W. J. Am. Chem. Soc. 1990, 112, 1419.
- Serena Software, Box 3076, Bloomington, IN 47402-3076, U. S. A.
- Burkert, U.; Allinger, N. L. Molecular Mechanics, ACS Monograph series 177. American Chemical Society: Washington, DC, 1982.
- Lesko, P. M.; Turner, R. B. J. Am. Chem. Soc. 1968, 90, 1419.
- Warner, P. M.; Peacock, S. J. Comput. Chem. 1982, 3, 417
- Wiseman, J. R.; Pletcher, W. A. J. Am. Chem. Soc. 1970, 92, 956.
- Swindell, C. S.; Issaes, T. F.; Kanes, K. J. *Tetrahedron Lett.* 1985, 26, 289.
- Spurr, P. R.; Murty, B.; Fessner, W.-D.; Fritz, H.; Prinzbach, H. Angew. Chem. Int. Ed. Engl. 1987, 26, 455.
- 26. Kim, J.-S., unpublished result.